
# Rochester Joint Schools Construction Board Phase II Strategic Plan











# ROCHESTER JOINT SCHOOLS CONSTRUCTION BOARD PHASE II STRATEGIC PLAN

## **Table of Contents**

Every Child is a work of art.. Create a masterpiece!



Noor Mohamed, Children's School of Rochester- 2002

## **VOLUME 1: STRATEGIC PLAN SUMMARY**

**ACKNOWLEDGEMENTS** 

SECTION 1: EXECUTIVE SUMMARY

- Overview
- · Master Schedule
- Financial Strategy
- Community and Éngagement Summary

**SECTION 2: ENROLLMENT BENCHMARKS** 

- Ten Year Projections
- Elementary Choice Zones
- Planned Operating Capacity & Projected Enrollment

**SECTION 3: SCHOOL FACILITY INVENTORY** 

SECTION 4: CORE MODEL PROGRAM - PK / 6

**SECTION 5: PHASE 2 RECOMMENDATIONS** 

- Building Area, Project Cost & MCA Summary
- Test Fit Concepts

SECTION 6: PROBABLE COSTS & MAXIMUM COST ALLOWANCES

**VOLUME 2: FINANCIAL PLAN** 

**SECTION 1: INTRODUCTION** 

**SECTION 2: FINANCIAL PLAN OVERVIEW** 

**SECTION 3: PHASE I FINANCING PLAN** 

SECTION 4: TERMS AND CONDITIONS OF FINANCING

(FINANCIAL AND LEGAL STRUCTURE)

**SECTION 5: ESTIMATED FINANCING COSTS** 

**SECTION 6: BUILDING AID PROJECTIONS:** 

ASSUMPTIONS AND METHODOLOGY

SECTION 7: LOCAL SHARE SOURCES AND

STRATEGIES

#### **APPENDICES:**

- A. INFORMATION ON PROPOSED FEES BY COMIDA AND DASNY (PENDING)
- B. PRO-FORMA BOND CASH FLOWS
- C. BUILDING AID PROJECTIONS
- D. SCHOOL DISTRICT LETTER ACKNOWLEDGING THE LOCAL SHARE CONTRIBUTION (PENDING)
- E. CITY ACKNOWLEDGMENT LETTER (PENDING)
- F. OUTSTANDING DEBT AND STATE BUILDING AID PROFILE

**VOLUME 3: DIVERSITY PLAN** 

(PRELIMINARY DRAFT IN REVIEW)

## **VOLUME 4: SUPPLEMENTARY APPENDIX**

SECTION 1: EXISTING RECORD DRAWINGS

SECTION 2: BUILDING CONDITION SURVEY

PRIORITIES

SECTION 3: PHASE 2 PROJECT CONSTRUCTION

BUDGETS AND MCA DATA

SECTION 4: ENROLLMENT TRENDS

SECTION 5: SPECIAL EDUCATION ENROLLMENT

ANALYSIS

SECTION 6: OPERATING CAPACITY ANALYSIS

SECTION 7: TEST FIT PLANS —

PHASE 3 AND BEYOND

## **ACKNOWLEDGEMENTS**

SAVIN Engineers, P.C., Gilbane Building Co. and SWBR Architects extend their appreciation to the Rochester Joint Schools Construction Board, The Rochester City School District, and the City of Rochester for commissioning this project and for their cooperation to make this update possible.

## **ROCHESTER JOINT SCHOOLS CONSTRUCTION BOARD**

Thomas S. Richards, Chair Bob Brown, Vice Chair Charles Benincasa, Treasurer Michael Schmidt Allen Williams Wayne Williams

Brian Sanvidge, Independent Compliance Off cer Thomas Renauto, Executive Director

### **ROCHESTER BOARD OF EDUCATION**

Van Henri White. President Cynthia Elliott, Vice President Mary Adams José Cruz Malik Evans Elizabeth Hallmark Willa Powell

Savion Rambert, Student Representative

### **ROCHESTER CITY SCHOOL DISTRICT**

Linda L. Cimusz, Interim Superintendent Lauren Poehlman, Chief Financial Off cer Adele Bovard, Deputy Superintendent of Administration Michael Schmidt, Chief Operating Off cer Thomas Keysa, Director of Facilities John Mahaney, District Supervising Accountant William Pihl, Special Projects Accountant

## MAYOR, CITY OF ROCHESTER

Hon. Lovely A. Warren

### **ROCHESTER CITY COUNCIL**

Loretta C. Scott, President Dana K. Miller, Vice President Carolee A. Conklin Matt Haag Adam McFadden Jacklyn Ortiz Carla M. Palumbo Michael A. Patterson

# **PROGRAM MANAGER**

**SAVIN / Gilbane** 

Pepin Accilien, Program Director Roland A. Coleman II, Deputy Program Director Thomas Rogér, Senior Executive Robert DiPaola, Program Manager John Springer, Program Manager Wayne Hermanson, Program Manager
Terrence LeConte, Program Manager
Travis L. Miller, Opportunity Development Manager Kimberly Mitchell, M/WBE Training Coordinator Alexandra Fleischer, Para Legal Administrative Assistant

# **MASTER PLANNING ARCHITECT**

**SWBR Architecture, Engineering & Landscape Architecture** 

Steve Rebholz, Principal Ed Watts, Jr., Principal, Watts Architecture & Engineering, P.C. Bruce Knapp, Principal, M/E Engineering, P.C. Geoff Mead, Principal, IBC Engineering, P.C.

## **GENERAL COUNSEL TO THE RJSCB**

**Harter Secrest & Emery** Peter Abdella, Esq.

# INDEPENEDENT COMPLIANCE OFFICER

**Baker Tilly** Brian Sanvidge

## FINANCIAL ADVISOR Capital Market Advisors, Inc.

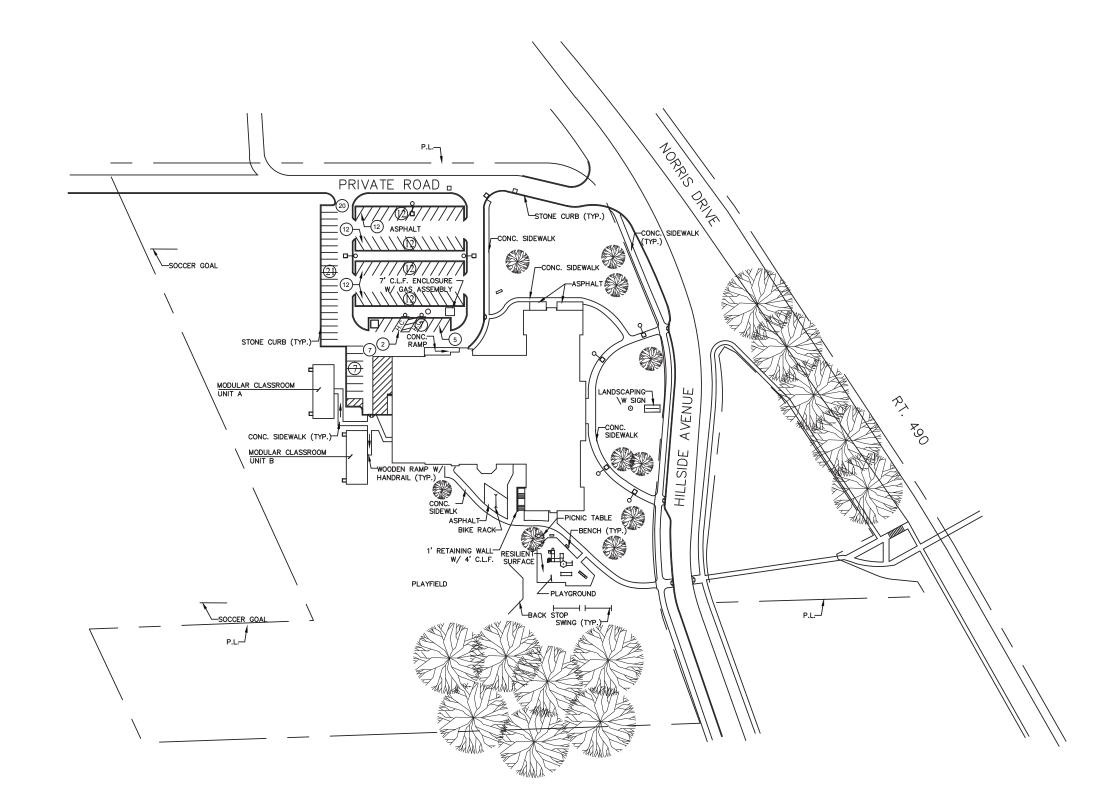
Rick Ganci Roy McMaster Ryan Neumeister

# **BOND UNDERWRITER**

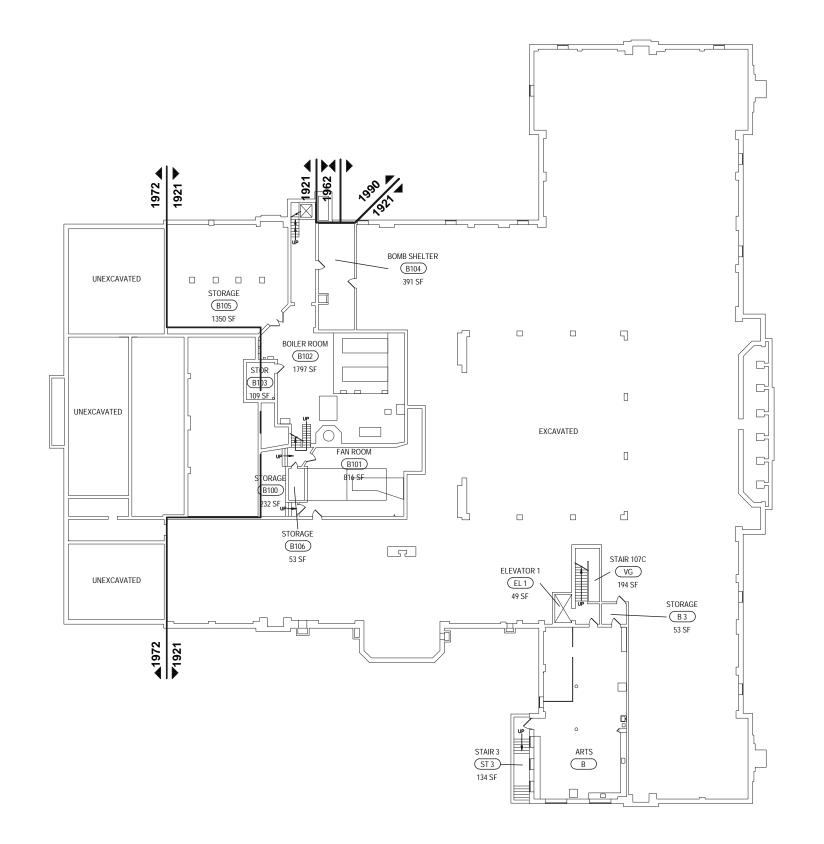
CitiGroup Jay Bartlett

## STATE ENVIRONMENTAL QUALITY REVIEW ACT CONSULTANT

**Clark Patterson Lee** Norman E. Gardner Justin W. Steinbach

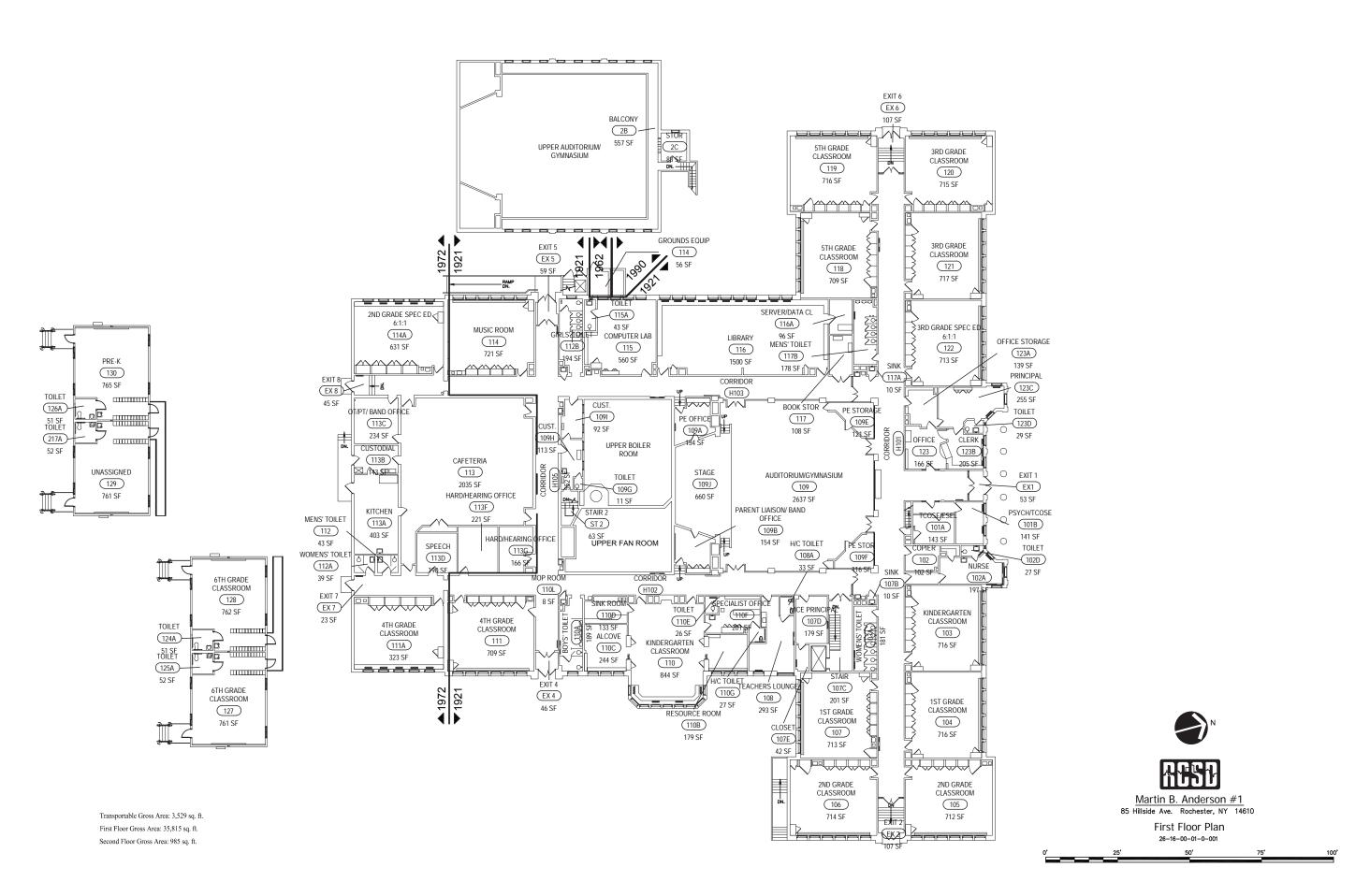


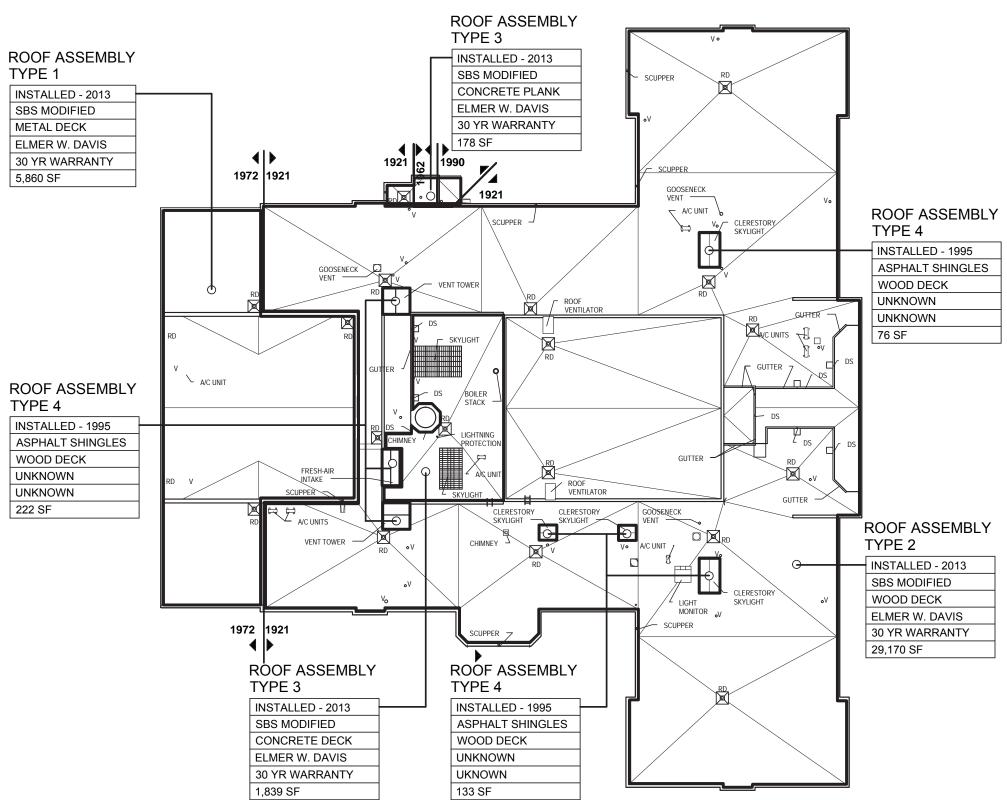






Basement Plan 26-16-00-01-0-001





## KEY:

YEAR OF INSTALLATION
ROOF TYPE
DECK TYPE
INSTALLER
WARRANTY PERIOD
AREA (SF)

## **GENERAL NOTES:**

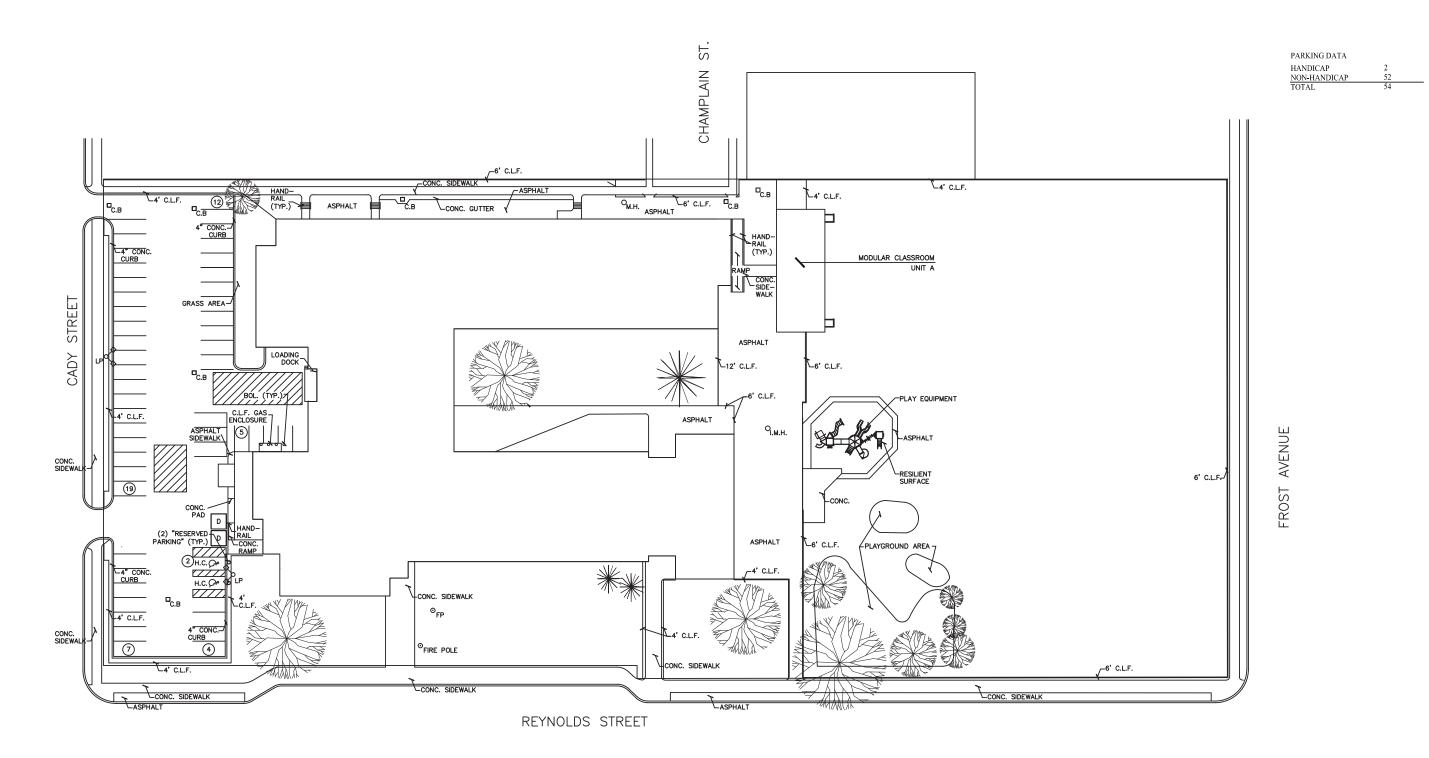
- 1. ROOF ASSEMBLY TYPES ARE UNIQUE TO EACH BUILDING
- ROOF ASSEMBLY TYPES ARE ORGANIZED BASED ON ROOFING MEMBRANES AND DECK MATERIALS



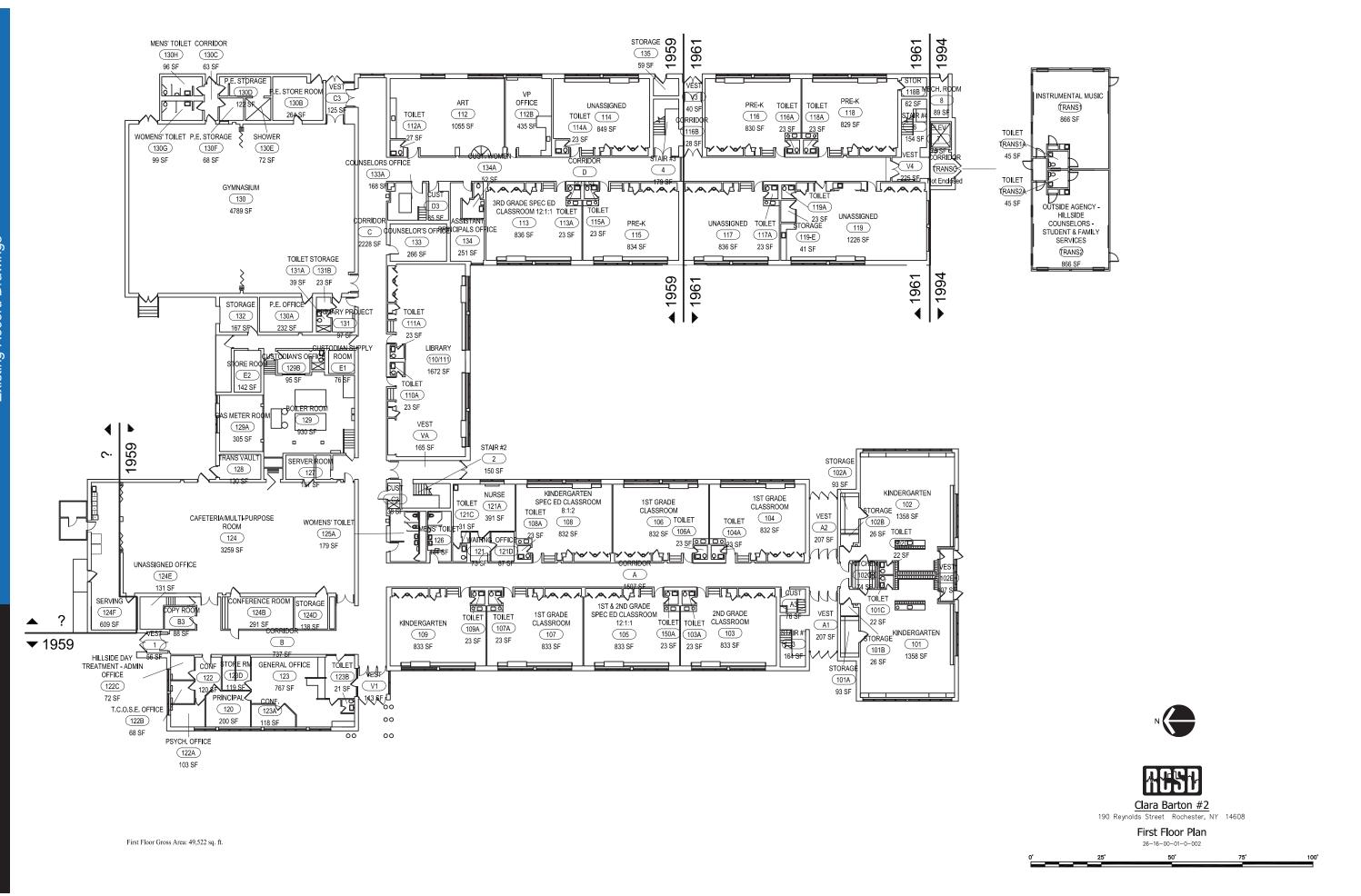


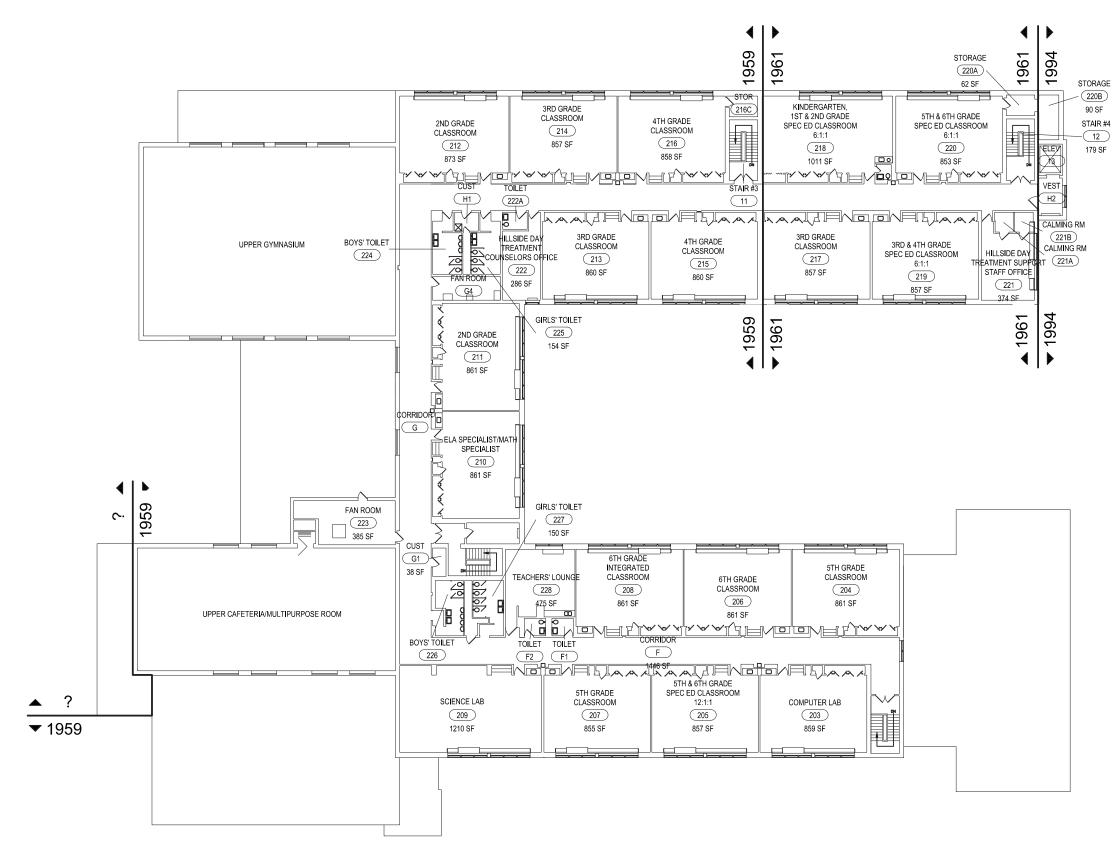
Roof Plan 26-16-00-01-0-001

0' 25' 50' 75' 100'



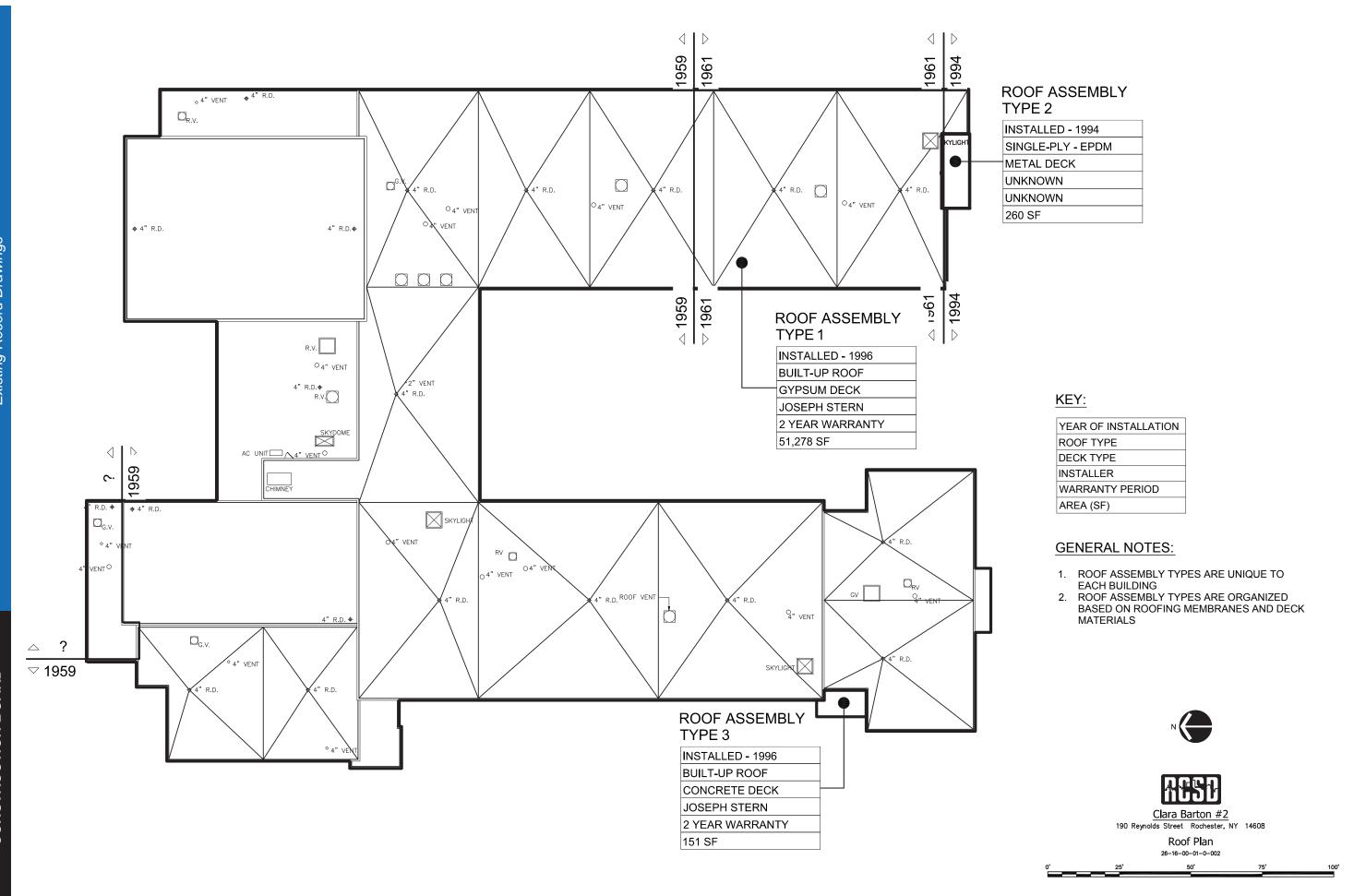


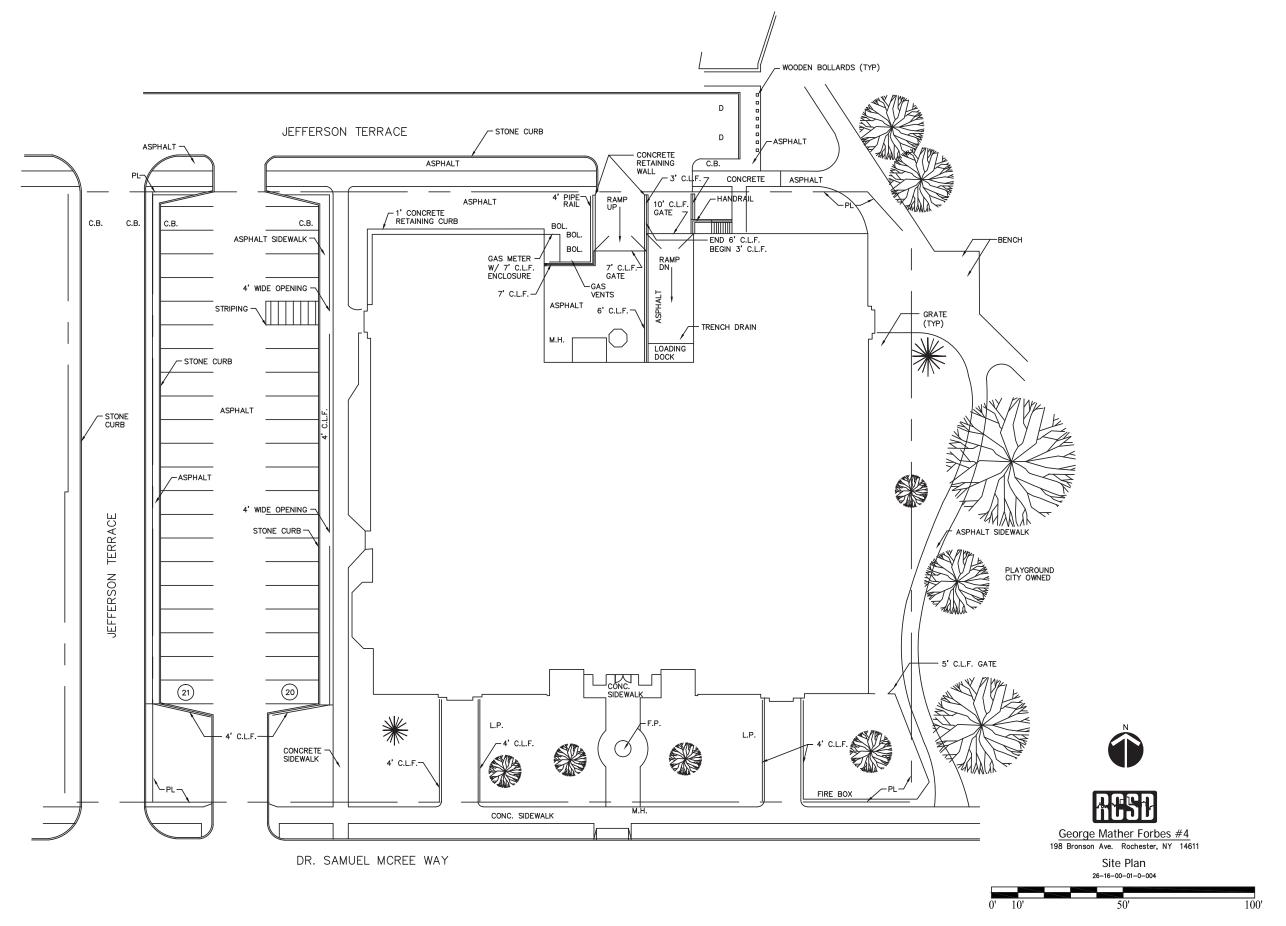


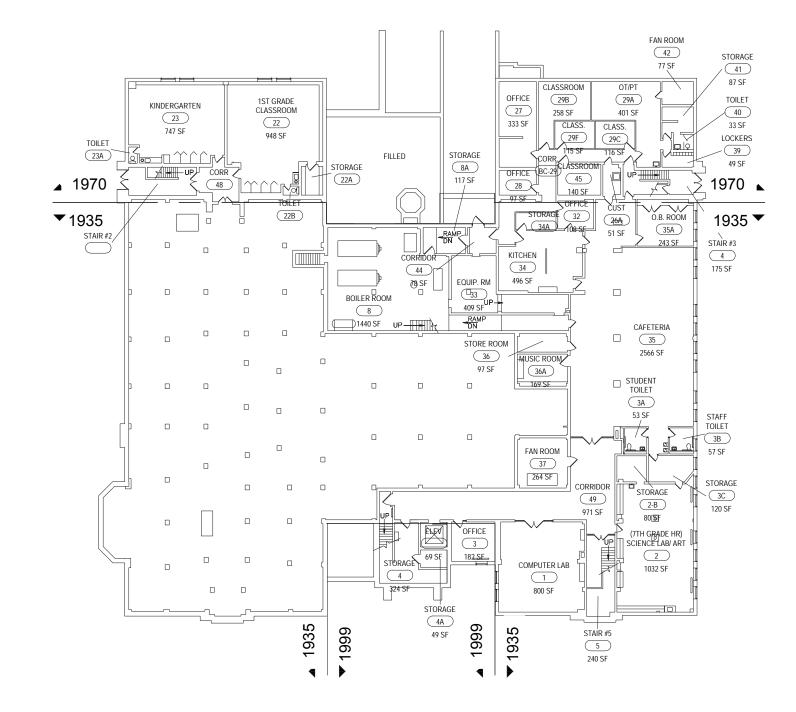




26-16-00-01-0-002 25' 50' 75' 100'







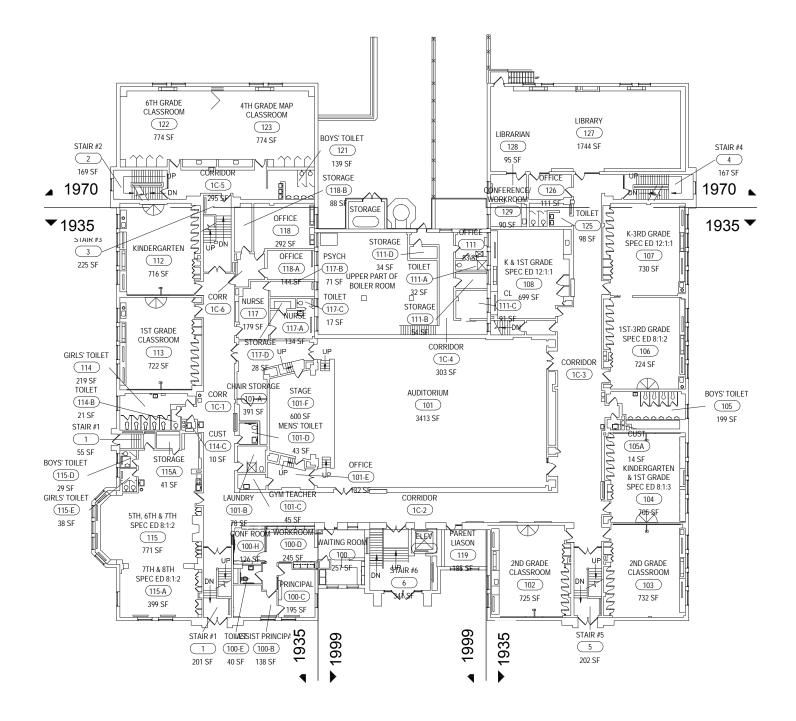


George Mather Forbes #4

198 Bronson Ave. Rochester, NY 14611 **Basement Plan**26-16-00-01-0-004

0' 25' 50' 75' 1

Basement Floor Gross Area: 16,923 sq. ft.





RESD

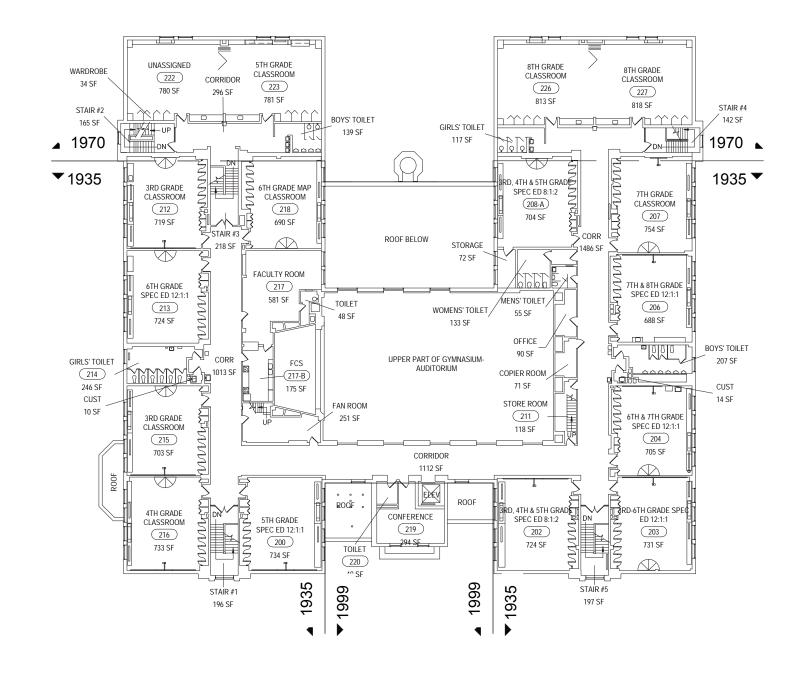
George Mather Forbes #4

198 Bronson Ave. Rochester, NY 14611

First Floor Plan

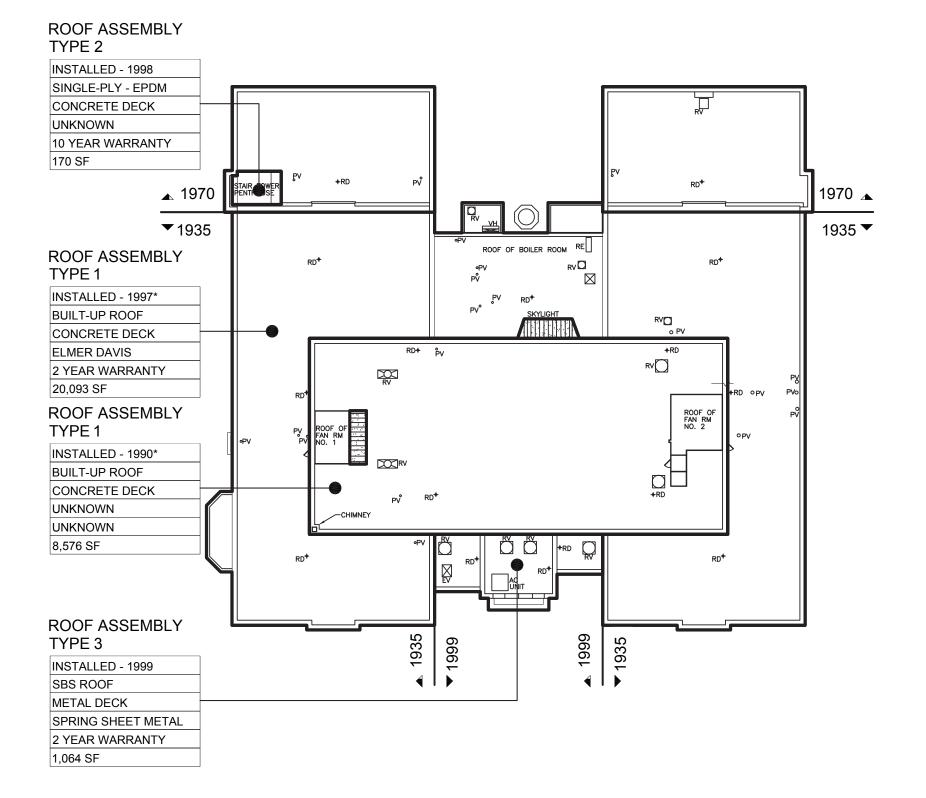
0' 25' 50' 75' 10

First Floor Gross Area: 28,500 sq. ft.



Second Floor Gross Area: 23,371 sq. ft.





# KEY:

YEAR OF INSTALLATION\*
ROOF TYPE
DECK TYPE
INSTALLER
WARRANTY PERIOD
AREA (SF)\*\*

\*YEAR OF INSTALLATION FOR ROOF ASSEMBLY TYPE VARIES DEPENDING ON ITS LOCATION \*\*COMBINED WHERE ROOF TYPE APPLIES TO MULTIPLE

# LEGEND:

**ROOF AREAS** 



INDICATES STEEP-SLOPE ROOF AREAS

## **GENERAL NOTES:**

- ROOF ASSEMBLY TYPES ARE UNIQUE TO EACH BUILDING
- ROOF ASSEMBLY TYPES ARE ORGANIZED
   BASED ON ROOFING MEMBRANES AND DECK
   MATERIALS



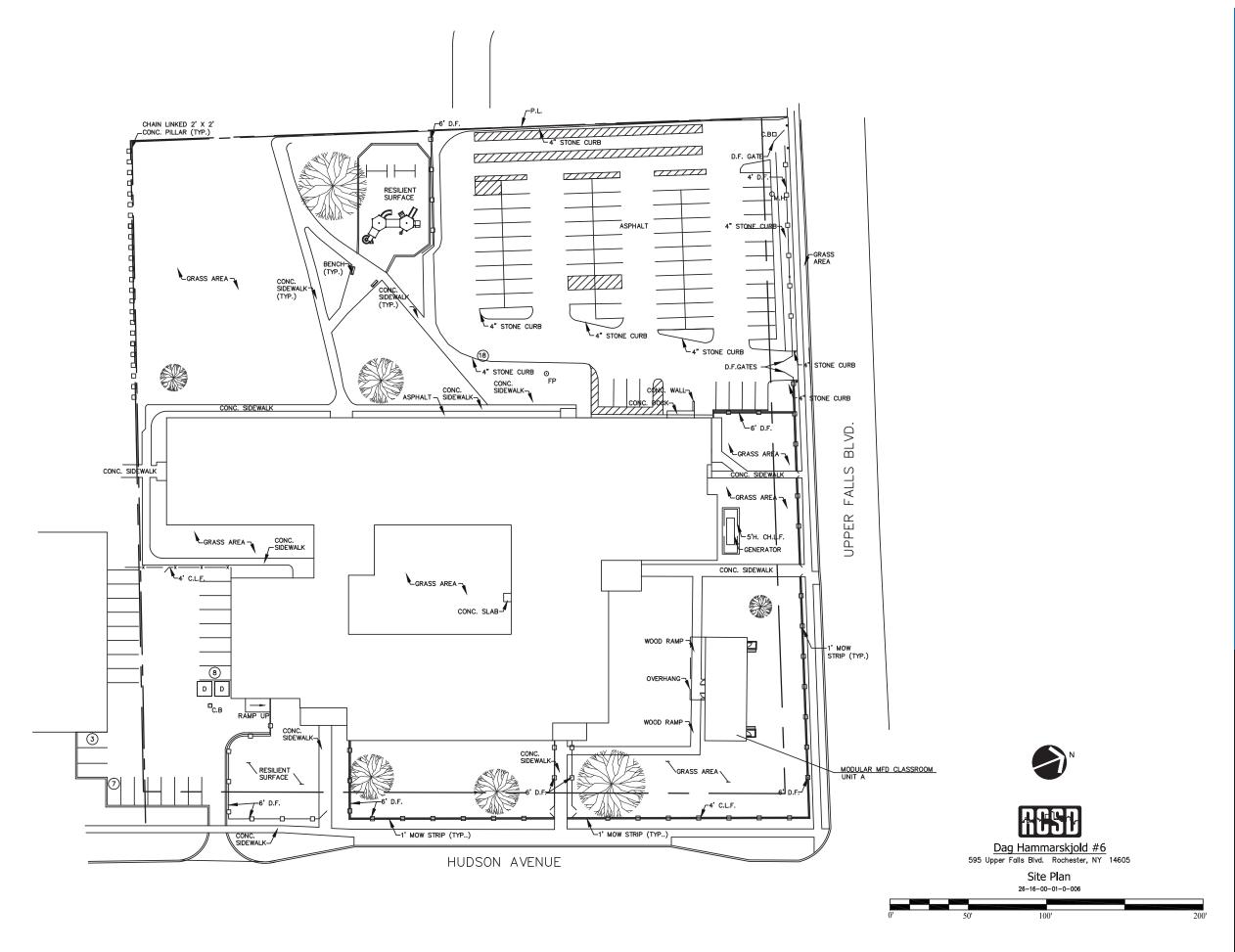


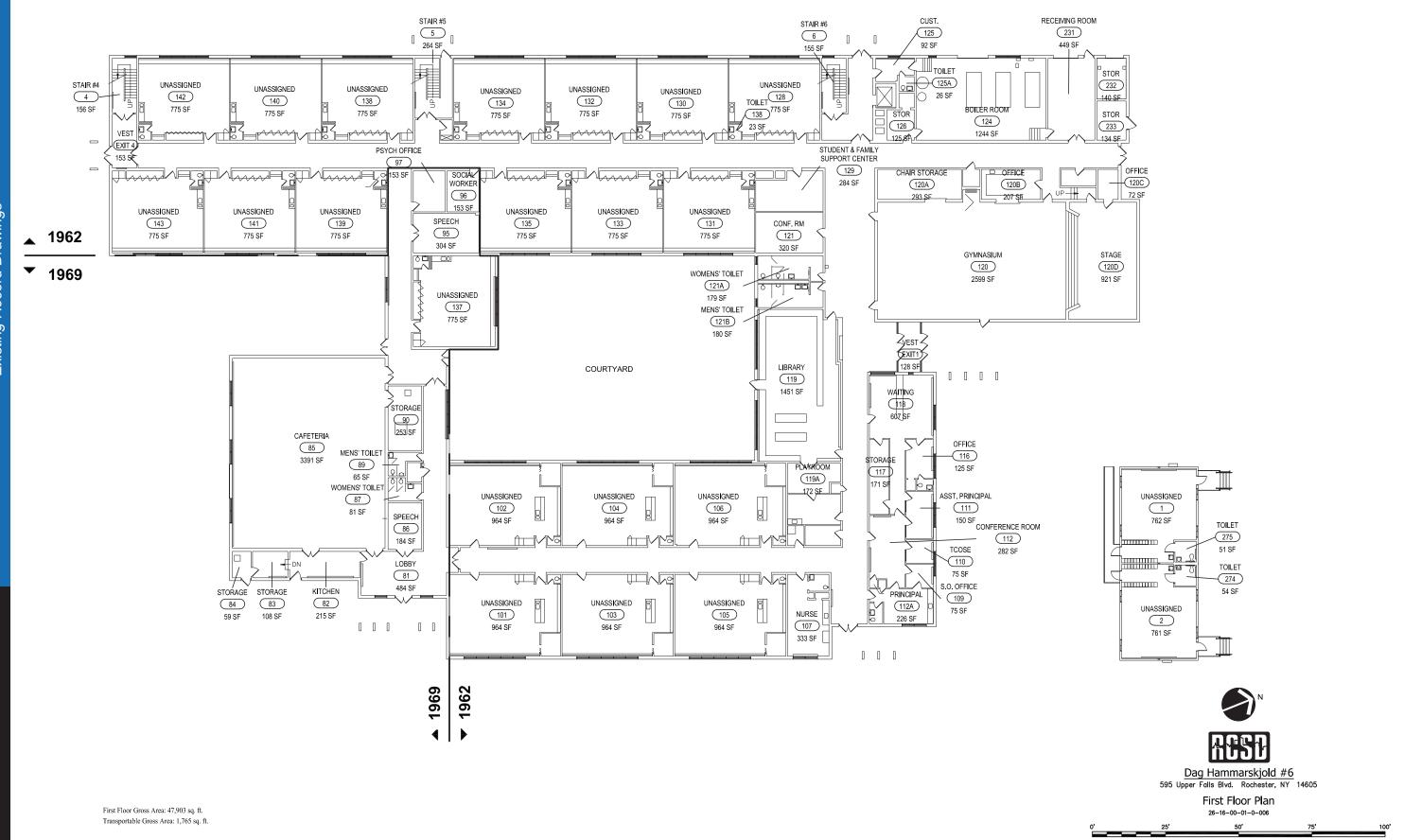
George Mather Forbes #4

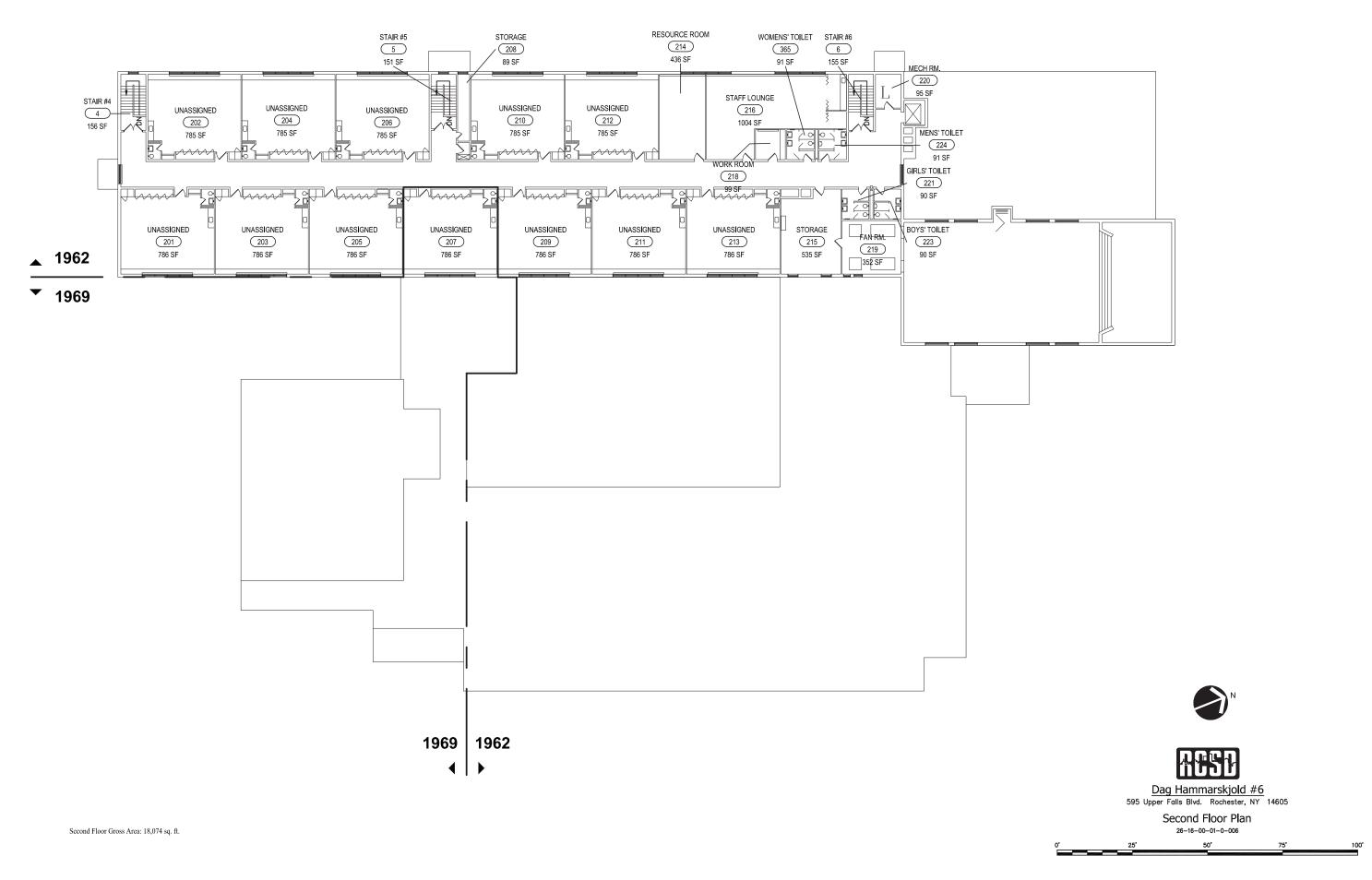
198 Bronson Ave. Rochester, NY 14611

Roof Plan 26–16–00–01–0–004

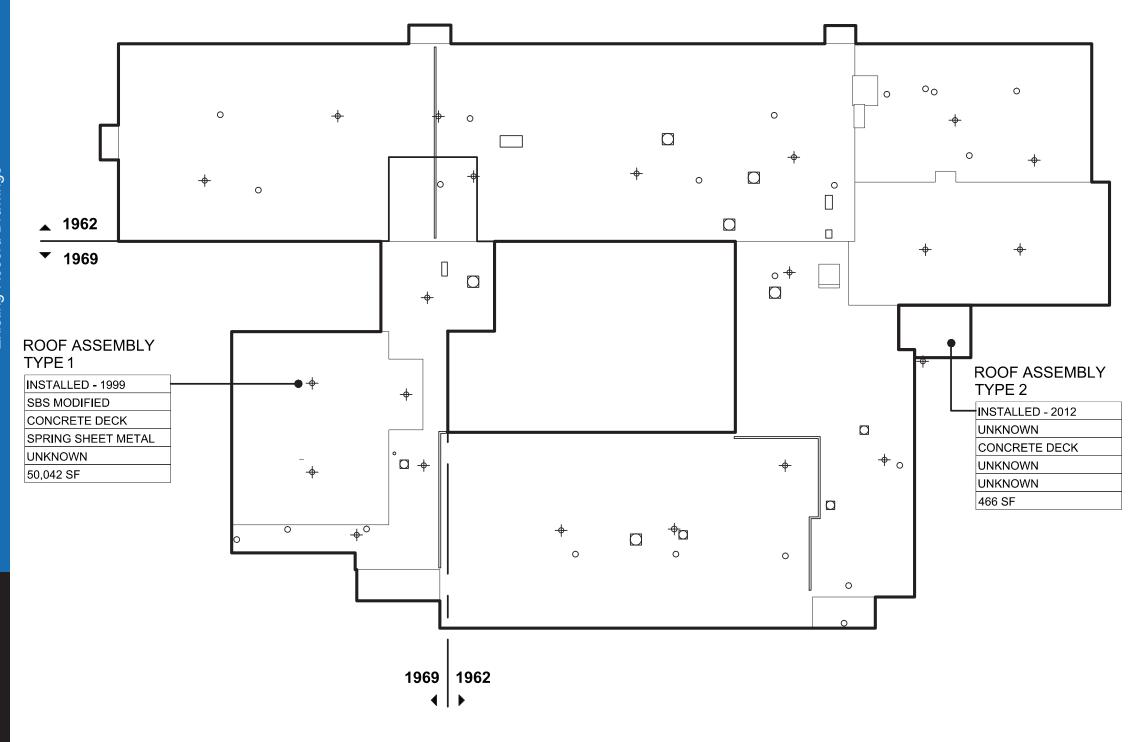
0' 25' 50' 75' 100







Roof Gross Area: 56,954 sq. ft.



# KEY:

YEAR OF INSTALLATION
ROOF TYPE
DECK TYPE
INSTALLER
WARRANTY PERIOD
AREA (SF)

# **GENERAL NOTES:**

- ROOF ASSEMBLY TYPES ARE UNIQUE TO EACH BUILDING
   ROOF ASSEMBLY TYPES ARE ORGANIZED BASED ON ROOFING MEMBRANES AND DECK MATERIALS



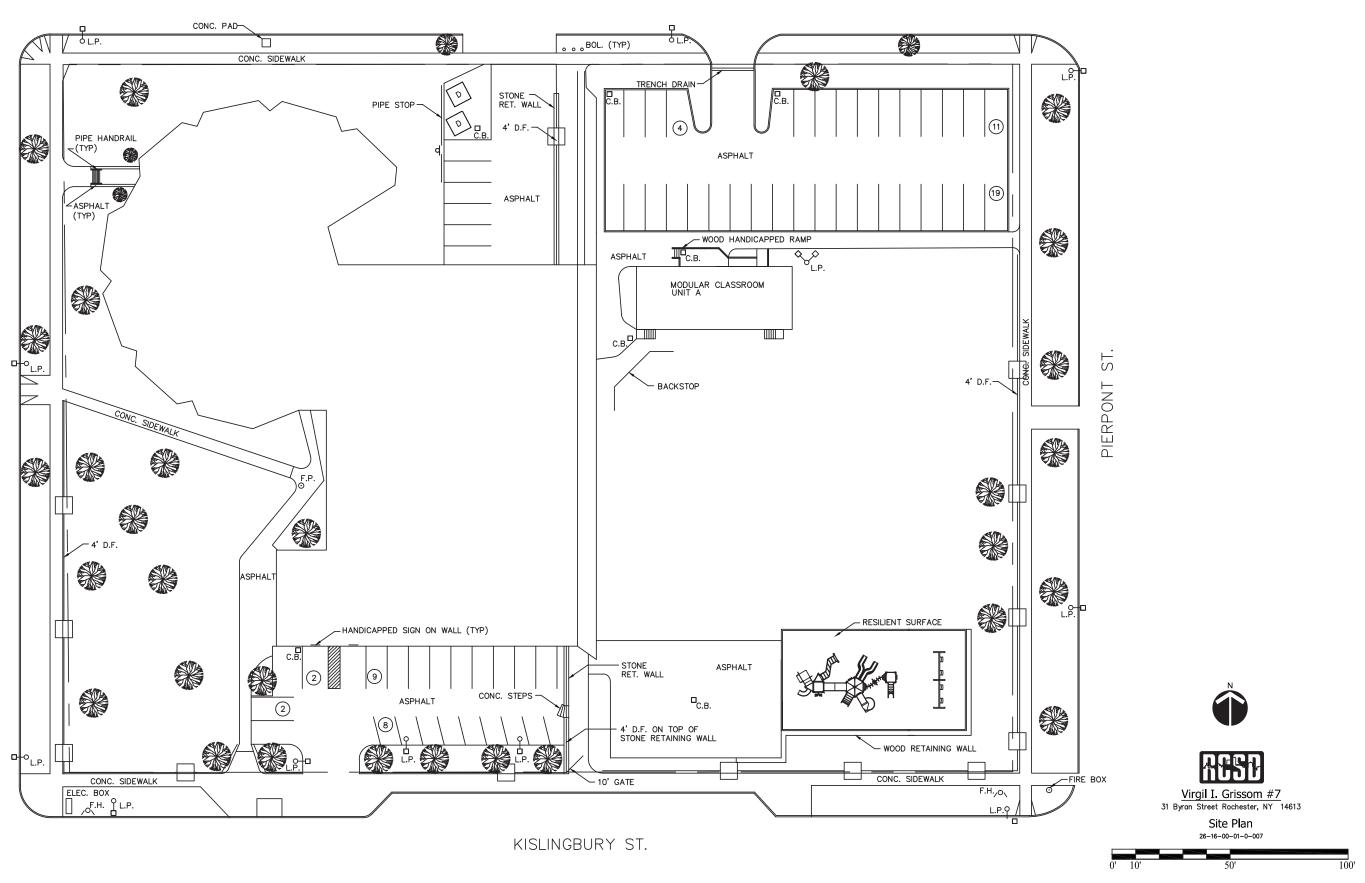


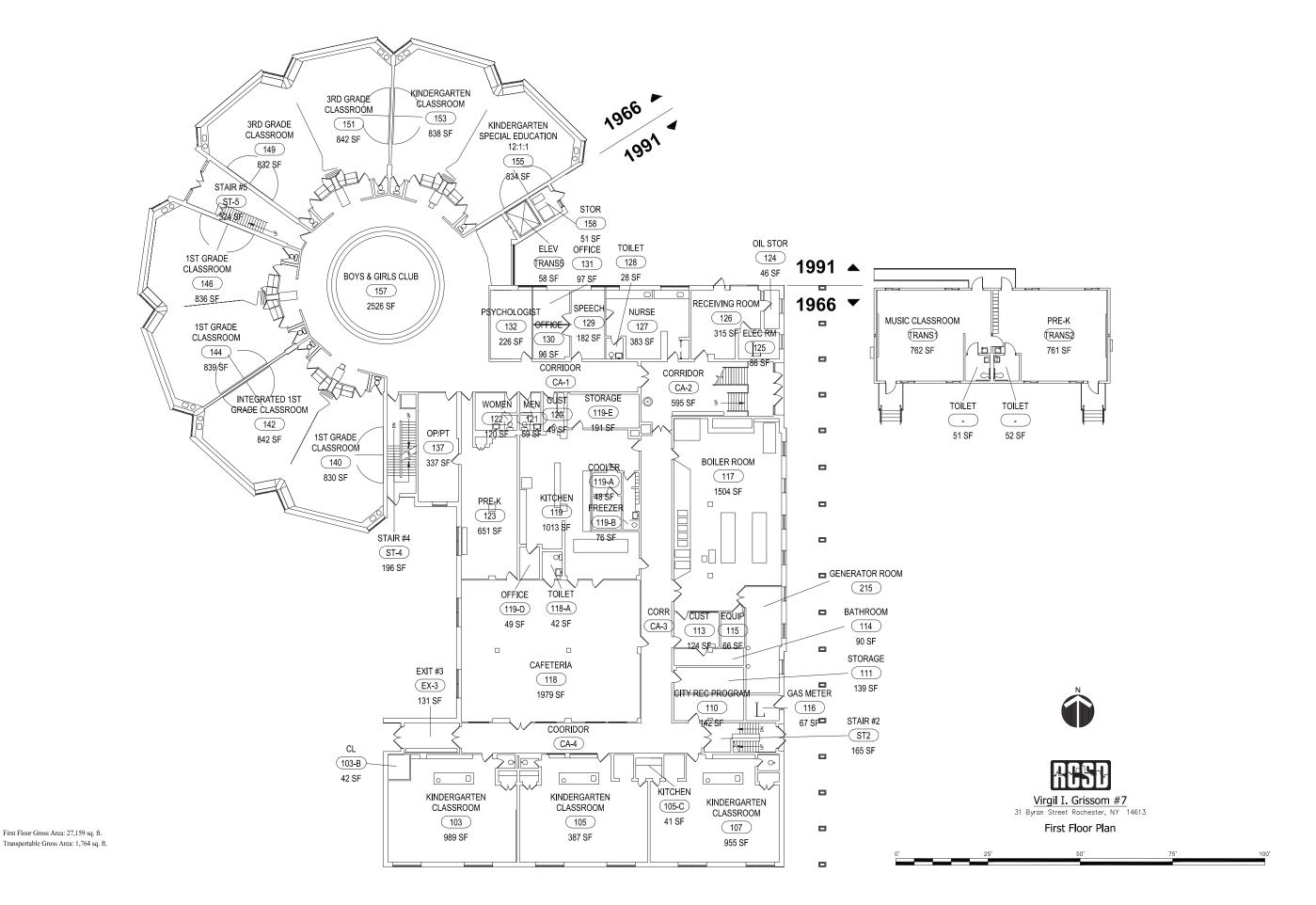
Dag Hammarskjold #6
595 Upper Falls Blvd. Rochester, NY 14605

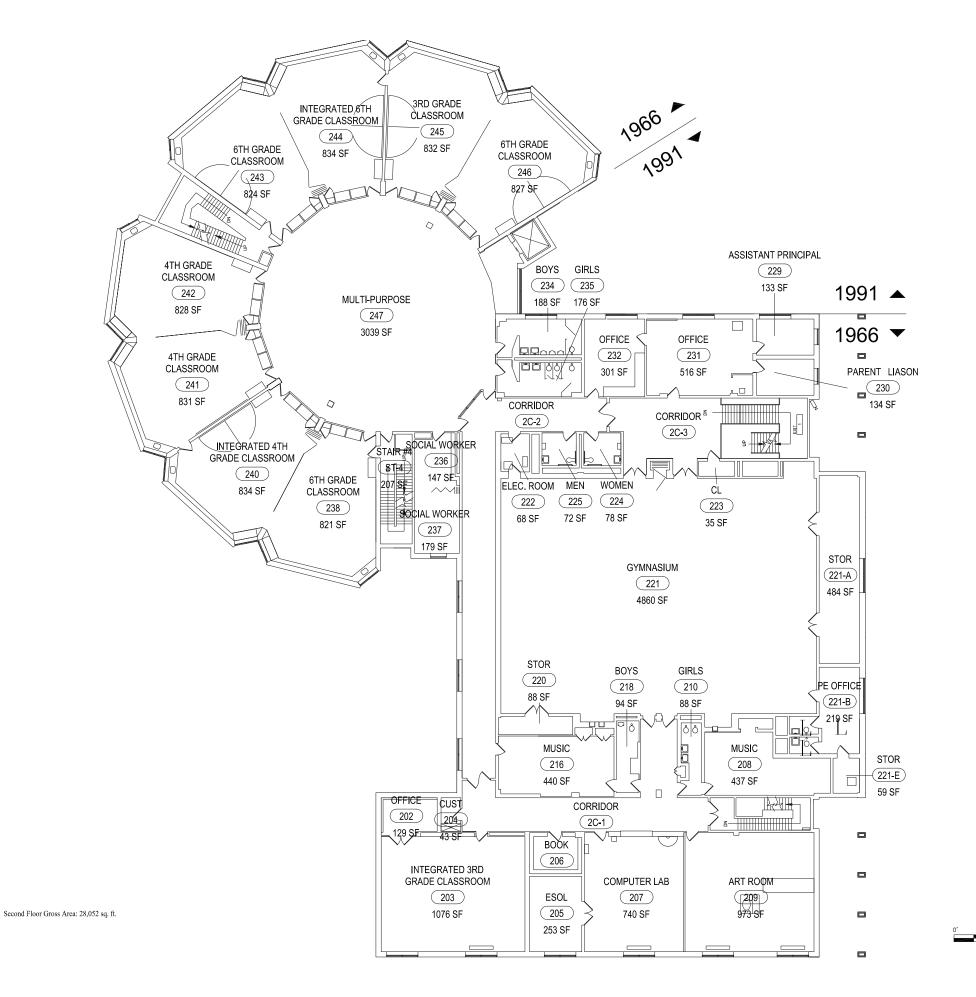
Roof Plan 26-16-00-01-0-006

18

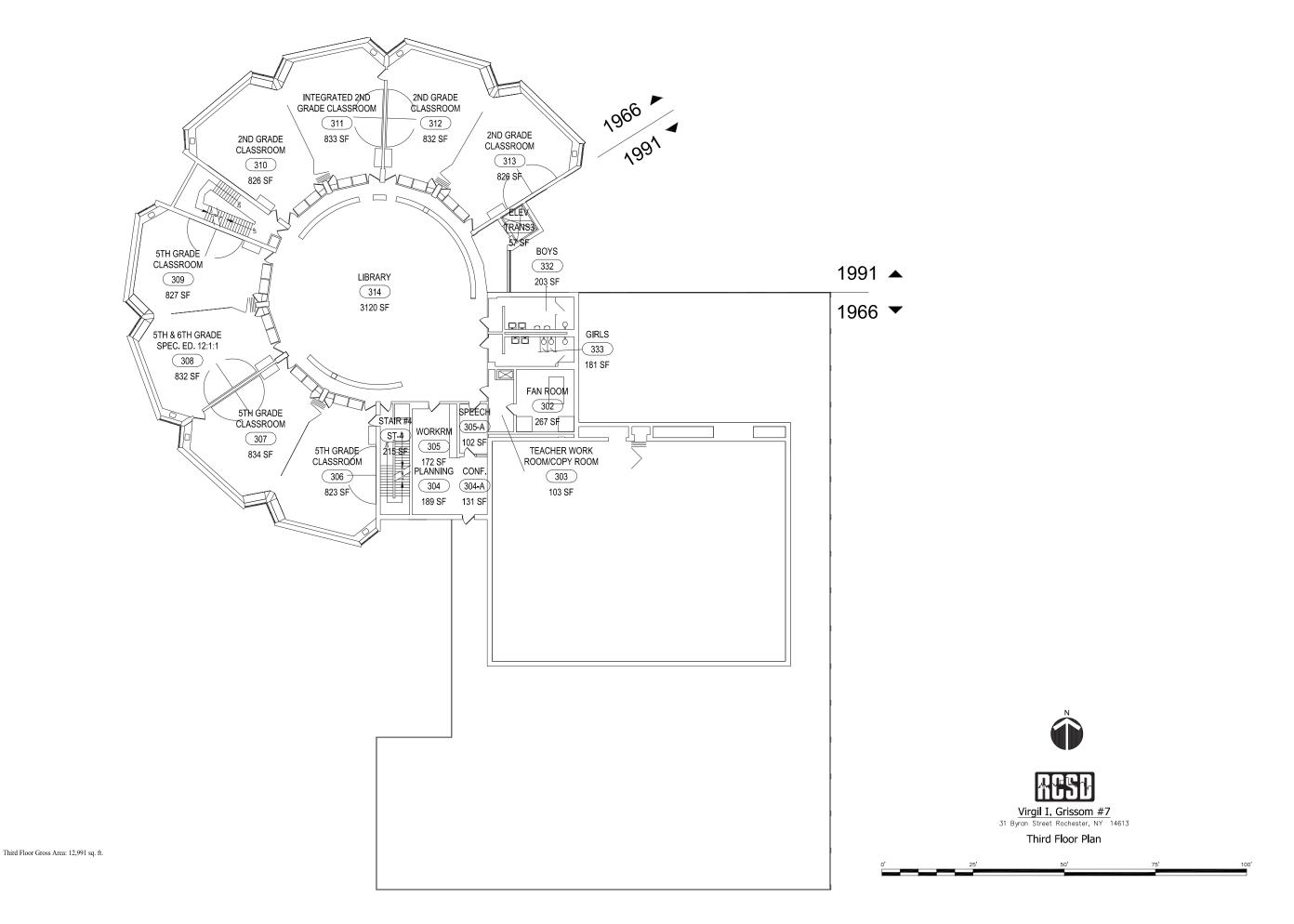
## BRYAN ST.

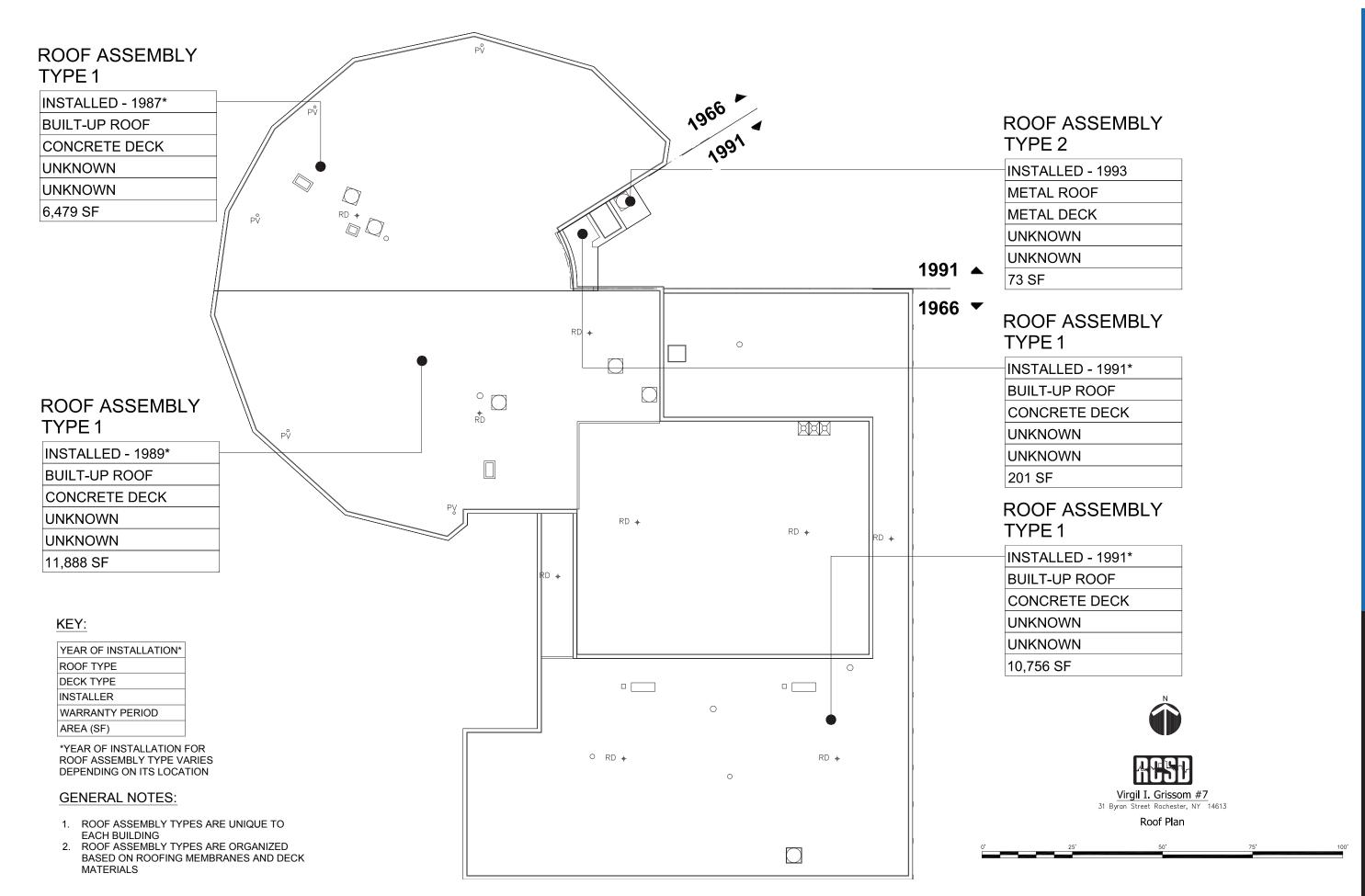


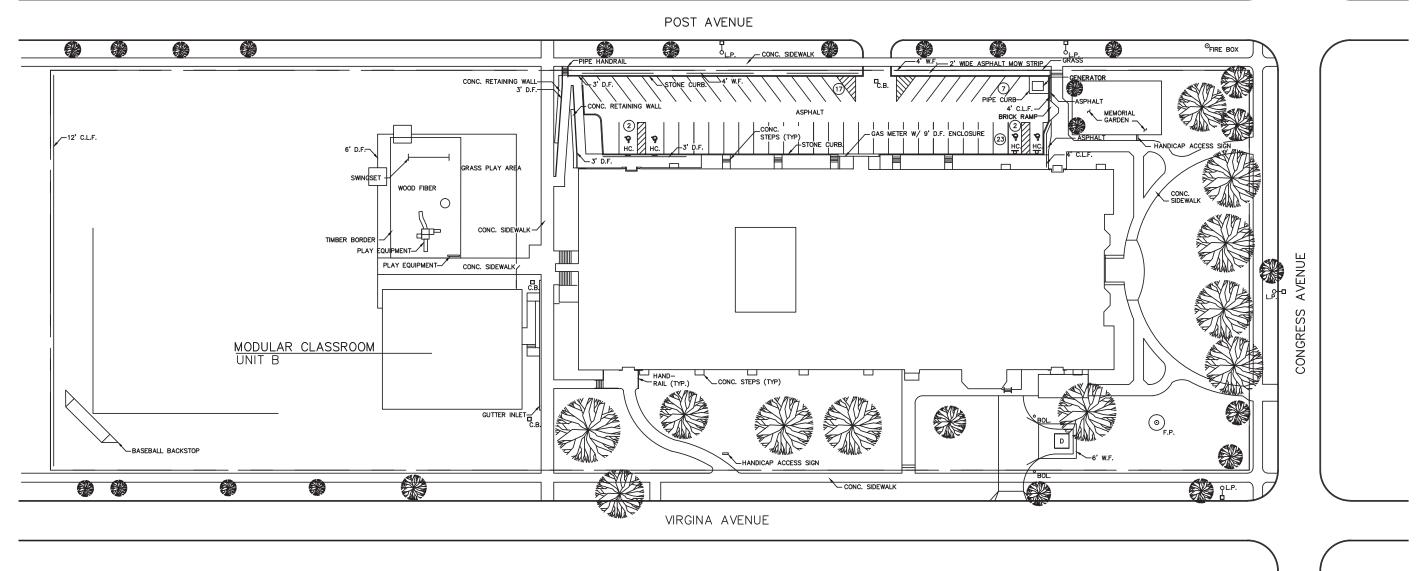






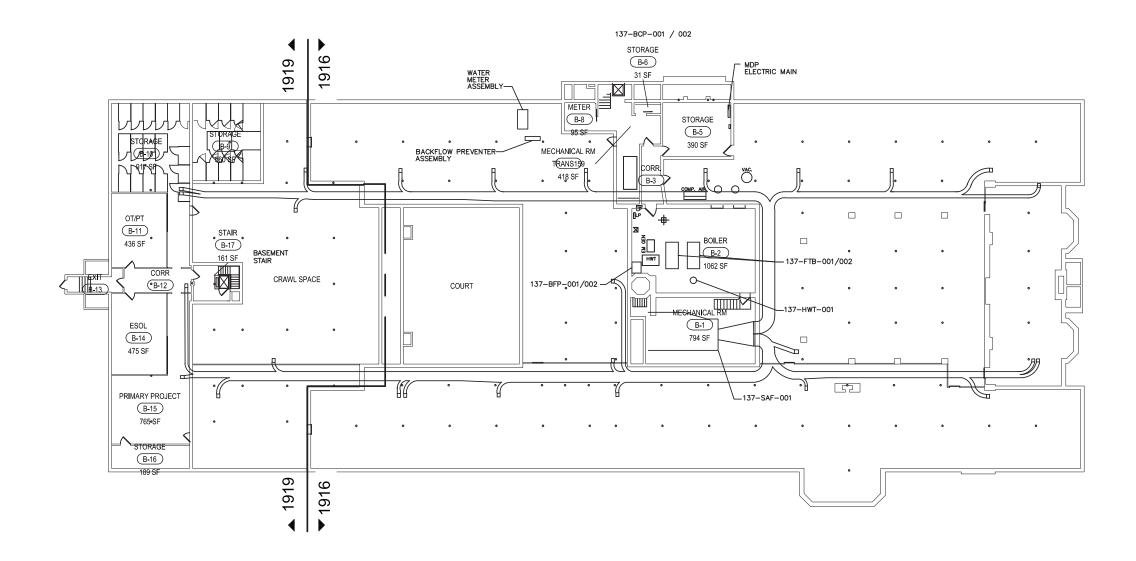


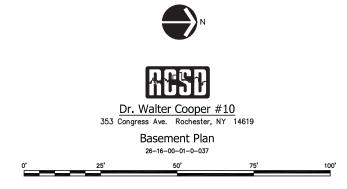


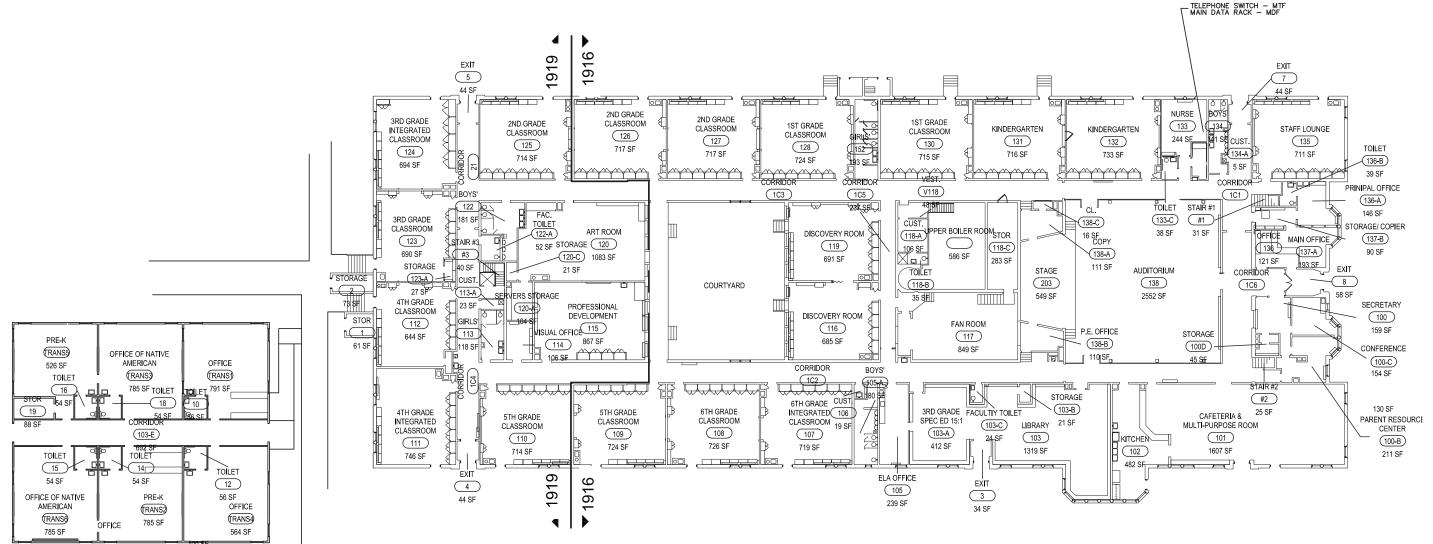


Dr. Walter Cooper #10
353 Congress Ave. Rochester, NY 14619

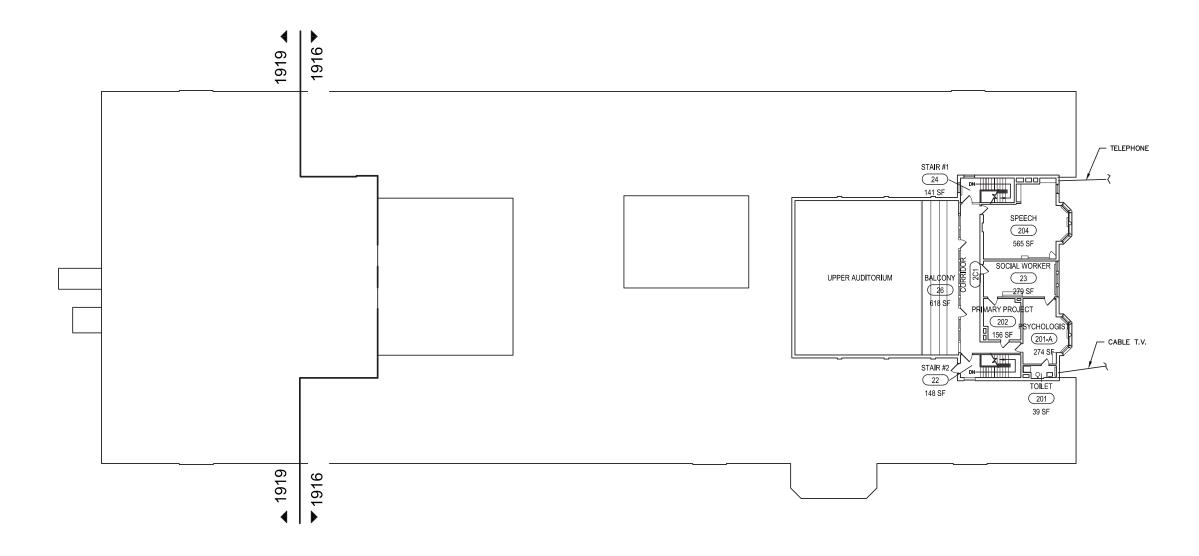
Site Plan 26-16-00-01-0-037

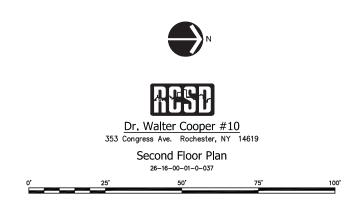


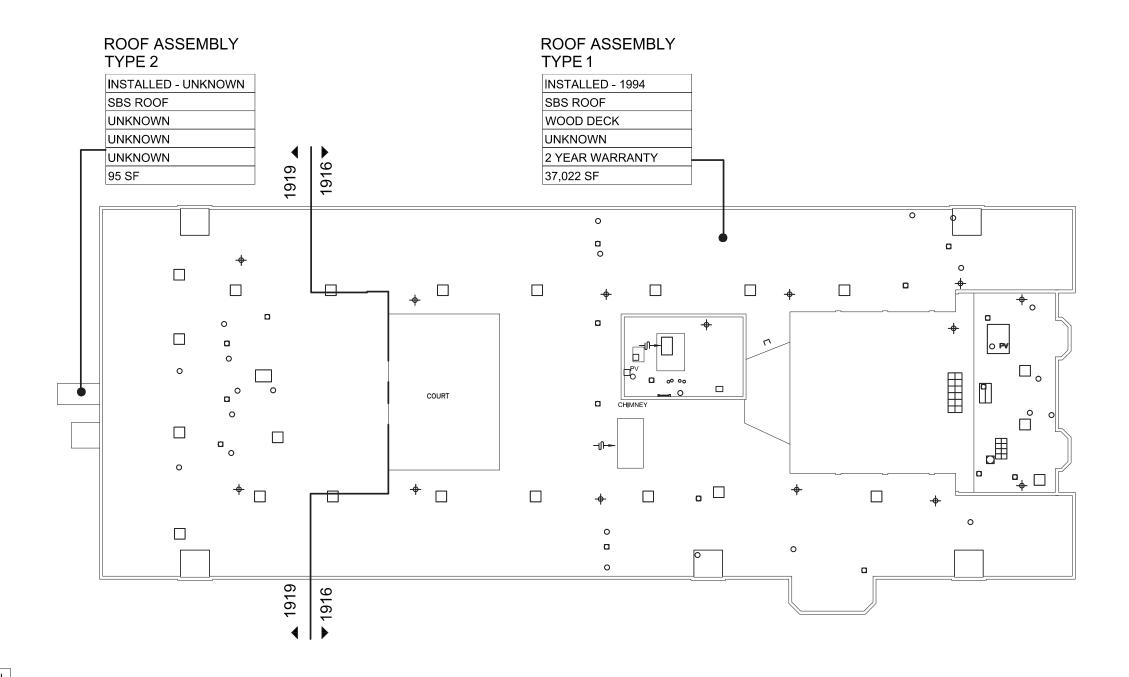













## KEY:

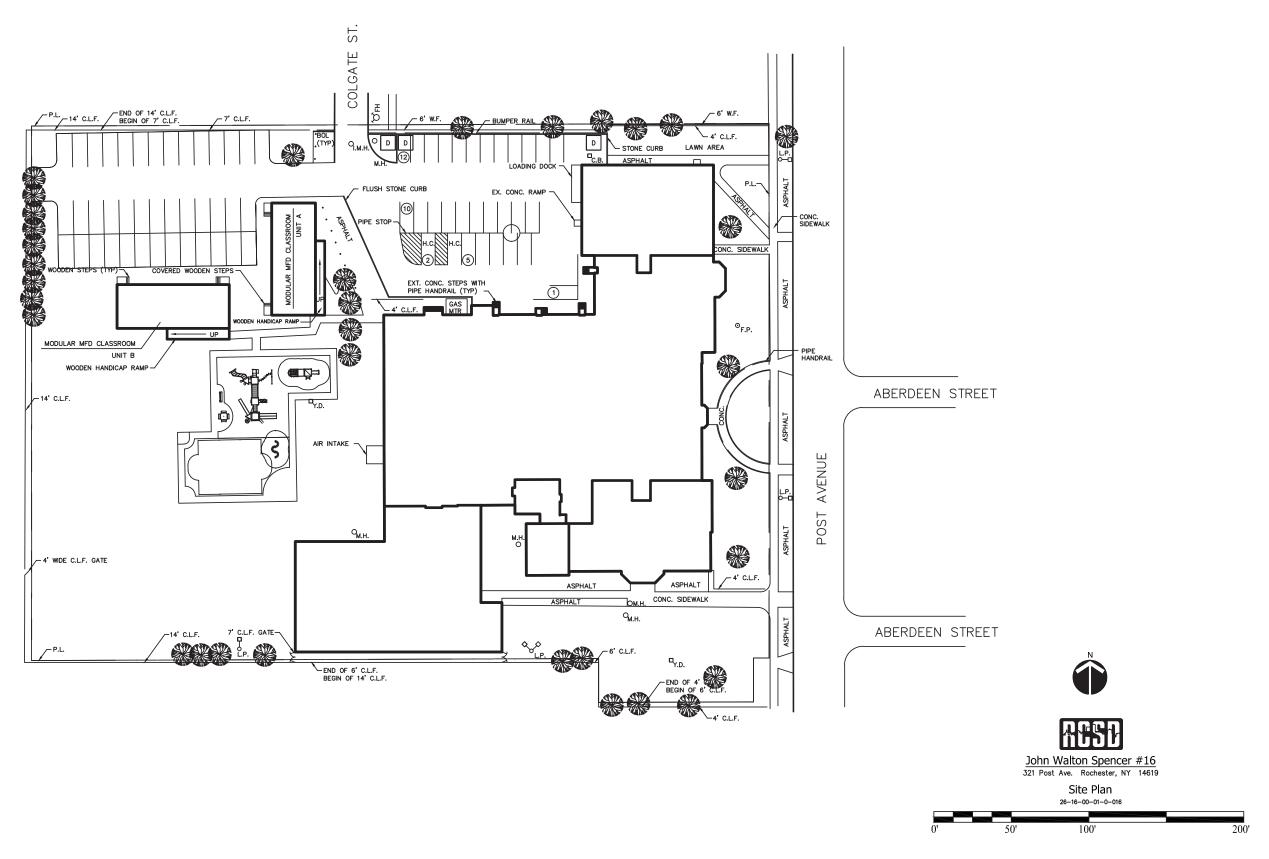
YEAR OF INSTALLATION
ROOF TYPE
DECK TYPE
INSTALLER
WARRANTY PERIOD
AREA (SF)

# **GENERAL NOTES:**

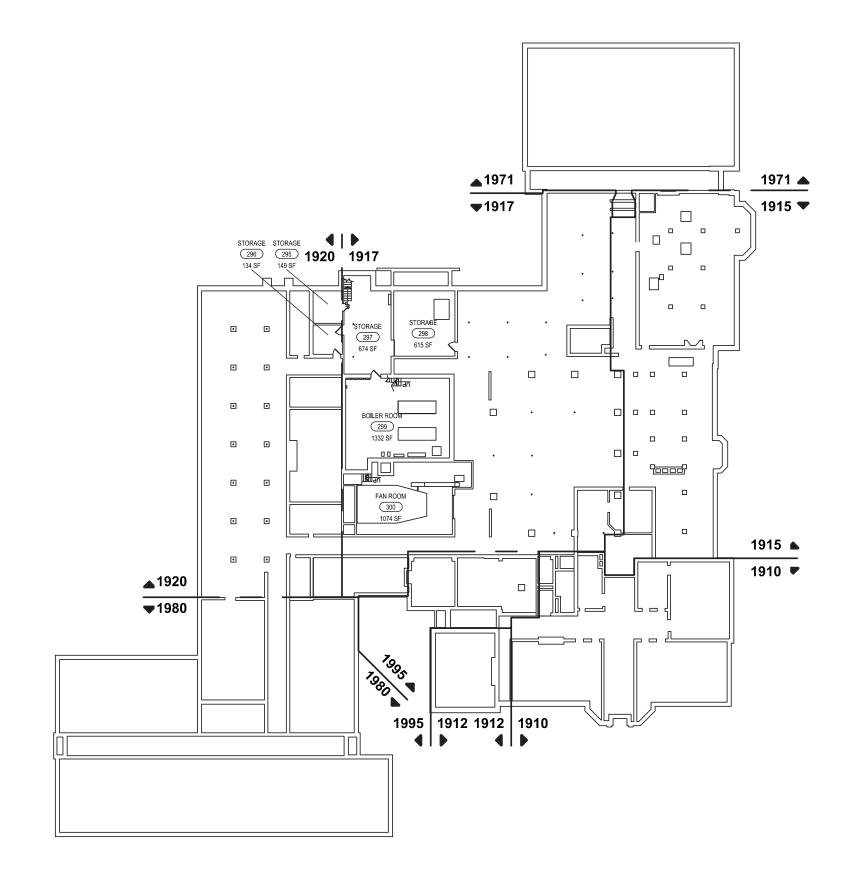
- ROOF ASSEMBLY TYPES ARE UNIQUE TO EACH BUILDING
   ROOF ASSEMBLY TYPES ARE ORGANIZED BASED ON ROOFING MEMBRANES AND DECK MATERIALS







Basement Gross Area: 4,853 sq. ft.

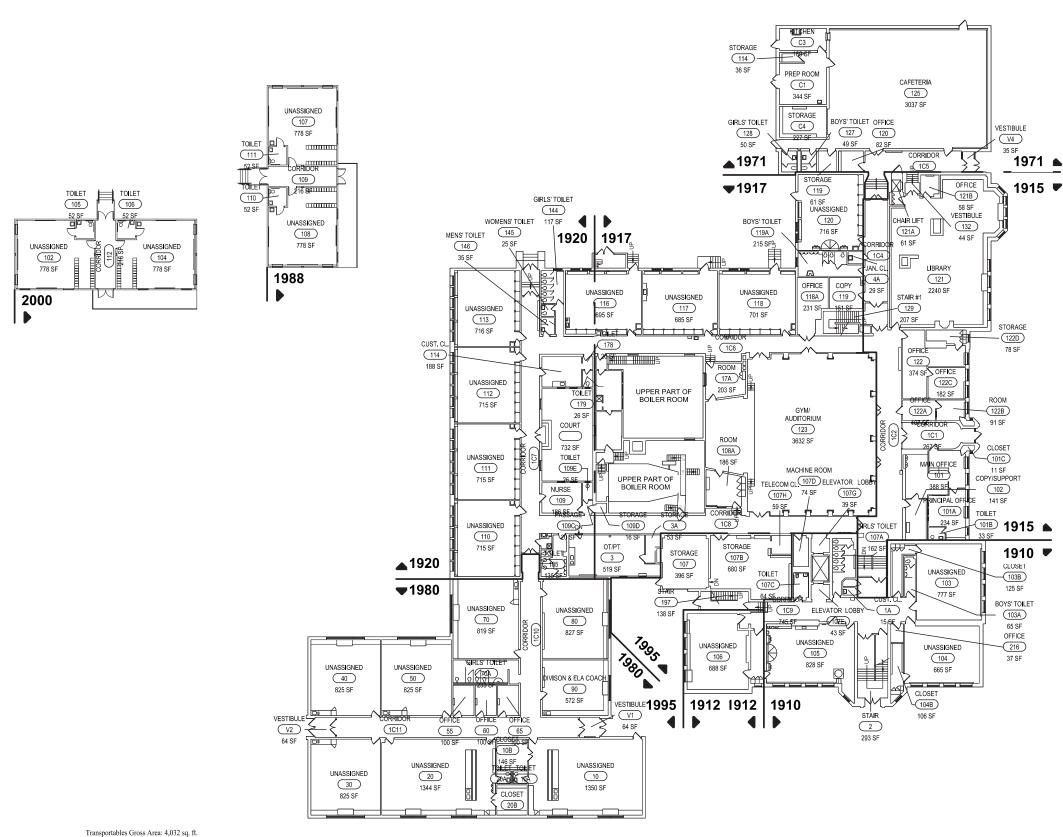




John Walton Spencer #16
321 Post Ave. Rochester, NY 14619

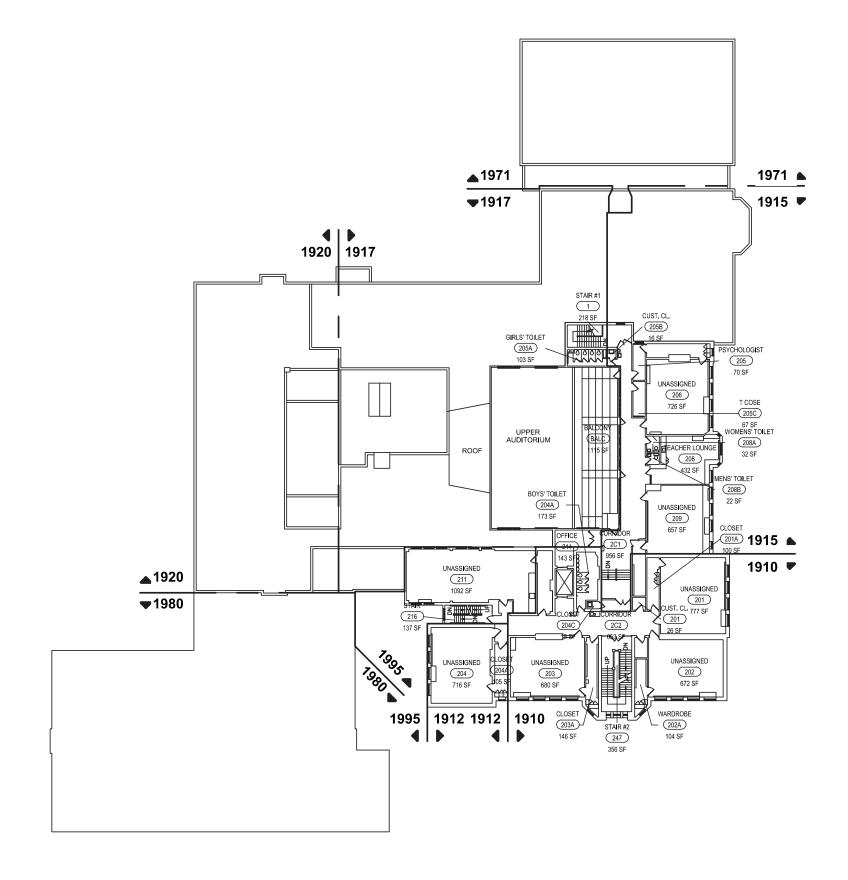
Basement Plan 26-16-00-01-0-016

25' 50' 75' 100'







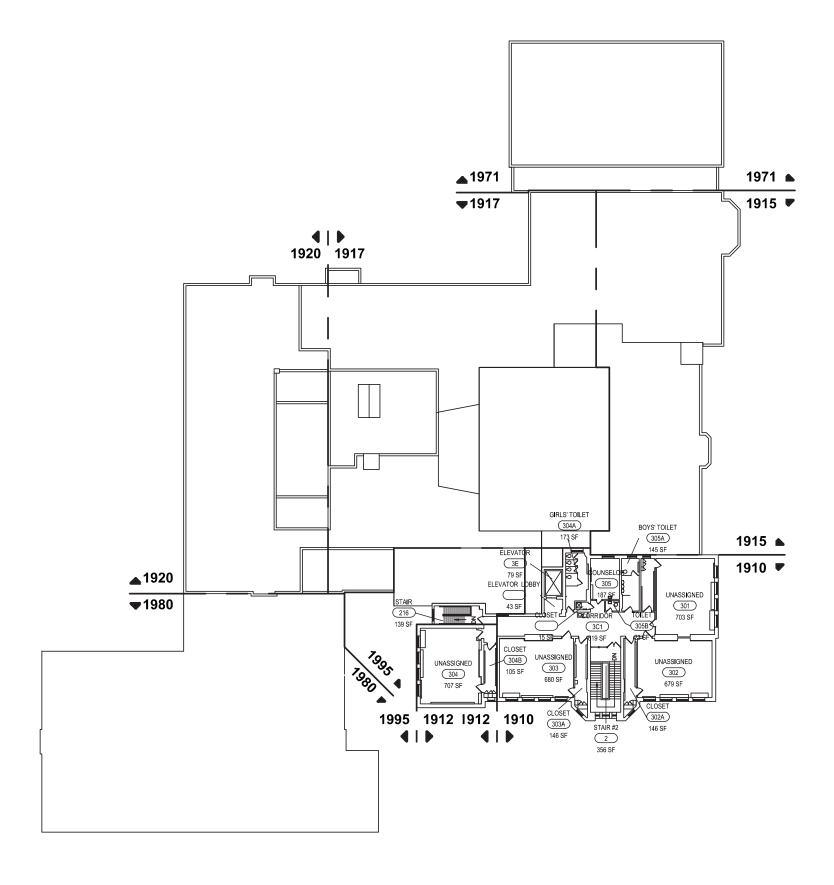


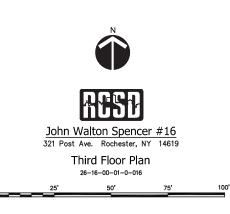


John Walton Spencer #16 321 Post Ave. Rochester, NY 14619

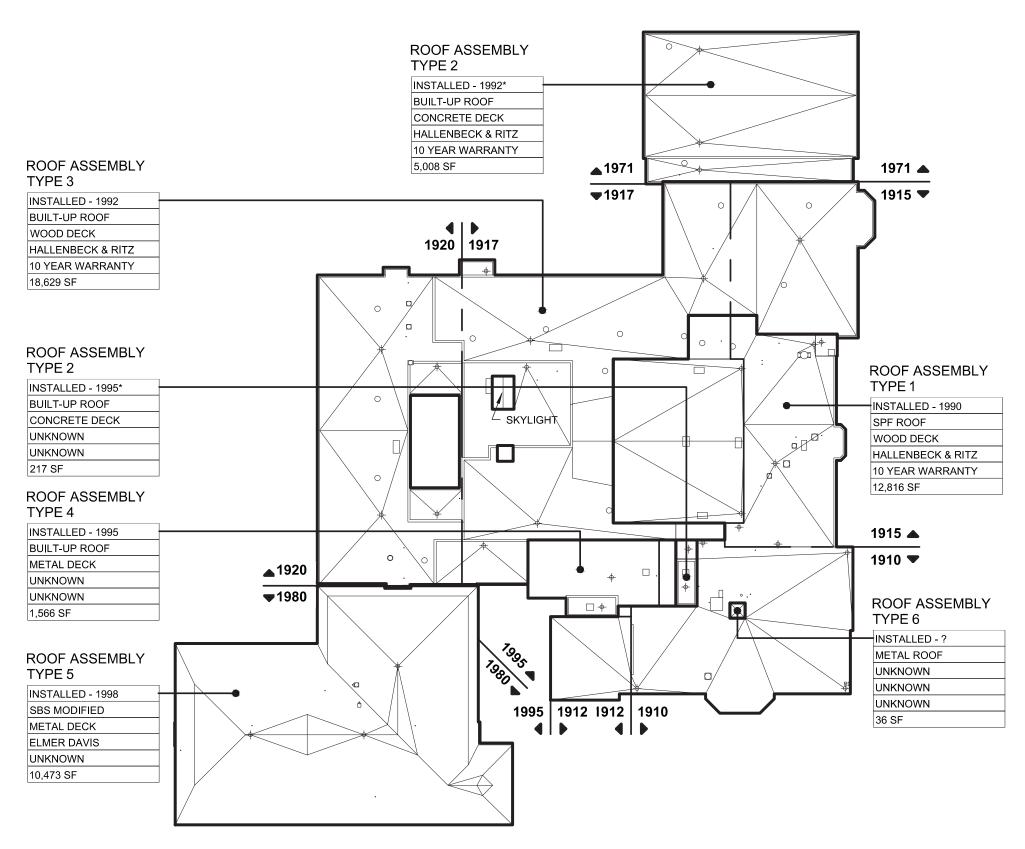
Second Floor Plan

0' 25' 50' 75' 100'





Third Floor Gross Area: 6,043 sq. ft.



### KEY:

YEAR OF INSTALLATION*
ROOF TYPE
DECK TYPE
INSTALLER
WARRANTY PERIOD
AREA (SF)

\*YEAR OF INSTALLATION FOR ROOF ASSEMBLY TYPE VARIES DEPENDING ON ITS LOCATION

### **GENERAL NOTES:**

- ROOF ASSEMBLY TYPES ARE UNIQUE TO EACH BUILDING
- 2. ROOF ASSEMBLY TYPES ARE ORGANIZED
  BASED ON ROOFING MEMBRANES AND DECK
  MATERIALS

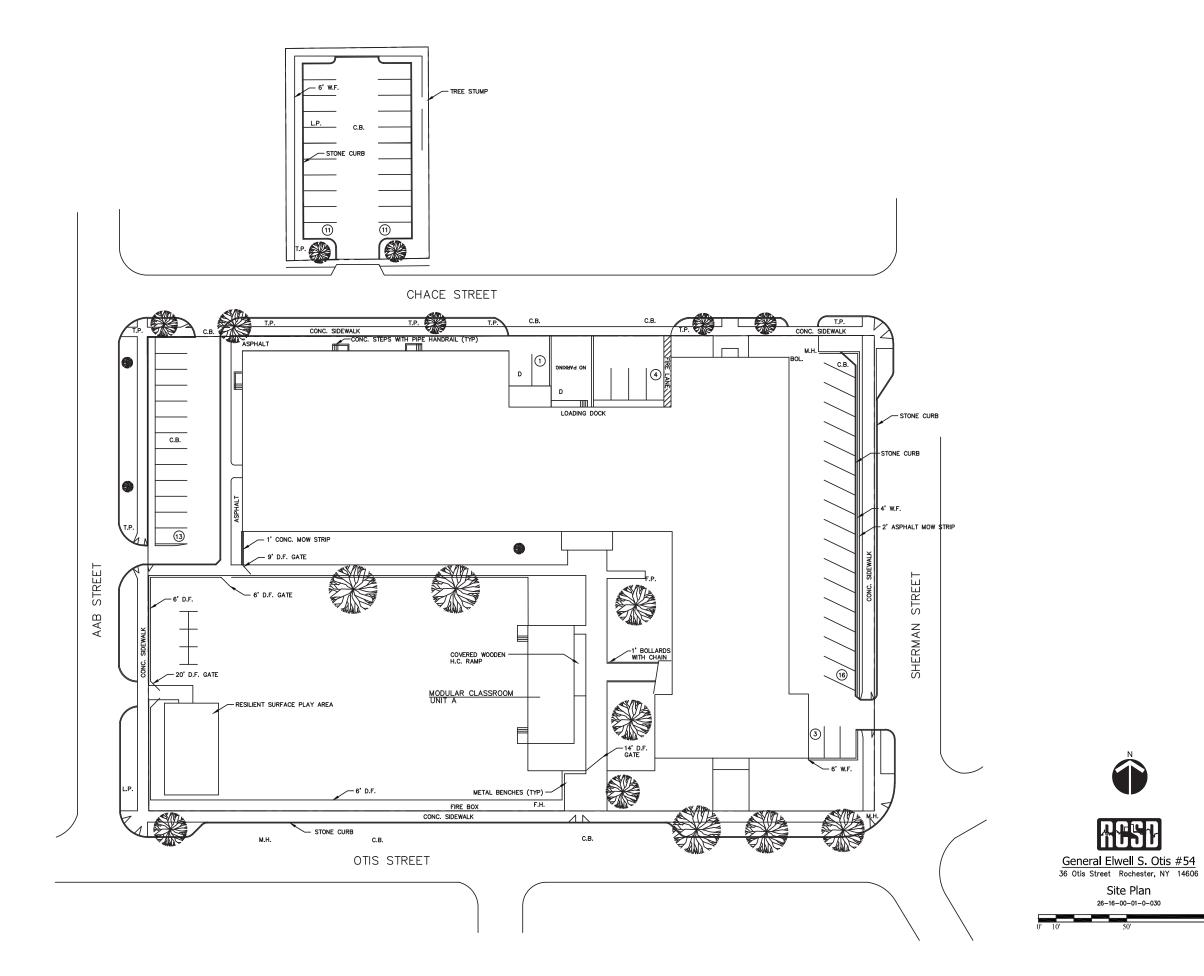


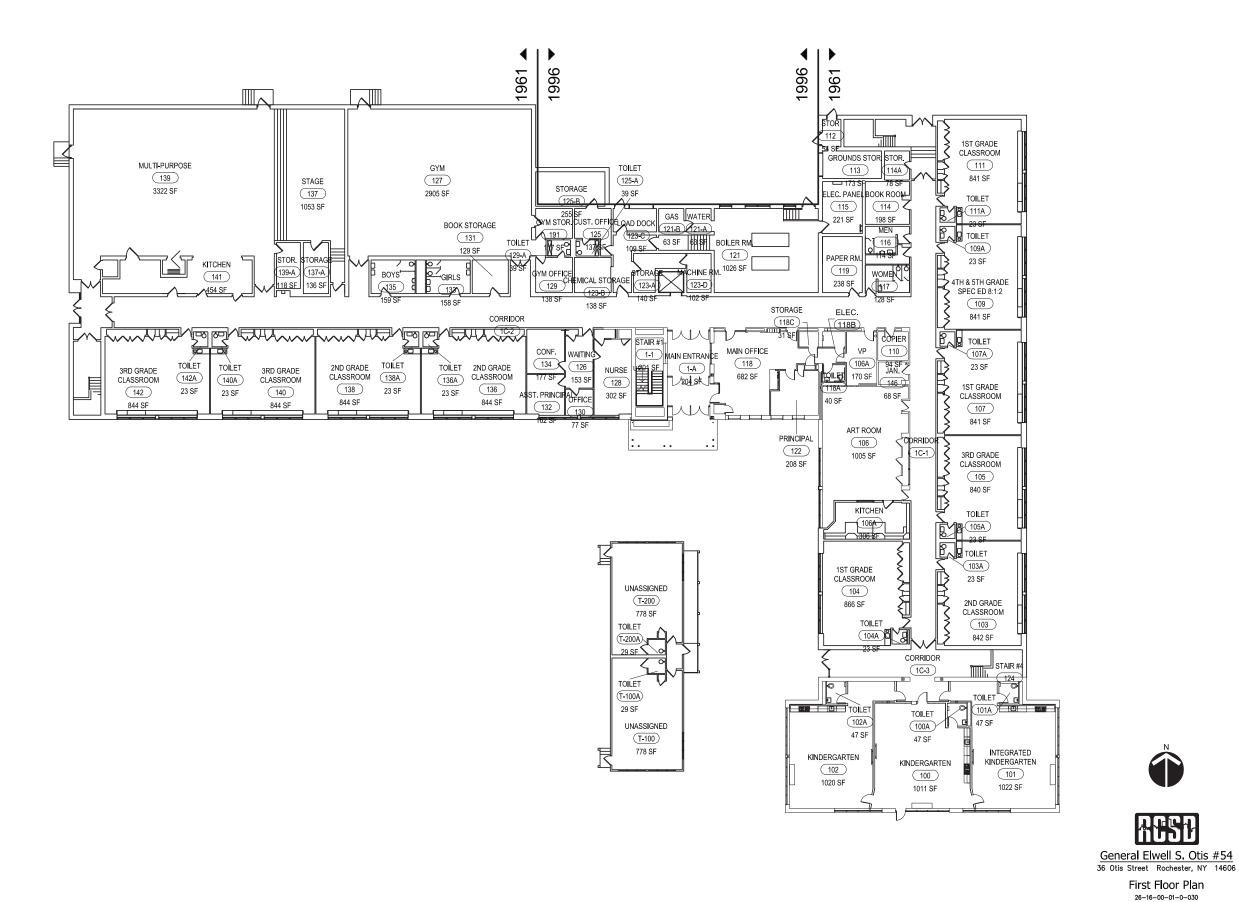


Roof Plan 26-16-00-01-0-016

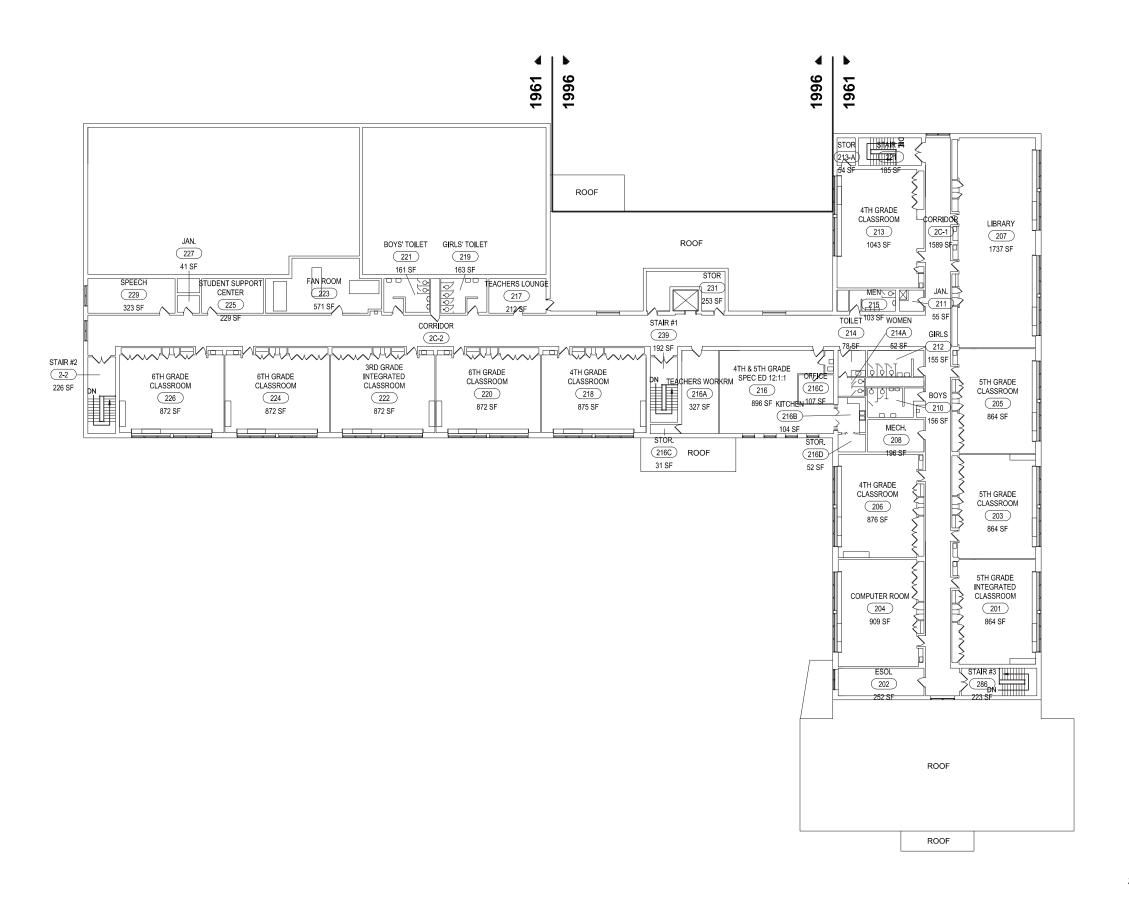
0' 25' 50' 75' 100'

Site Plan 26-16-00-01-0-030





First Floor Gross Area: 36,805 sq. ft.

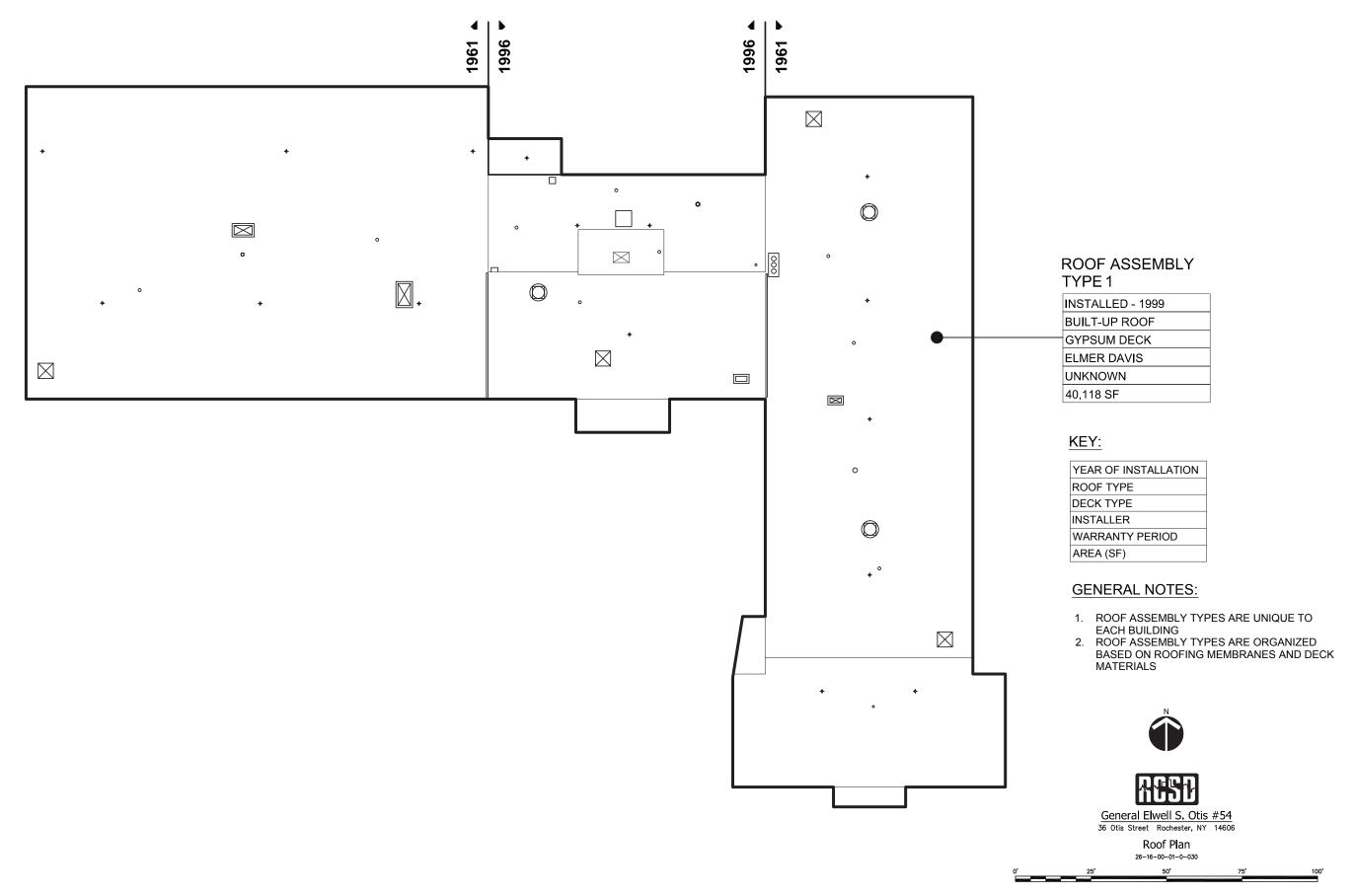




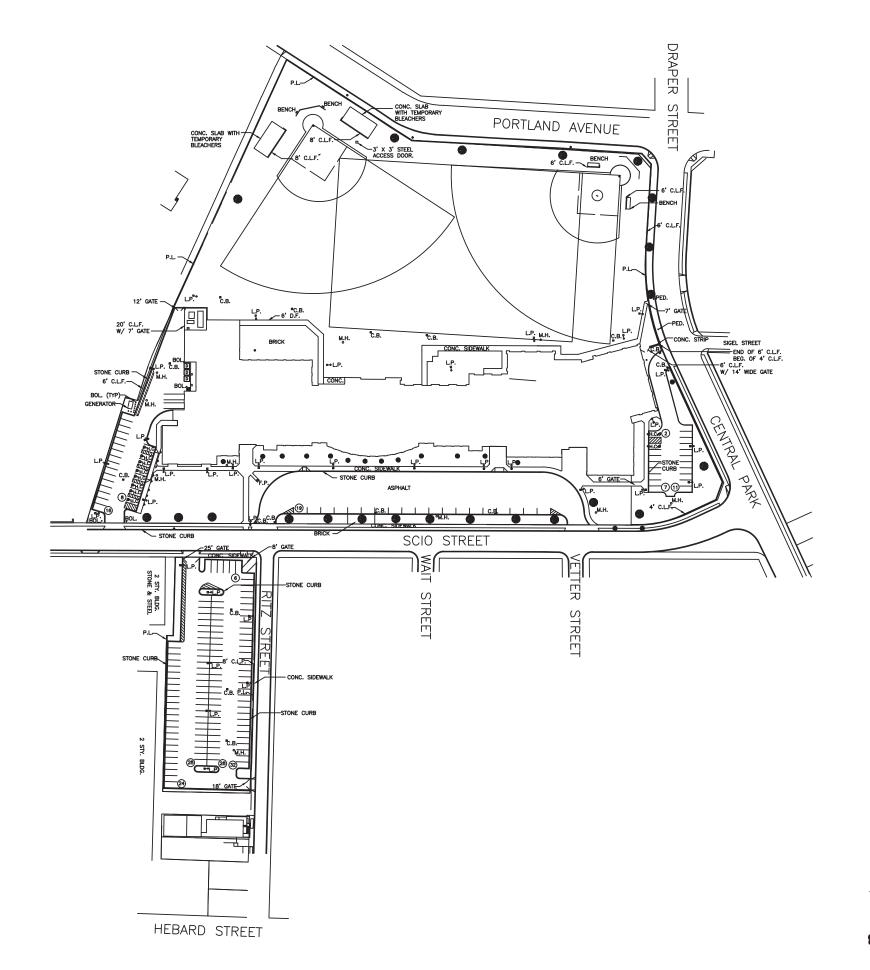
General Elwell S. Otis #54 36 Otis Street Rochester, NY 14606

Second Floor Plan 26-16-00-01-0-030

25' 50' 75' 1



Roof Gross Area: 40,118 sq. ft.

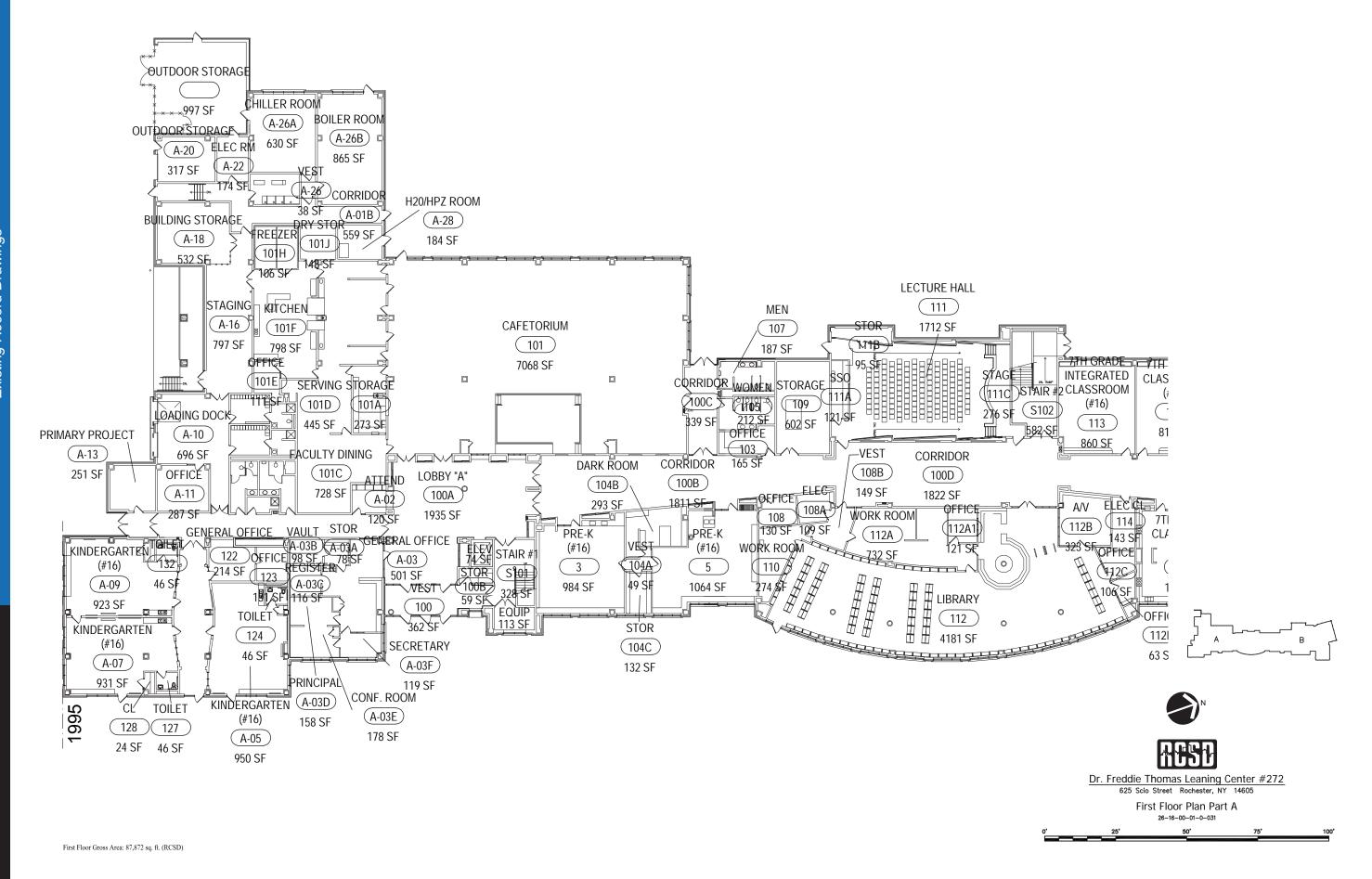






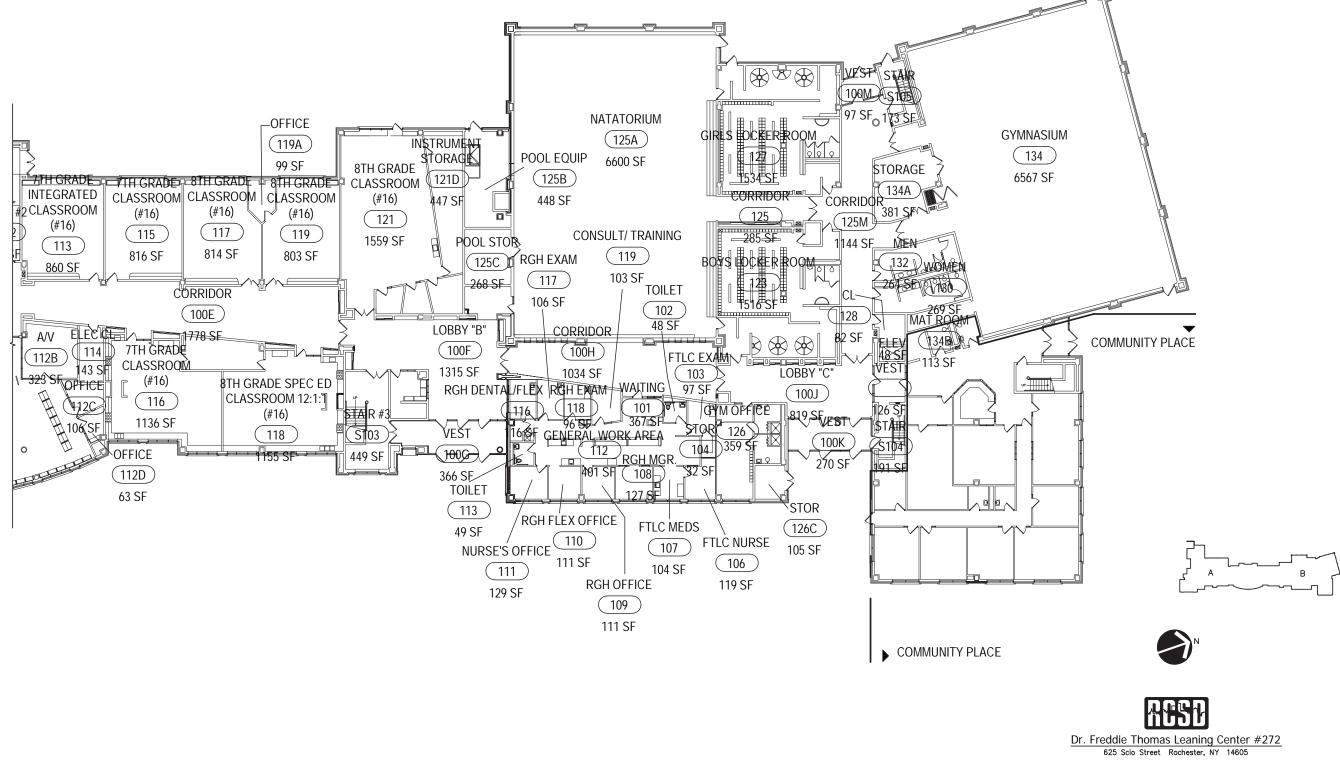
Dr. Freddie Thomas Leaning Center #272 625 Scio Street Rochester, NY 14605

Site Plan 26-16-00-01-0-031



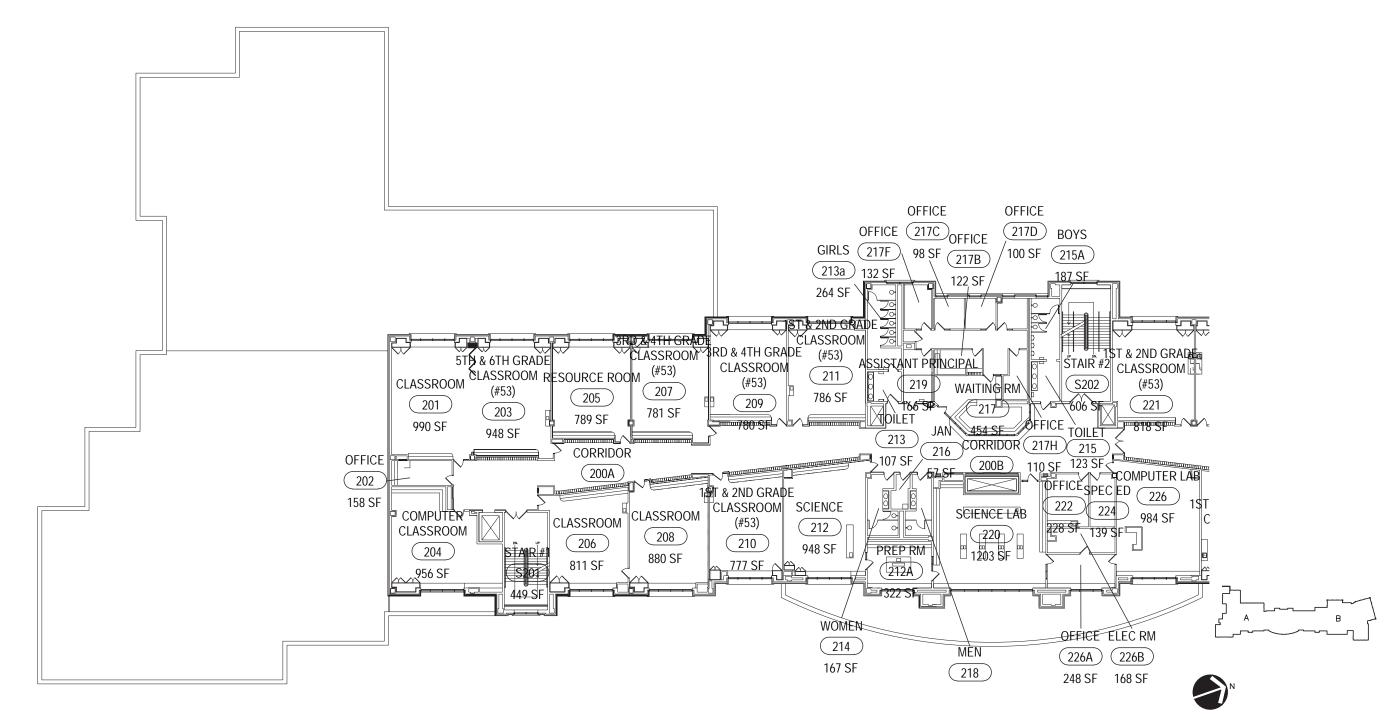
First Floor Plan Part B

26-16-00-01-0-031



First Floor Gross Area: 87,872 sq. ft. (RCSD) First Floor Gross Area: 5,165 sq. ft. (COMMUNITY PLACE)

TOTAL Gross Area: 169,049 sq. ft. (RCSD) TOTAL Gross Area: 10,275 sq. ft. (COMMUNITY PLACE) GRAND TOTAL Gross Area: 179,324 sq. ft. (COMBINED)

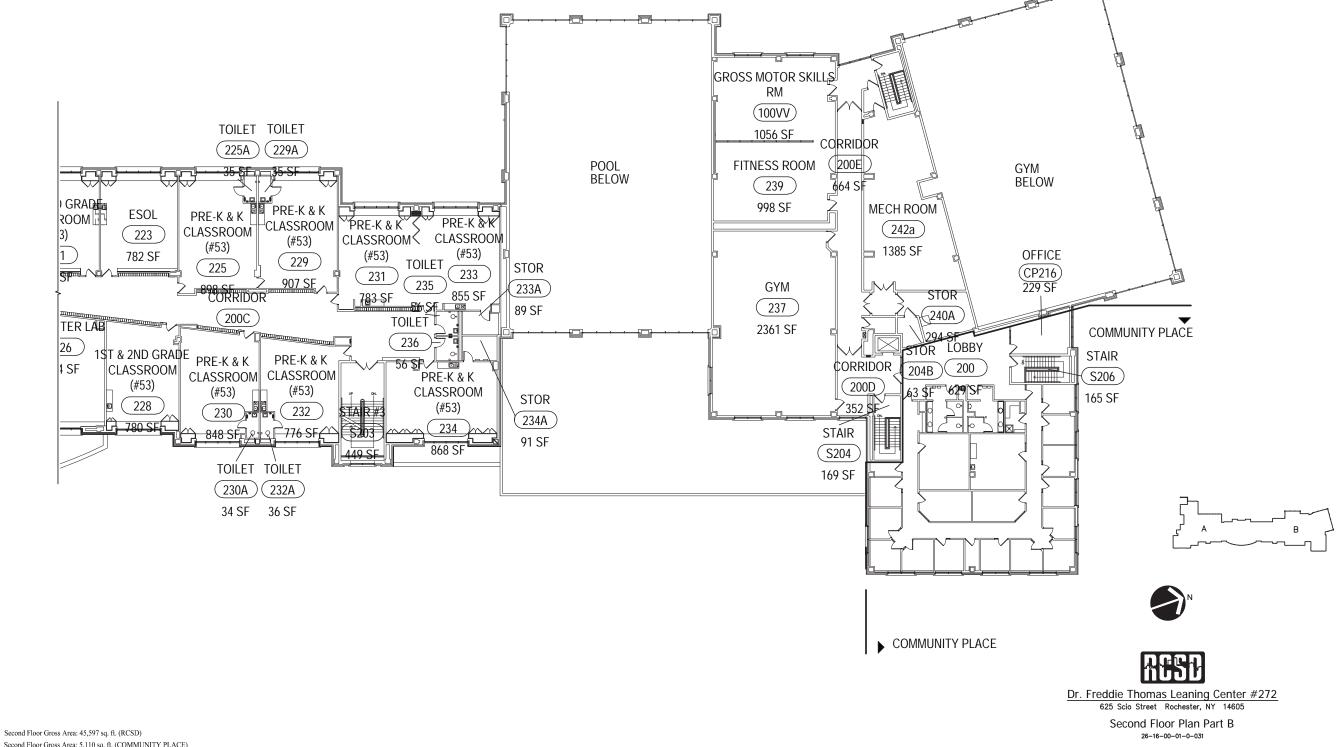


# ACSD

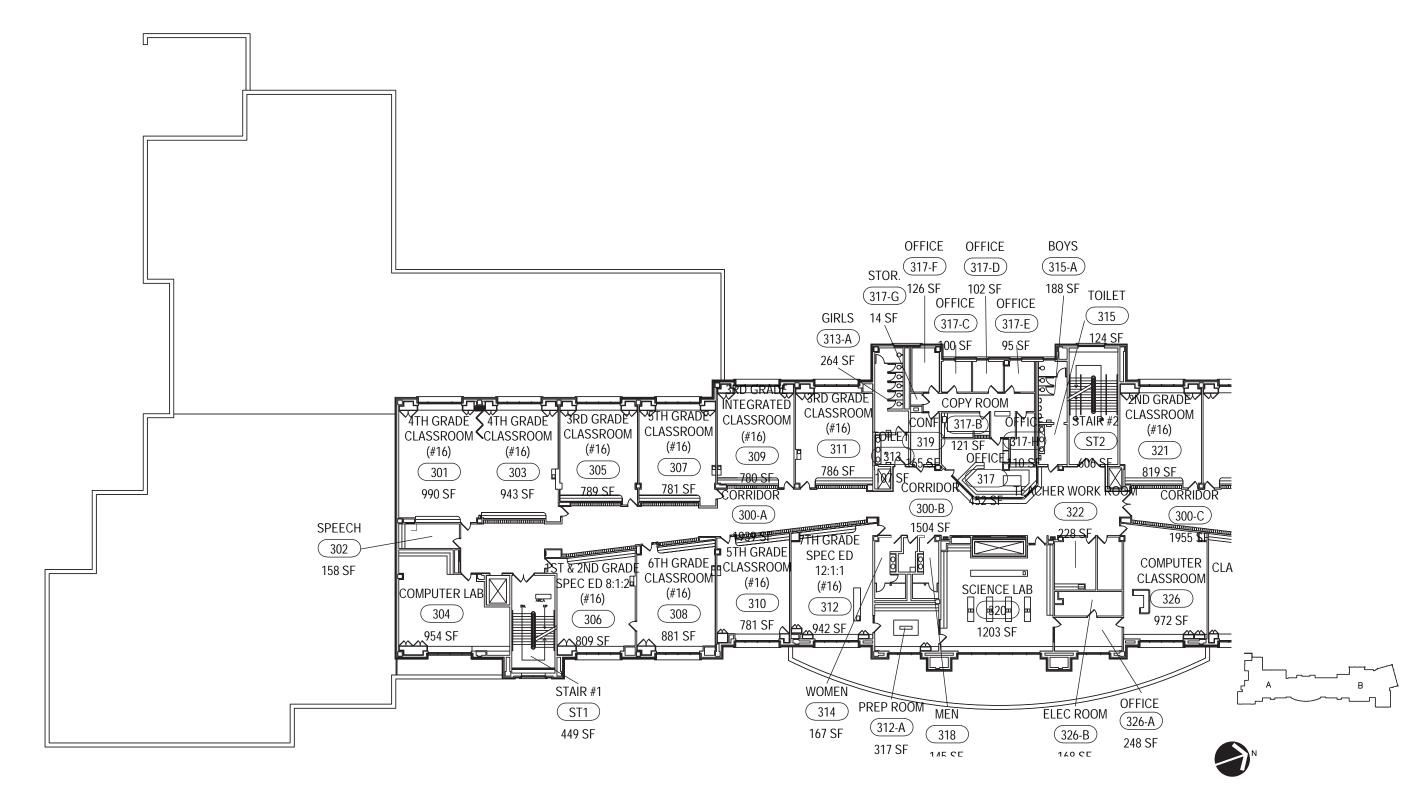
Dr. Freddie Thomas Leaning Center #272 625 Scio Street Rochester, NY 14605

Second Floor Plan Part A

Second Floor Gross Area: 45,597 sq. ft. (RCSD)



Second Floor Gross Area: 5,110 sq. ft. (COMMUNITY PLACE)



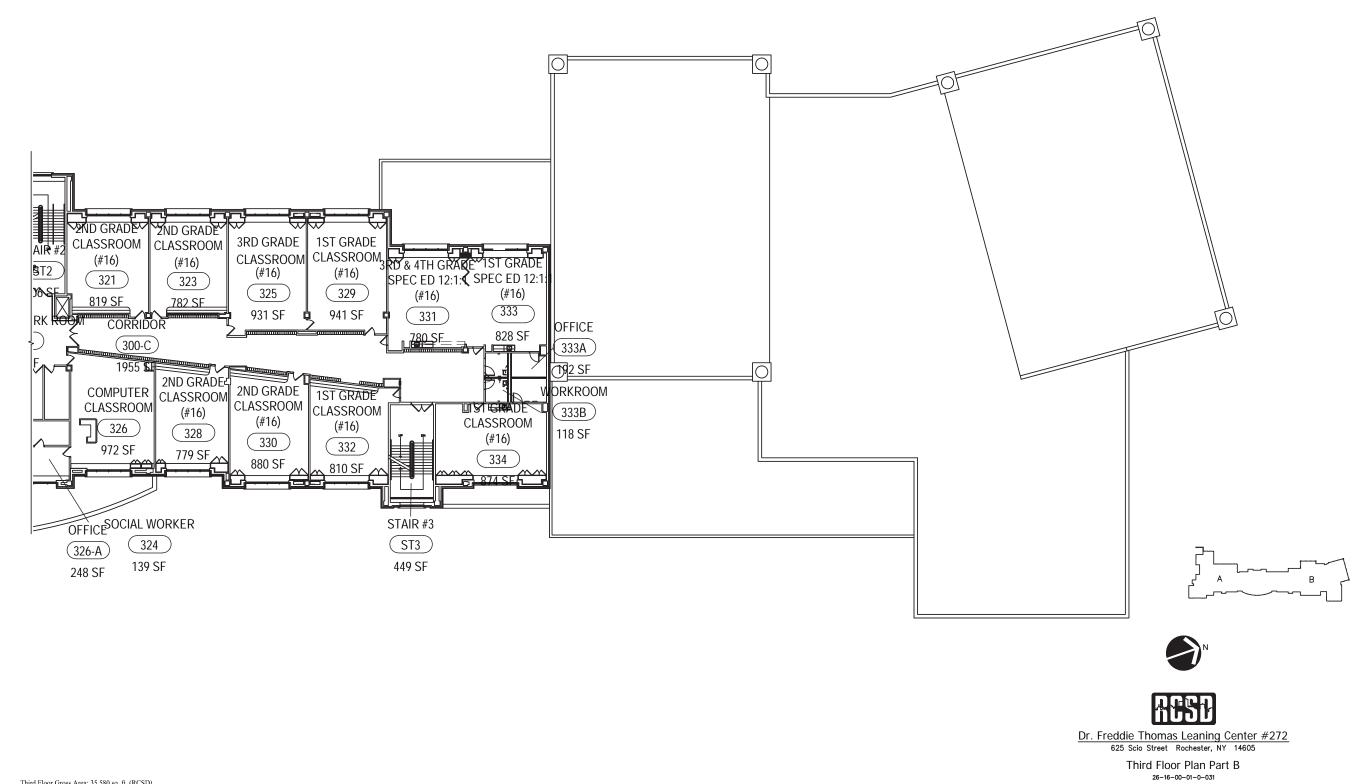
## RESD

Dr. Freddie Thomas Leaning Center #272 625 Scio Street Rochester, NY 14605

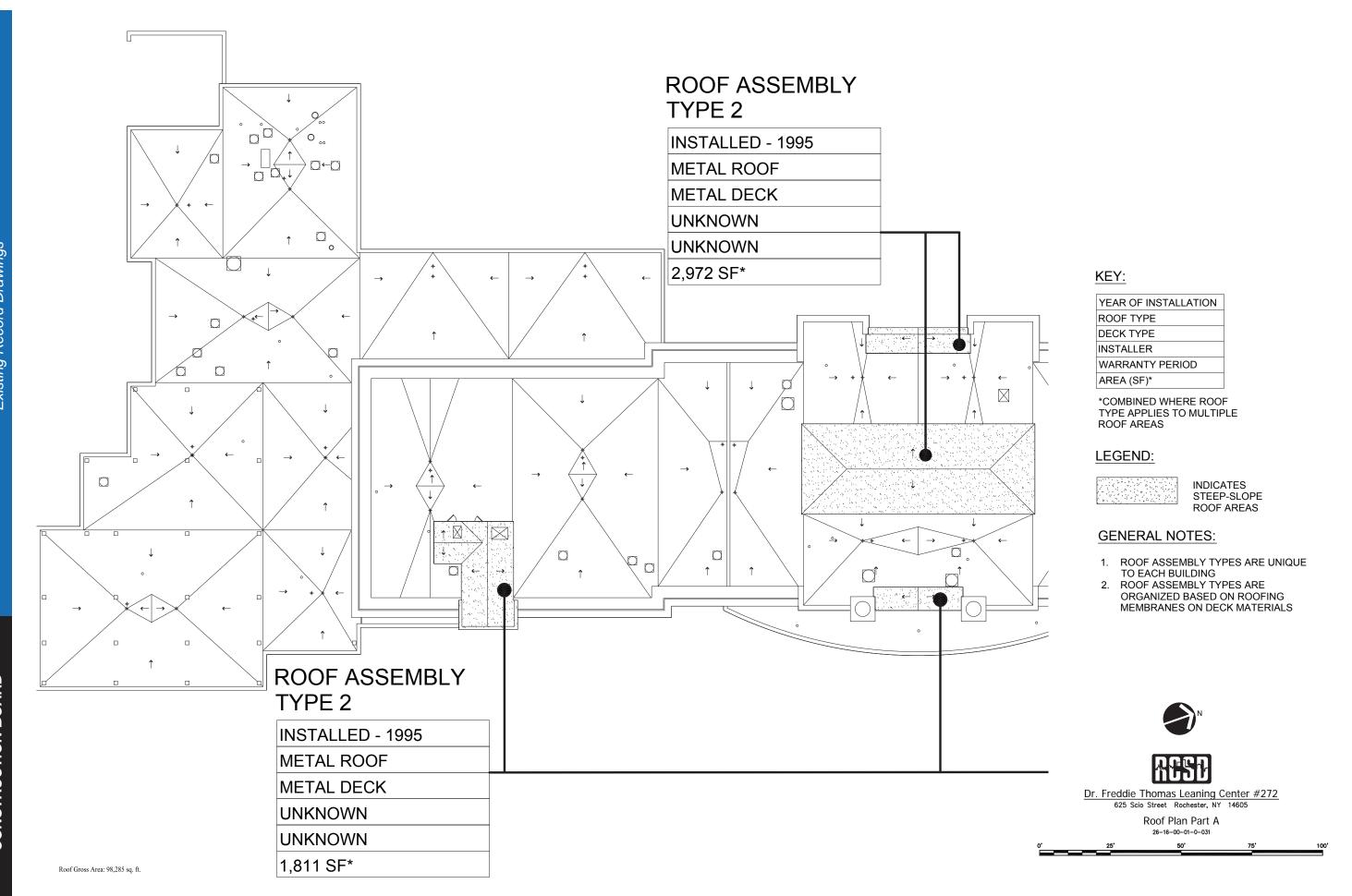
> Third Floor Plan Part A 26-16-00-01-0-031

25' 50' 75' 100'

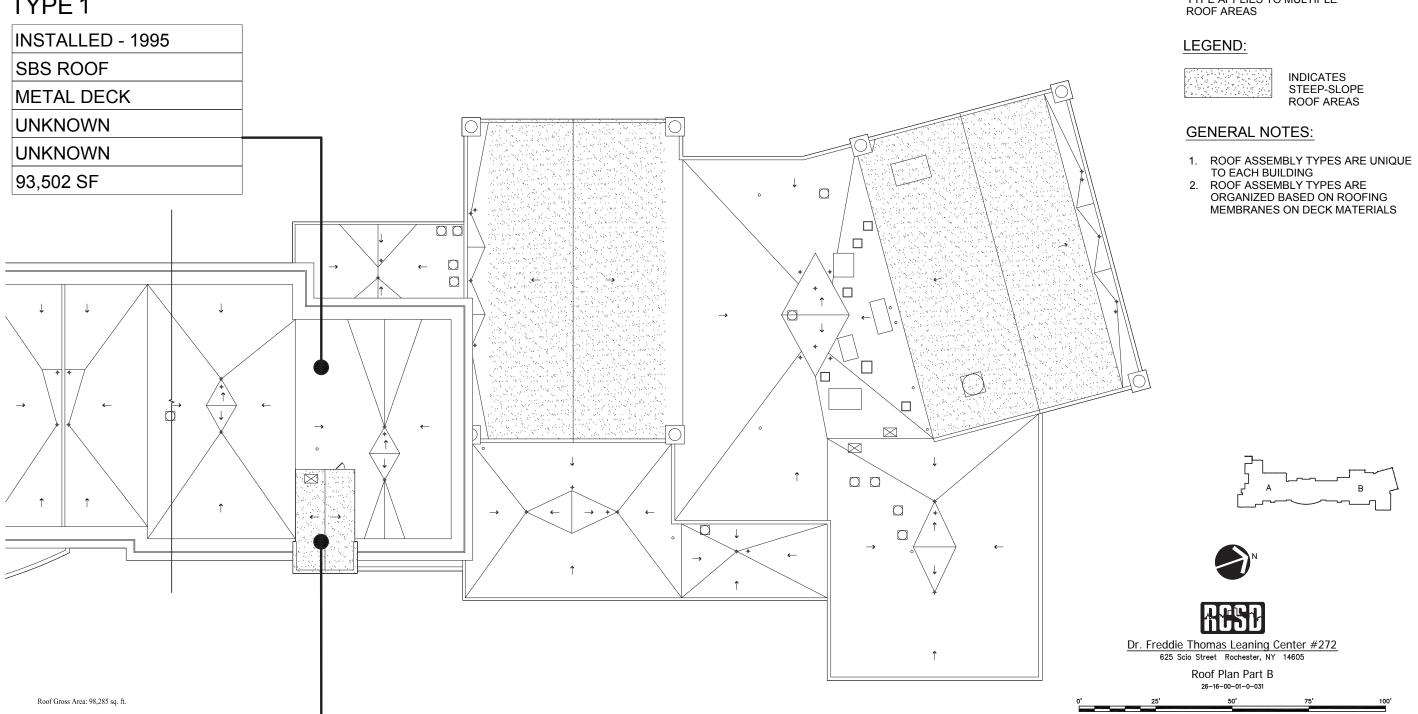
Third Floor Gross Area: 35,580 sq. ft. (RCSD)



Third Floor Gross Area: 35,580 sq. ft. (RCSD)



### **ROOF ASSEMBLY** TYPE 1



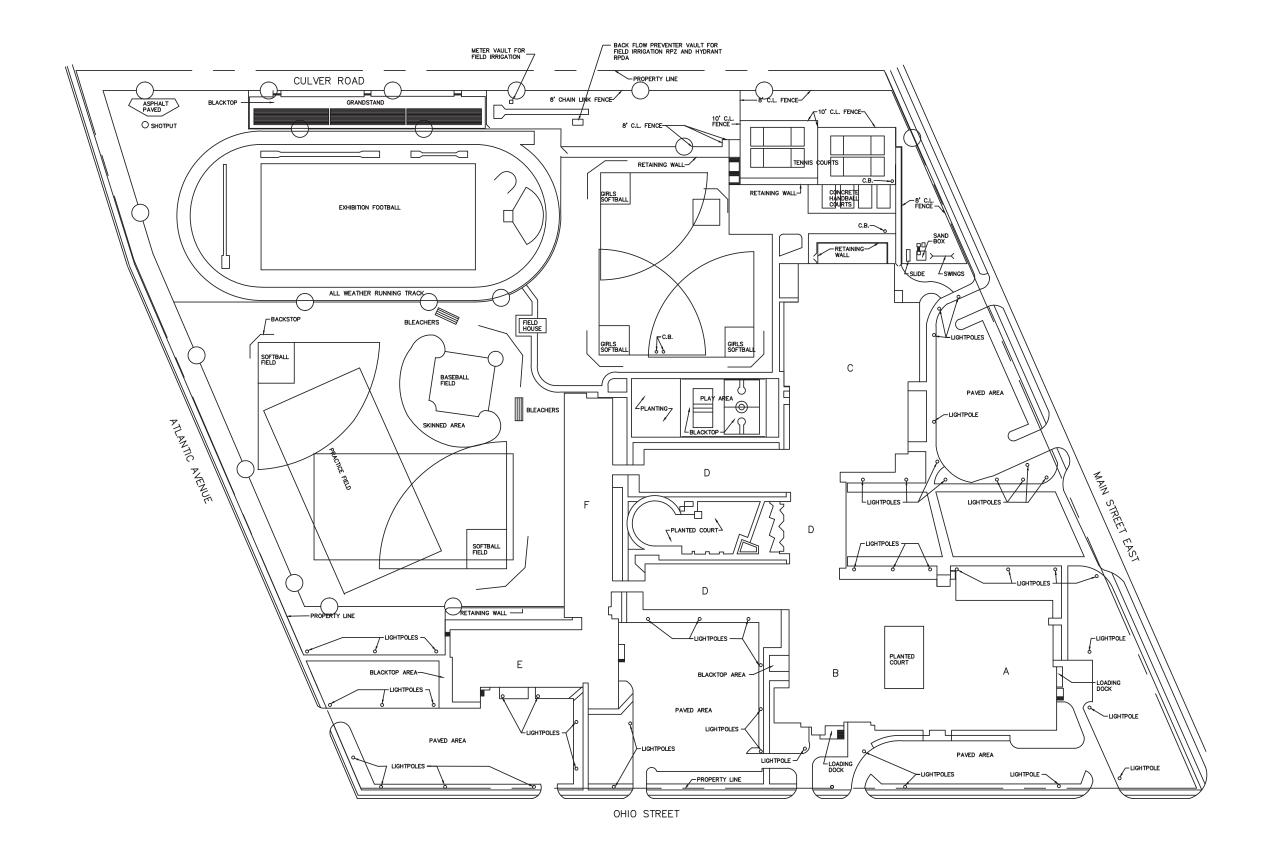
KEY:

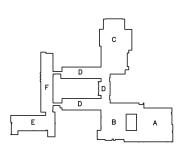
YEAR OF INSTALLATION ROOF TYPE DECK TYPE INSTALLER WARRANTY PERIOD AREA (SF)\*

\*\*COMBINED WHERE ROOF TYPE APPLIES TO MULTIPLE ROOF AREAS







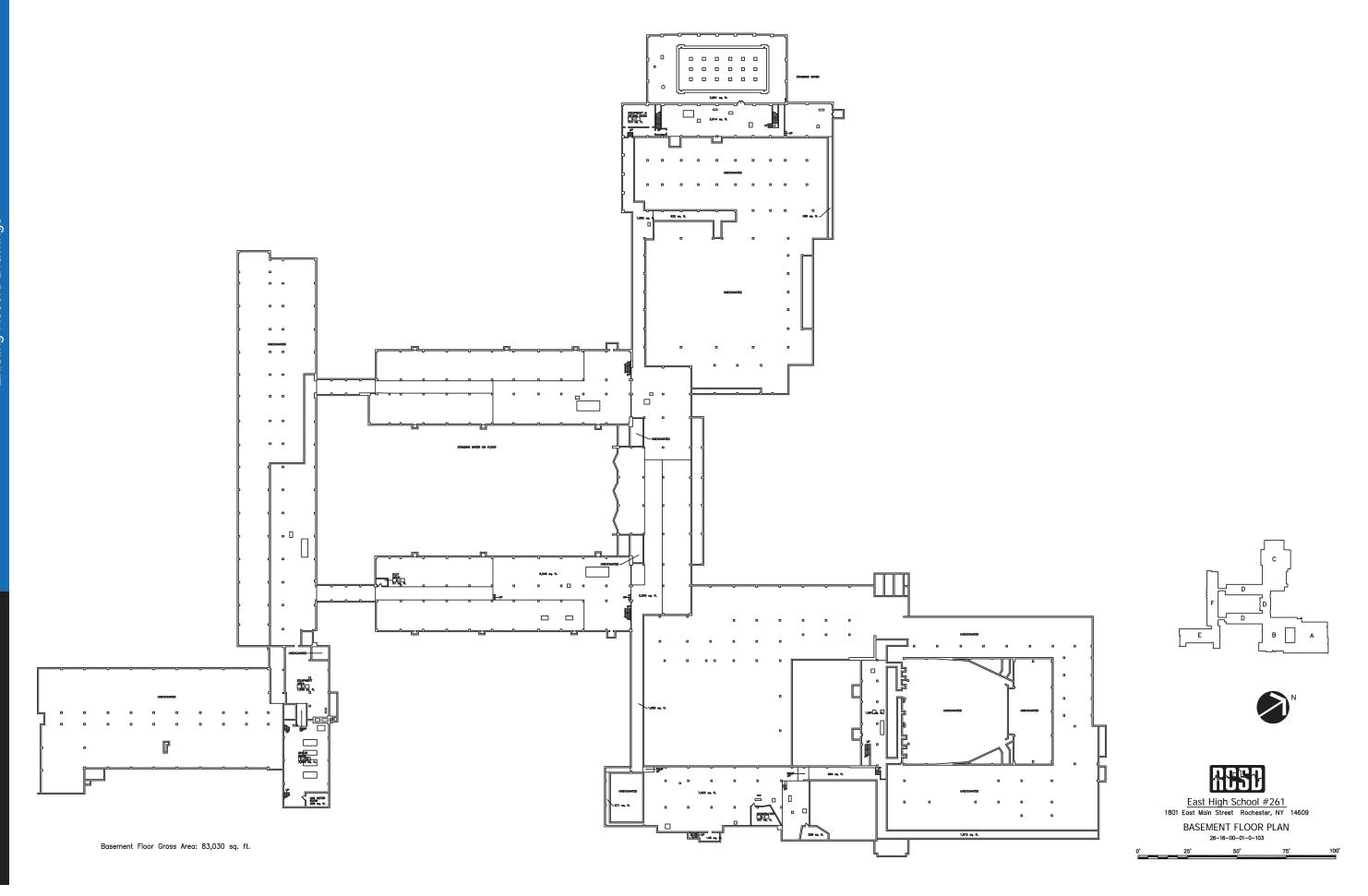


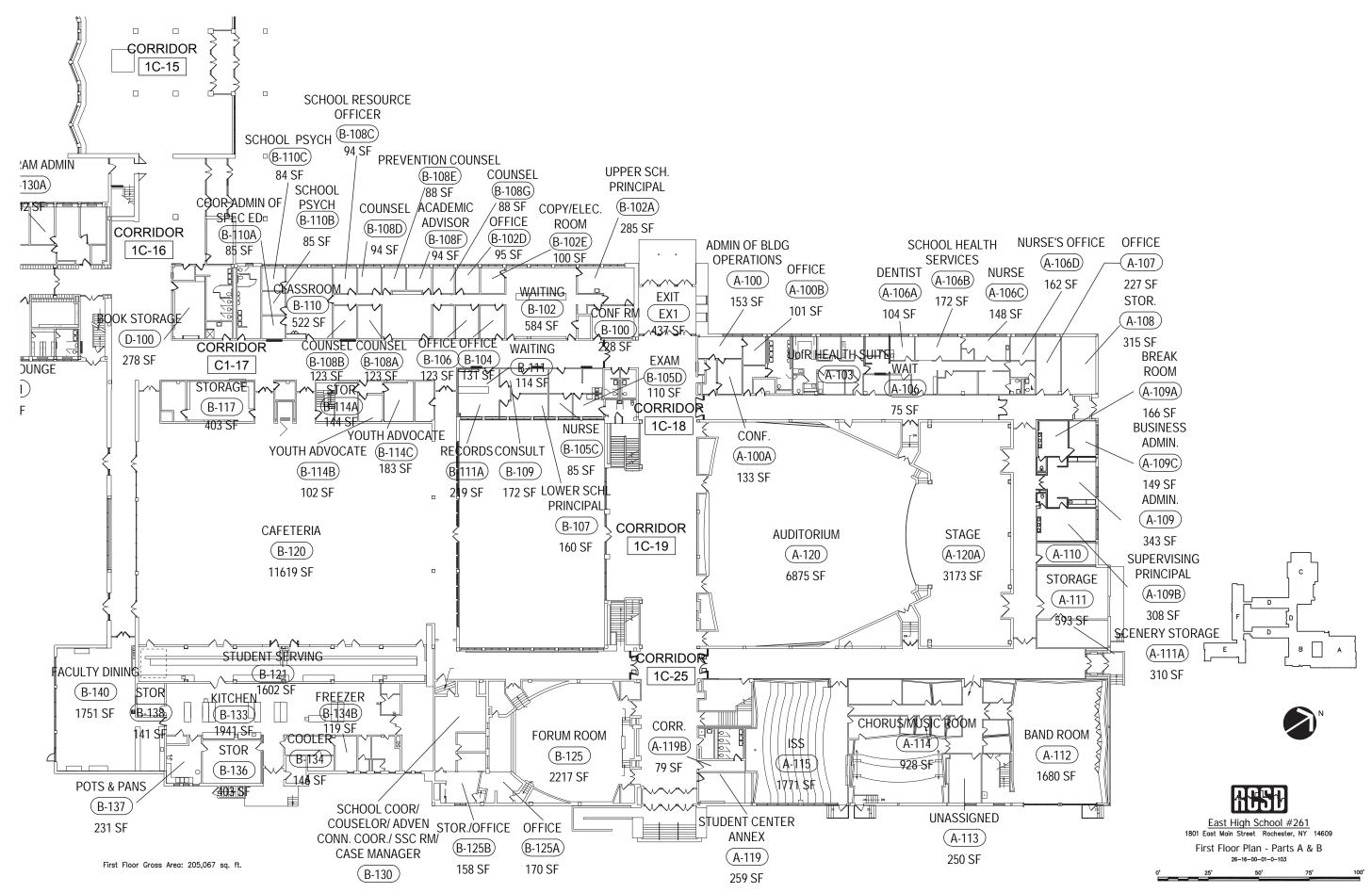


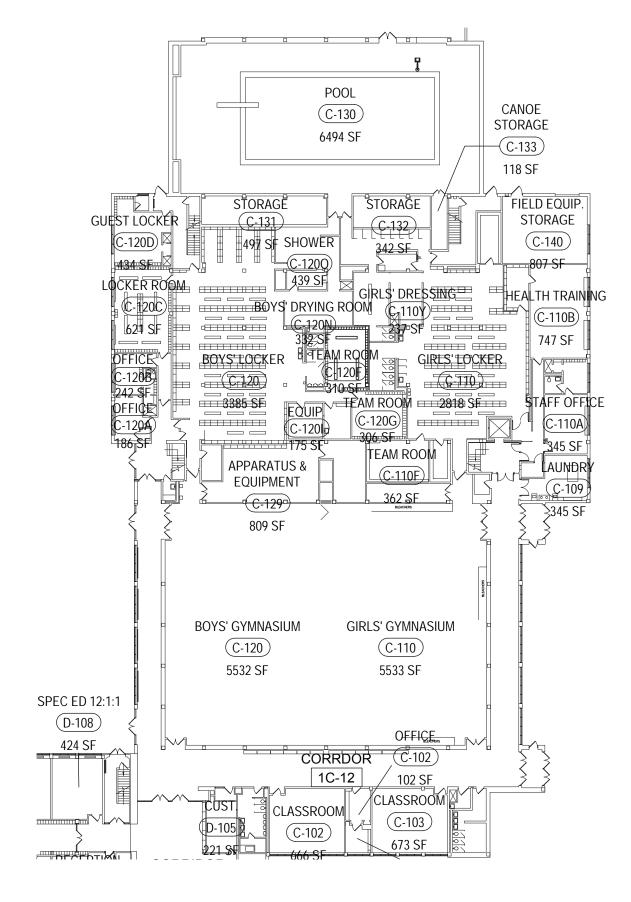


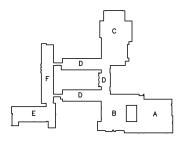
East High School #261
1801 East Main Street Rochester, NY 14609

Site Plan 26-16-00-01-0-103











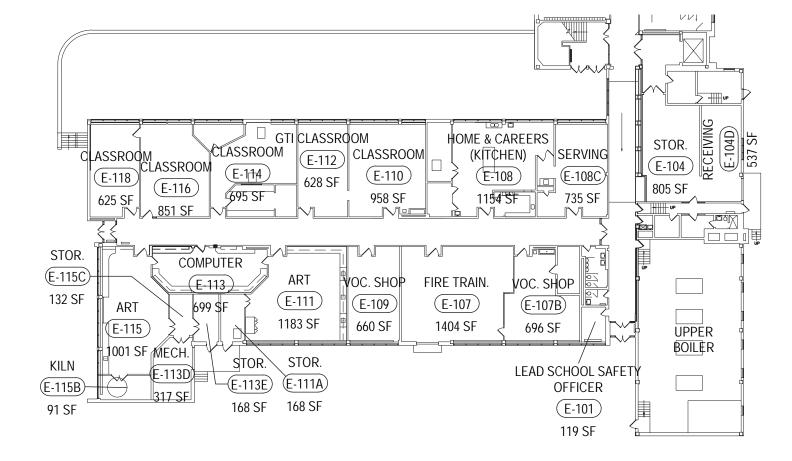


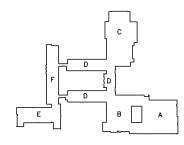
East High School #261

11 East Main Street Rochester, NY 14609

First Floor Plan - Parts C







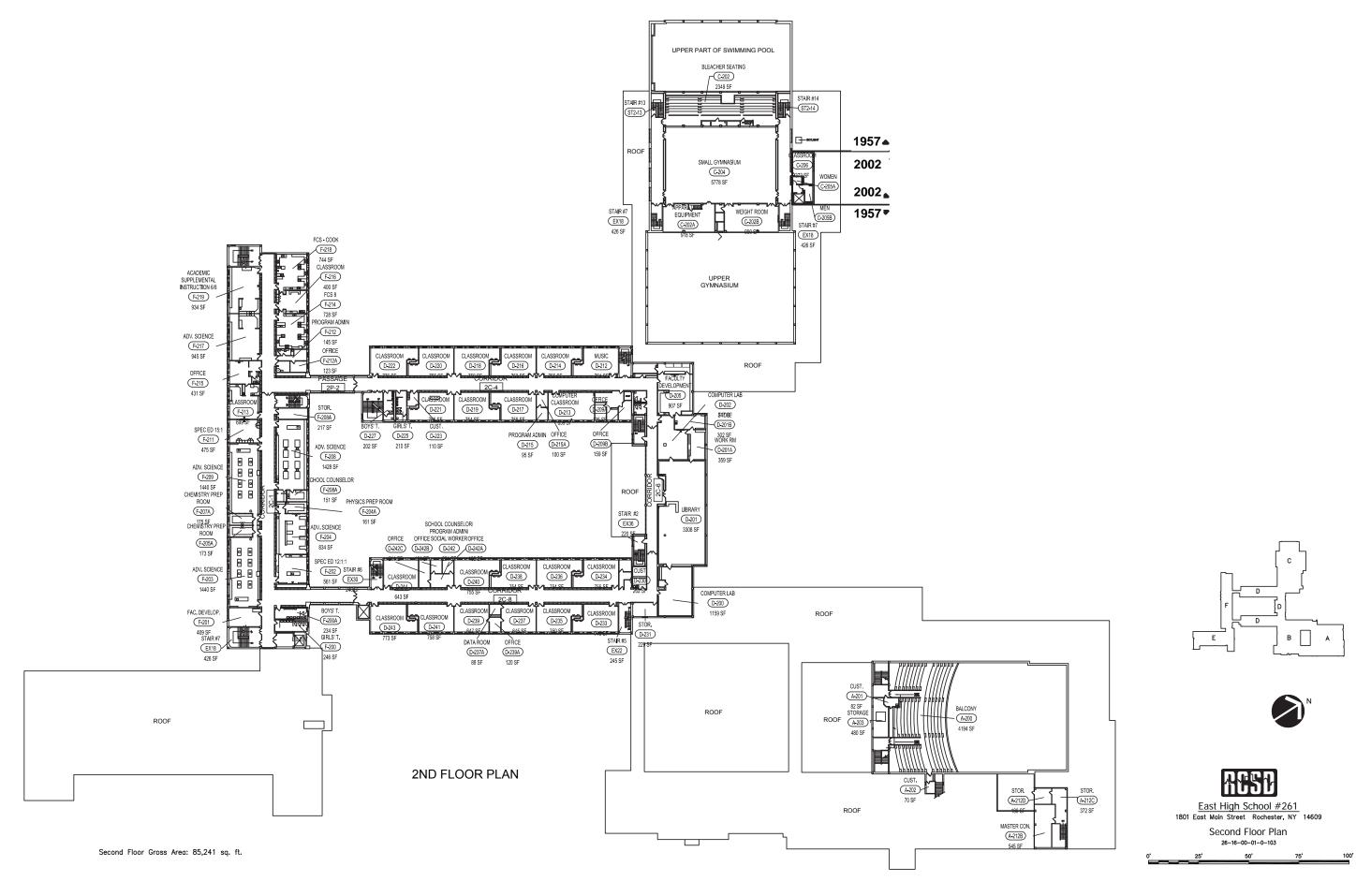


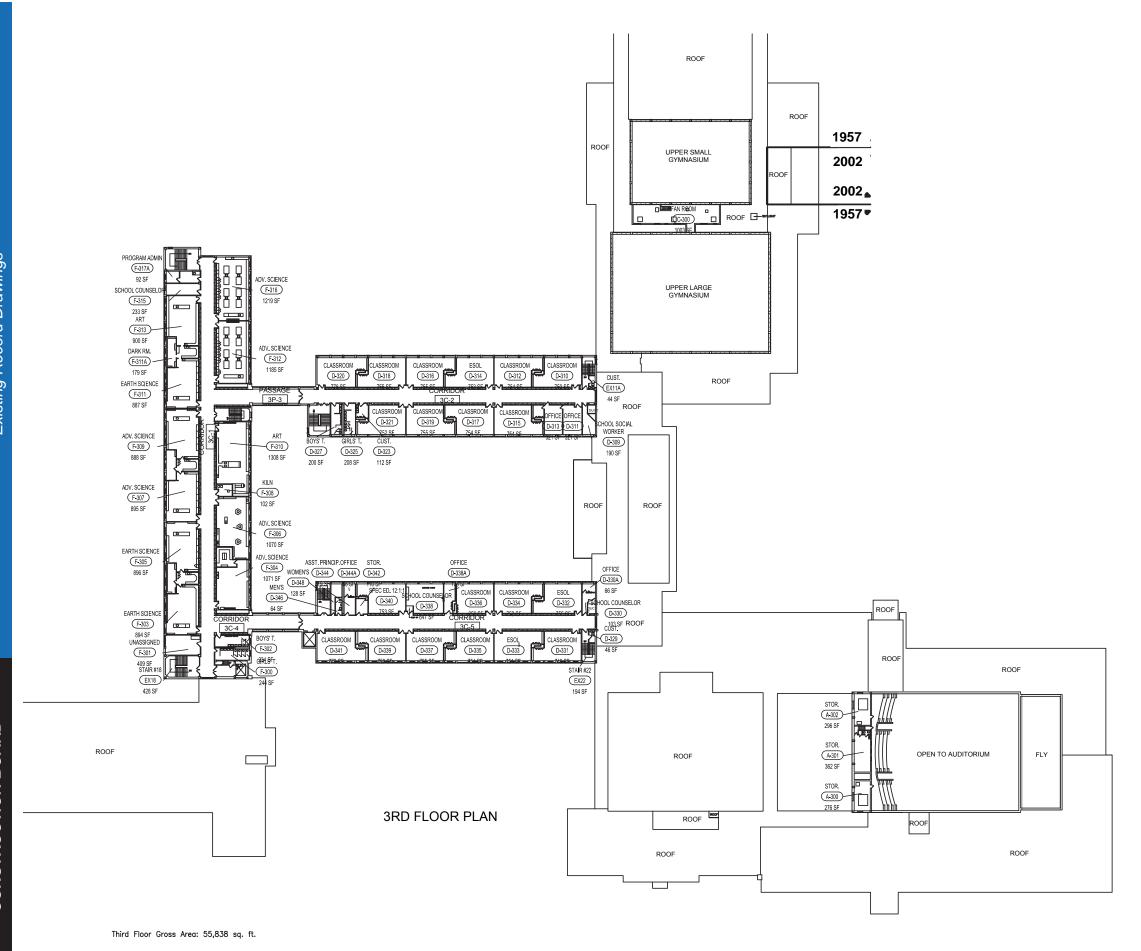


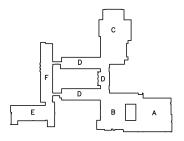
First Floor Plan - Parts E 26-16-00-01-0-103

25' 50' 75' 100'

First Floor Gross Area: 205,067 sq. ft.





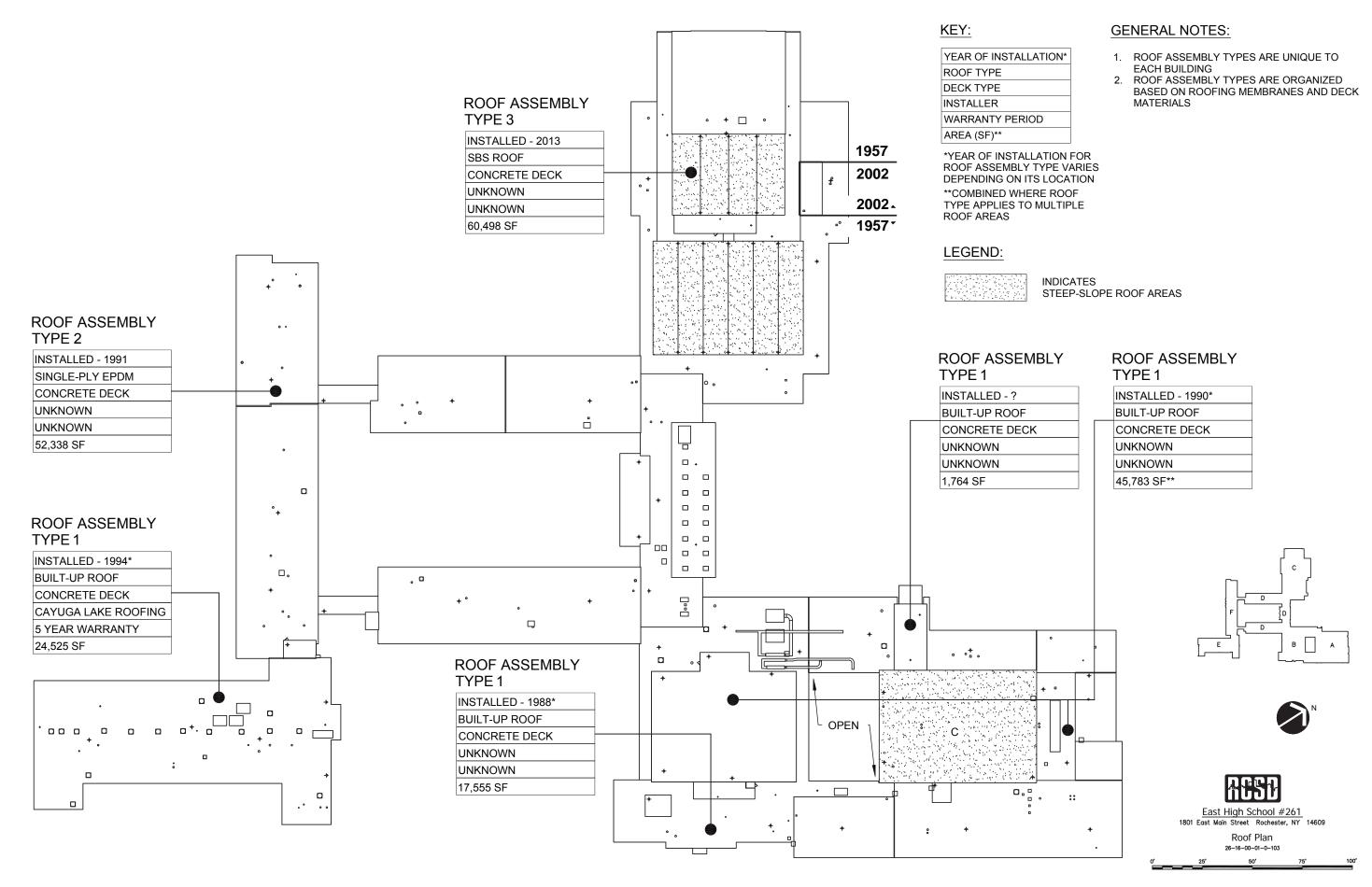


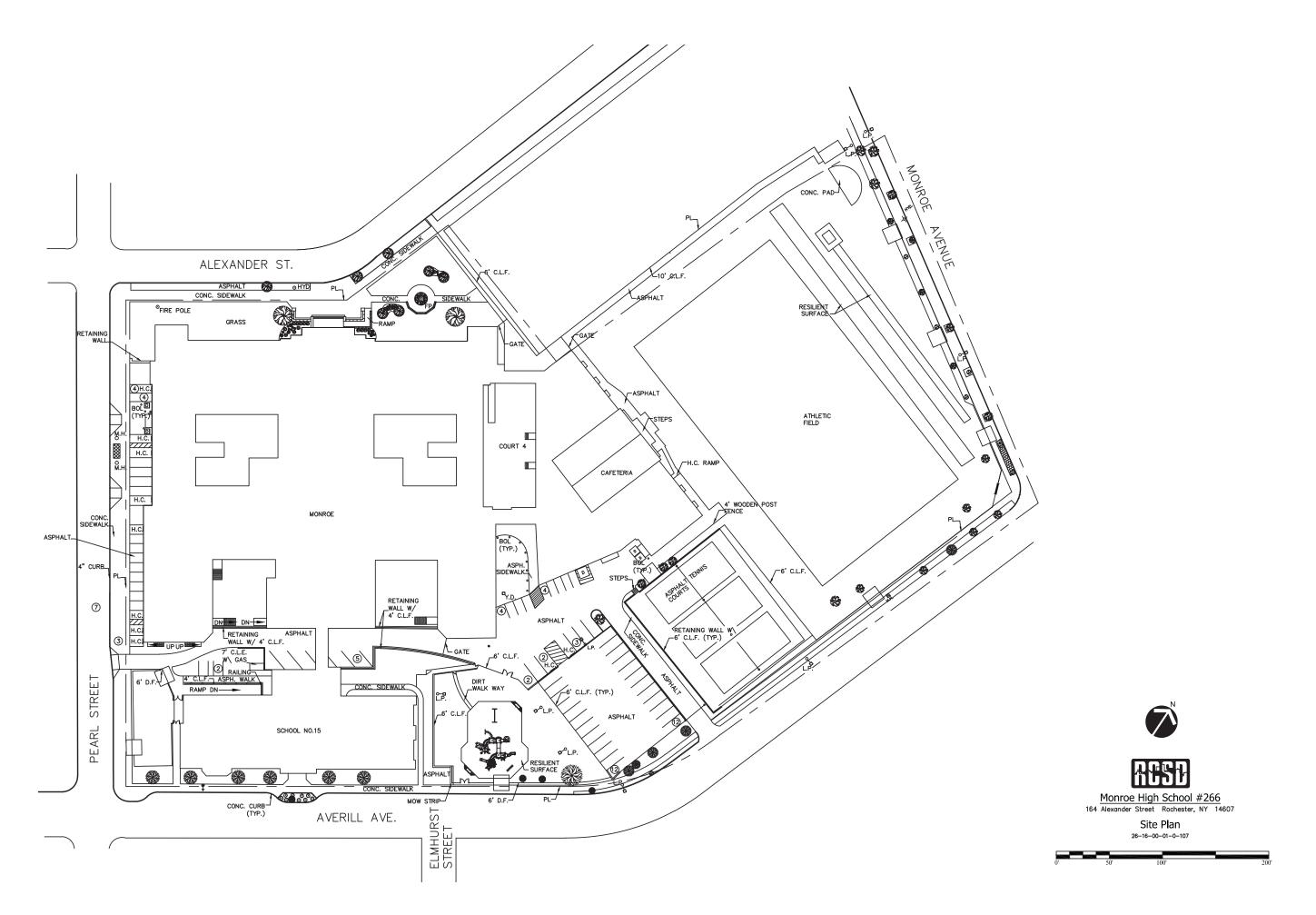


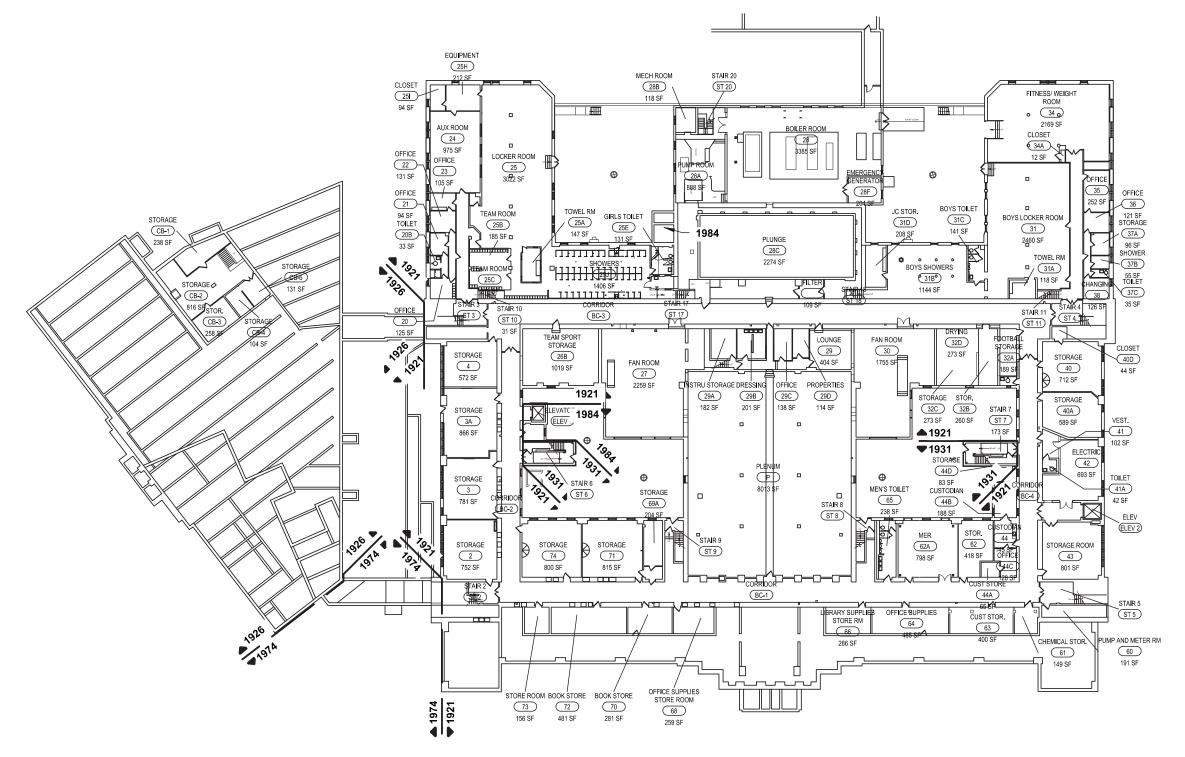


Third Floor Plan



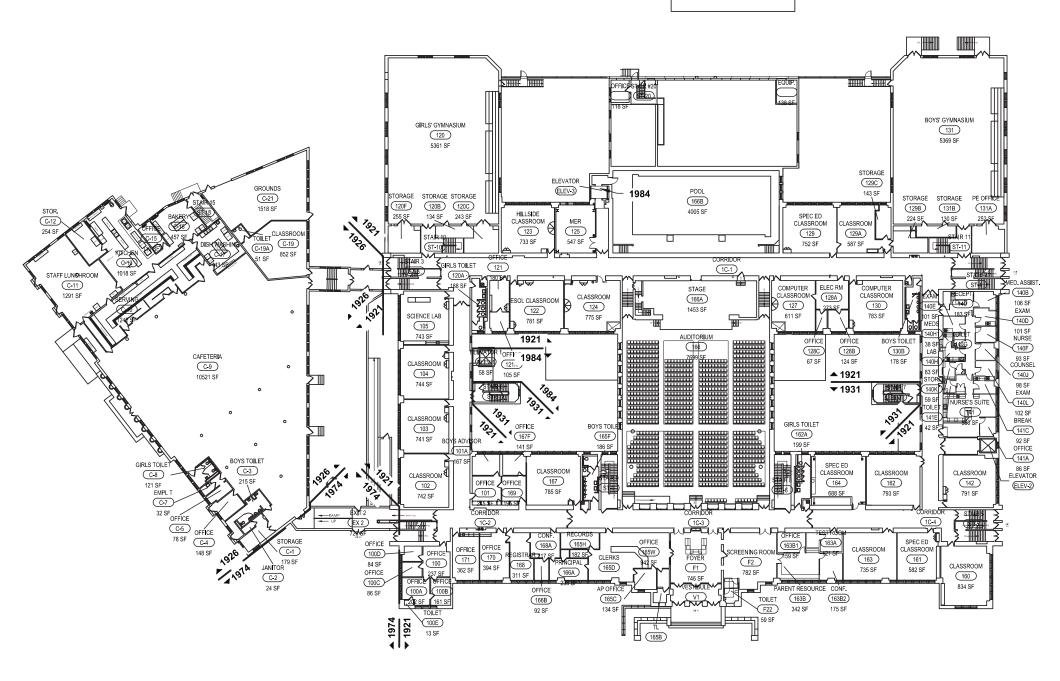






Basement Gross Area: 62,693 sq. ft.

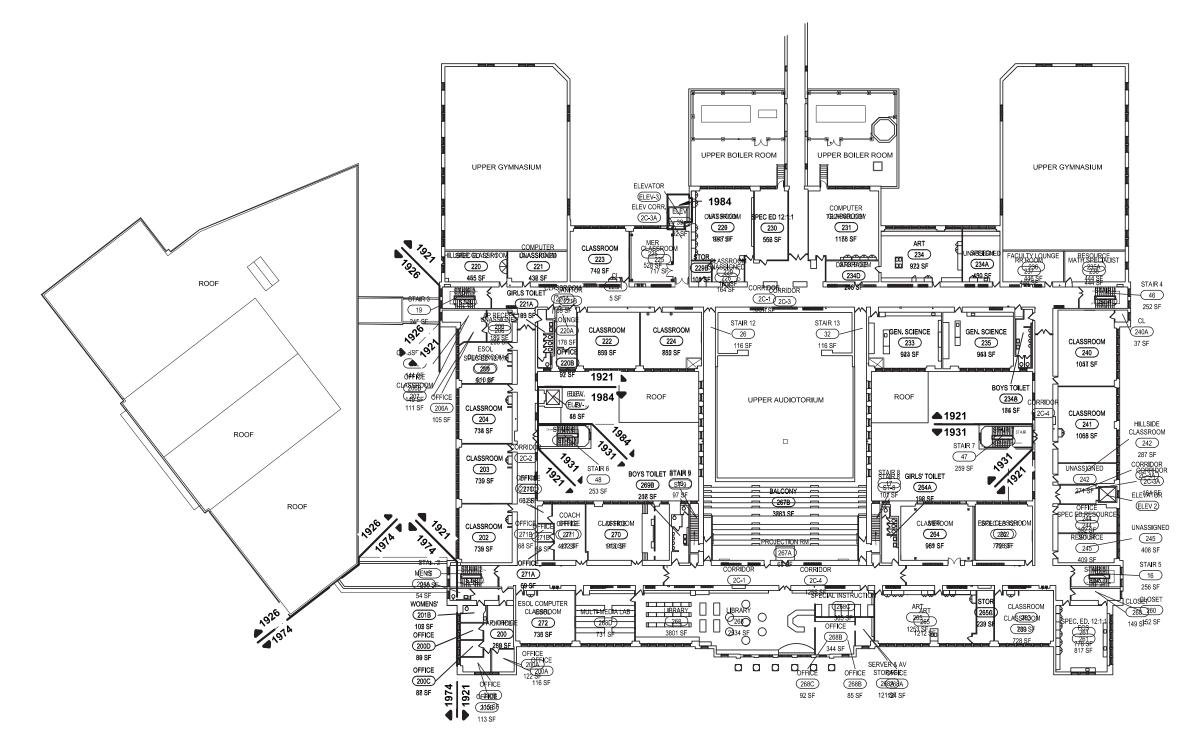








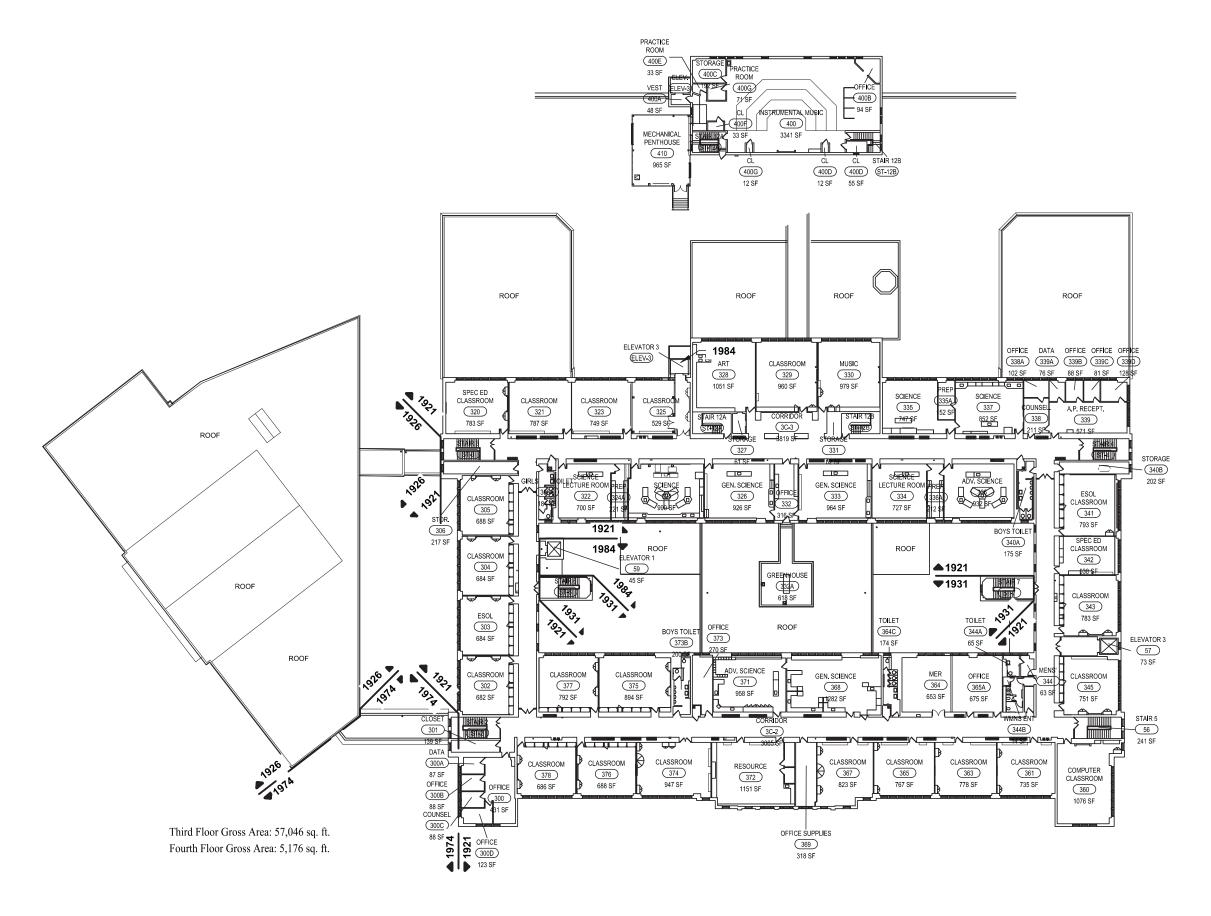
First Floor Gross Area: 93,483 sq. ft.





Second Floor Gross Area: 55,689 sq. ft.





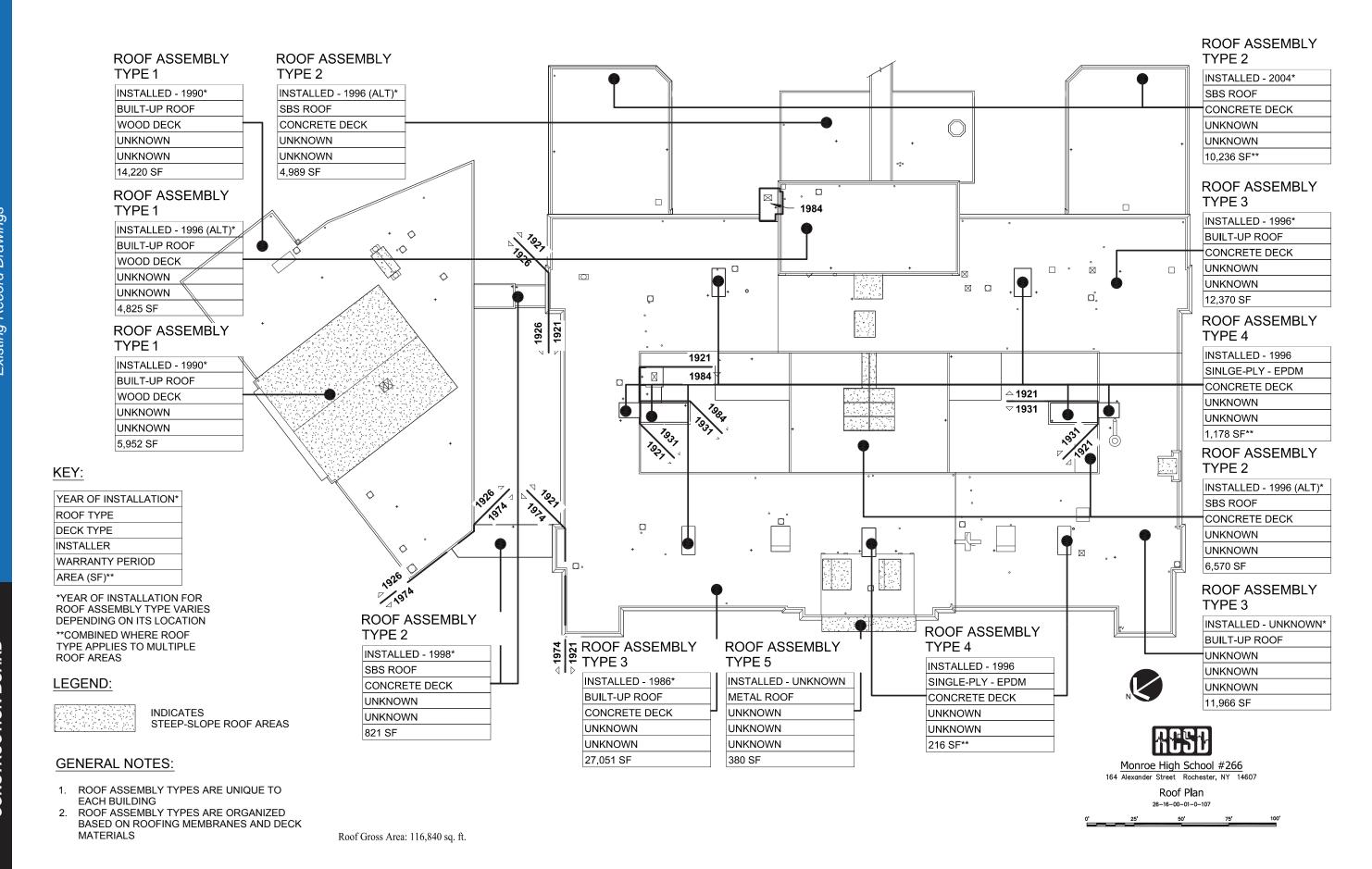


acso

Monroe High School #266

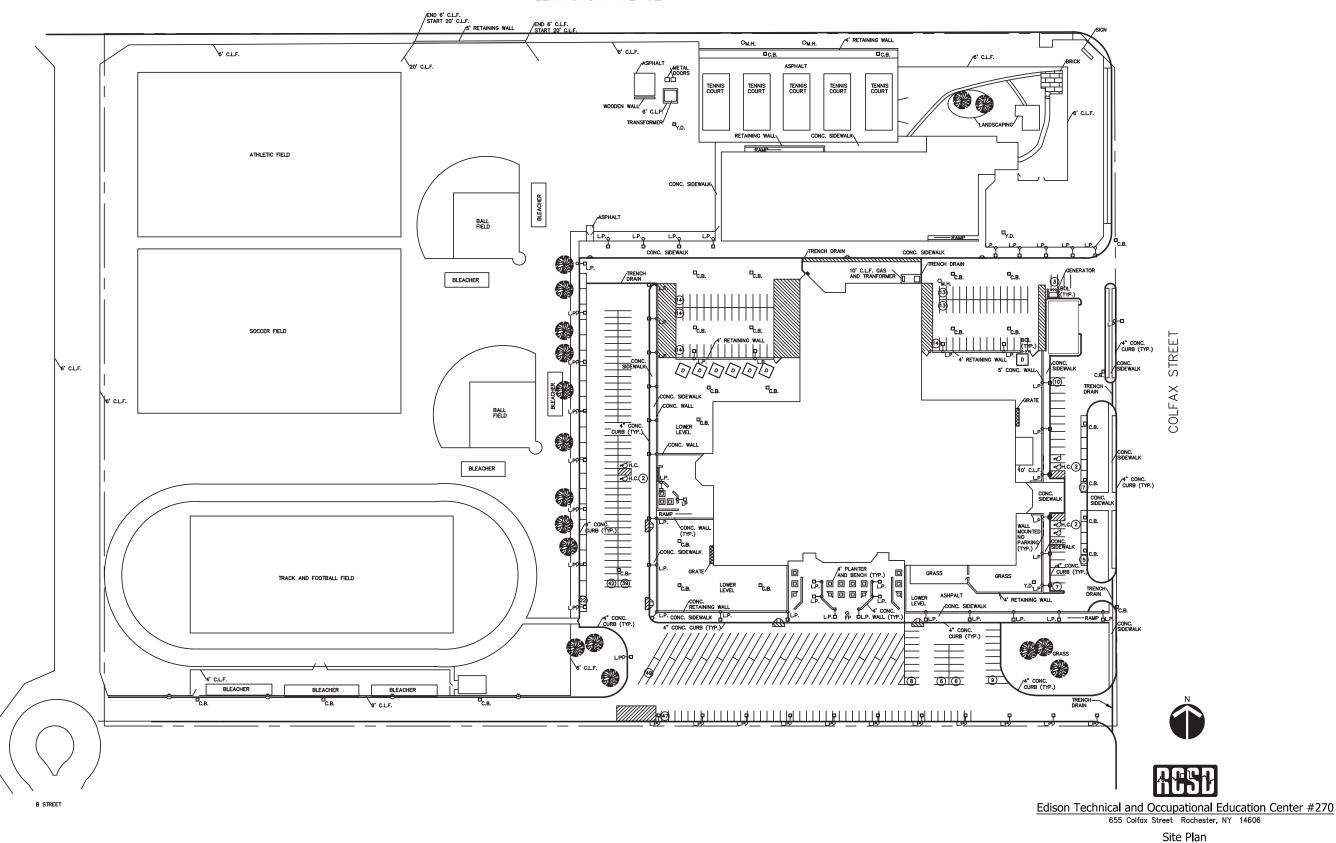
164 Alexander Street Rochester, NY 14607

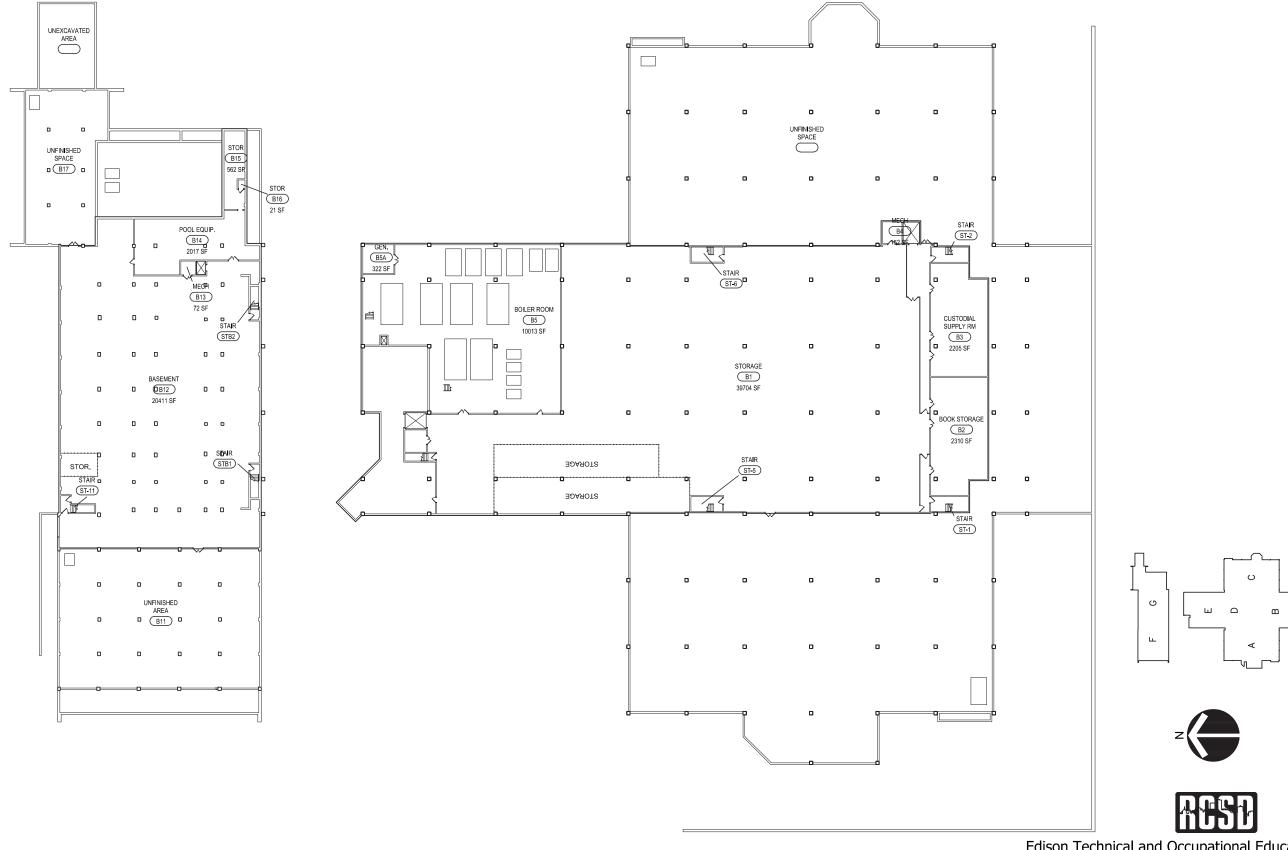
Third & Fourth Floor Plan



26-16-00-01-0-111

### LEXINGTON AVENUE

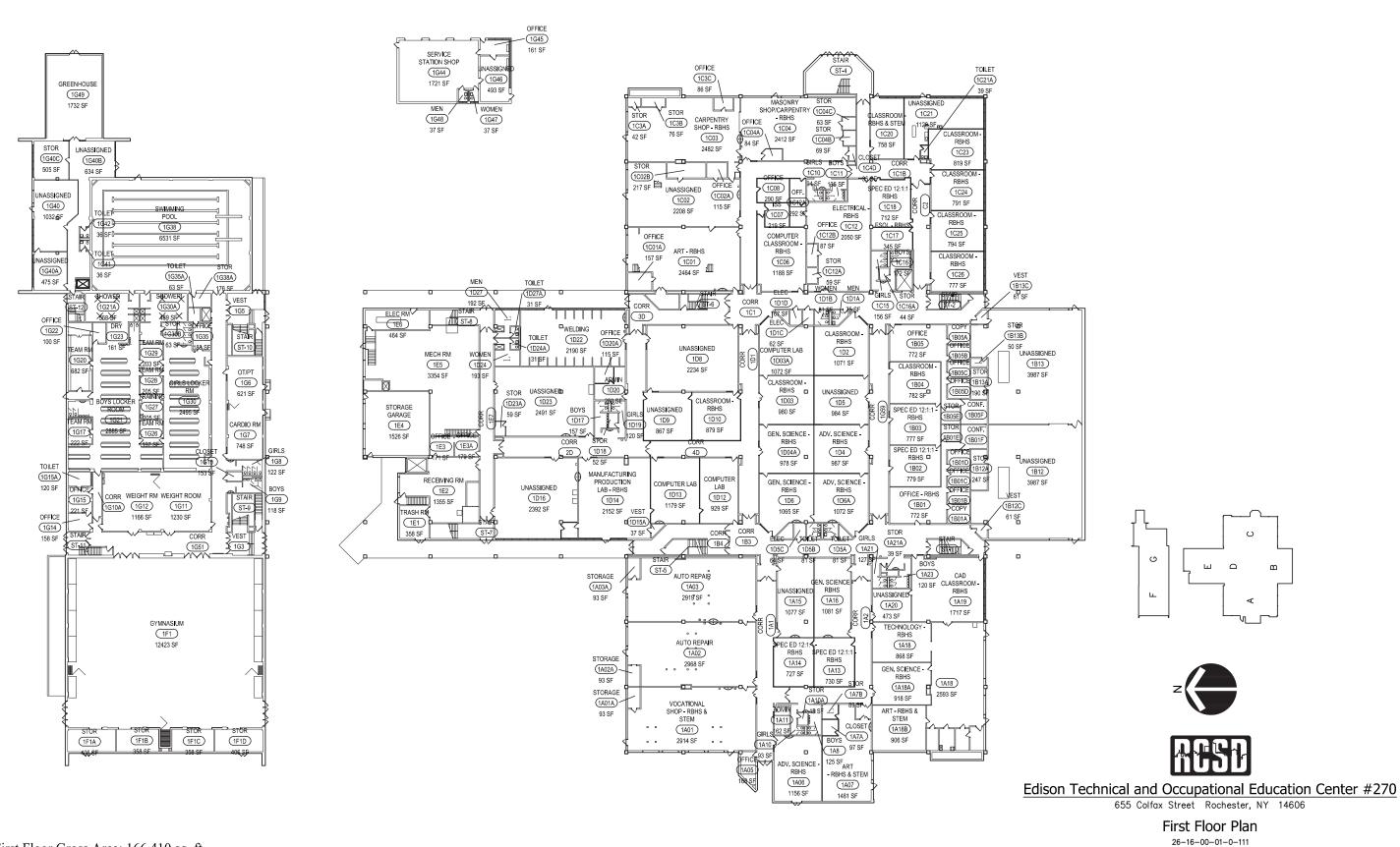




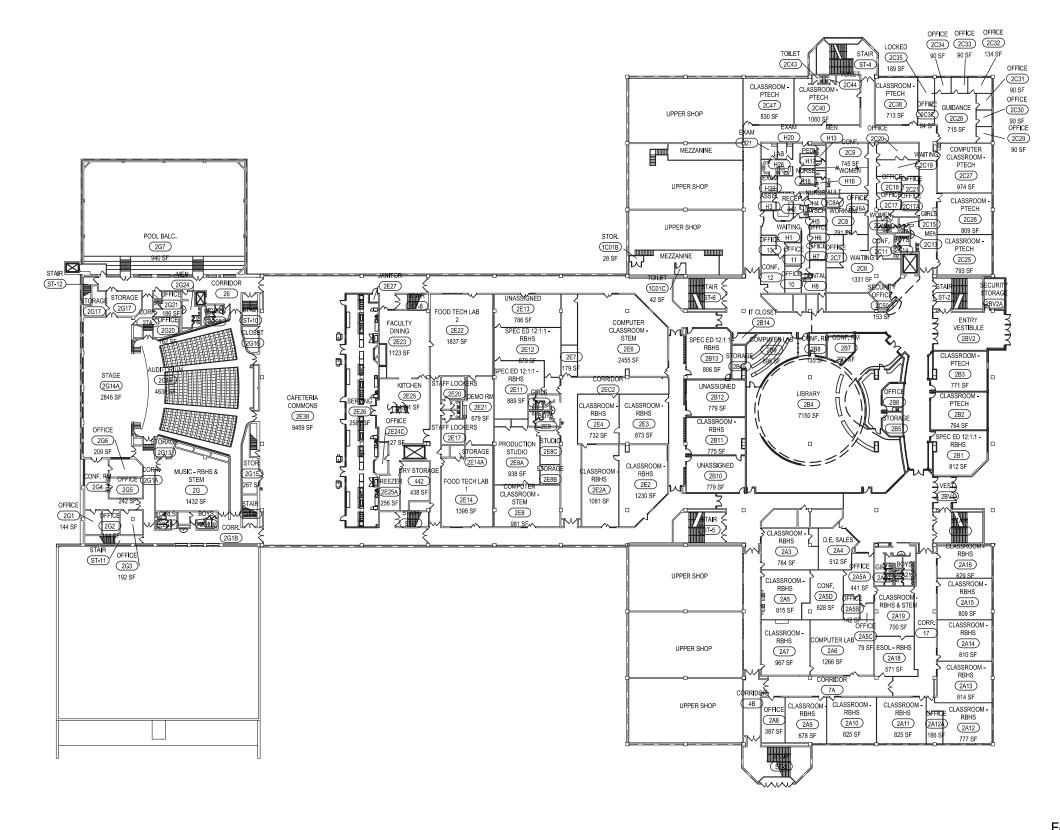
Edison Technical and Occupational Education Center #270

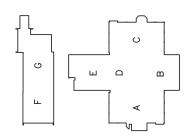
655 Colfax Street Rochester, NY 14606

Basement Plan 26-16-00-01-0-111



First Floor Gross Area: 166,410 sq. ft. Transportable Gross Area: 2,815 sq. ft.









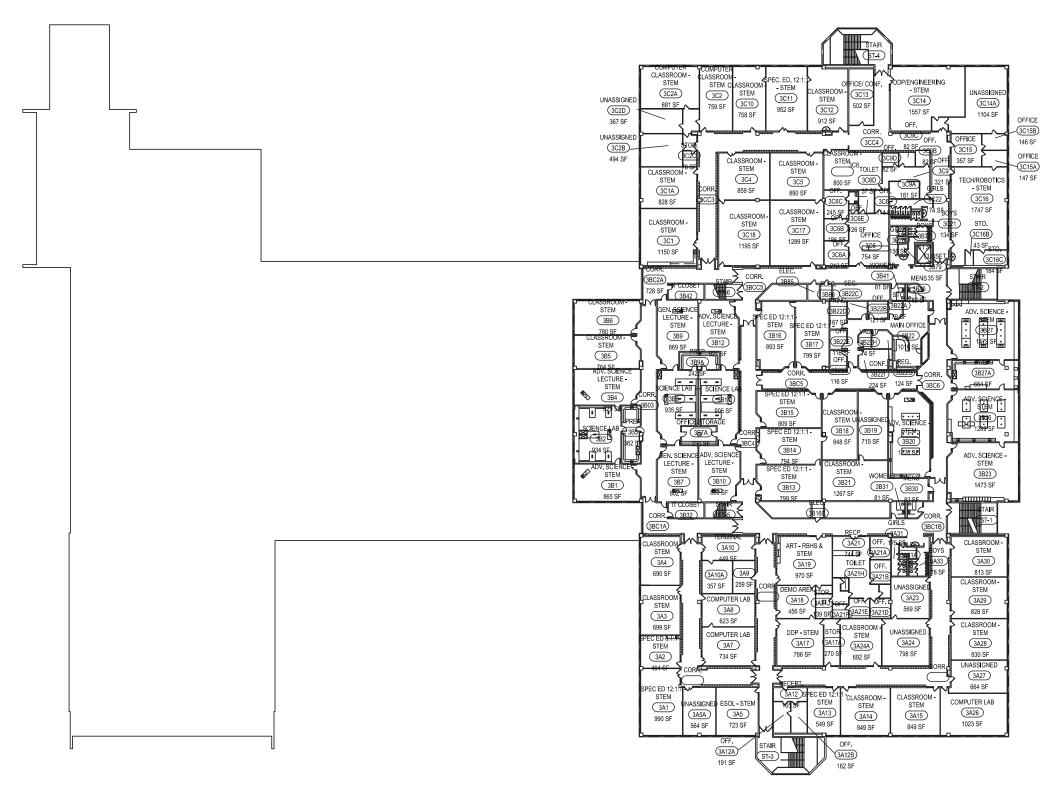
Edison Technical and Occupational Education Center #270

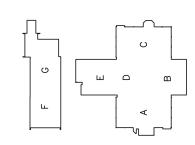
655 Colfax Street Rochester, NY 14606

Second Floor Plan

26-16-00-01-0-111









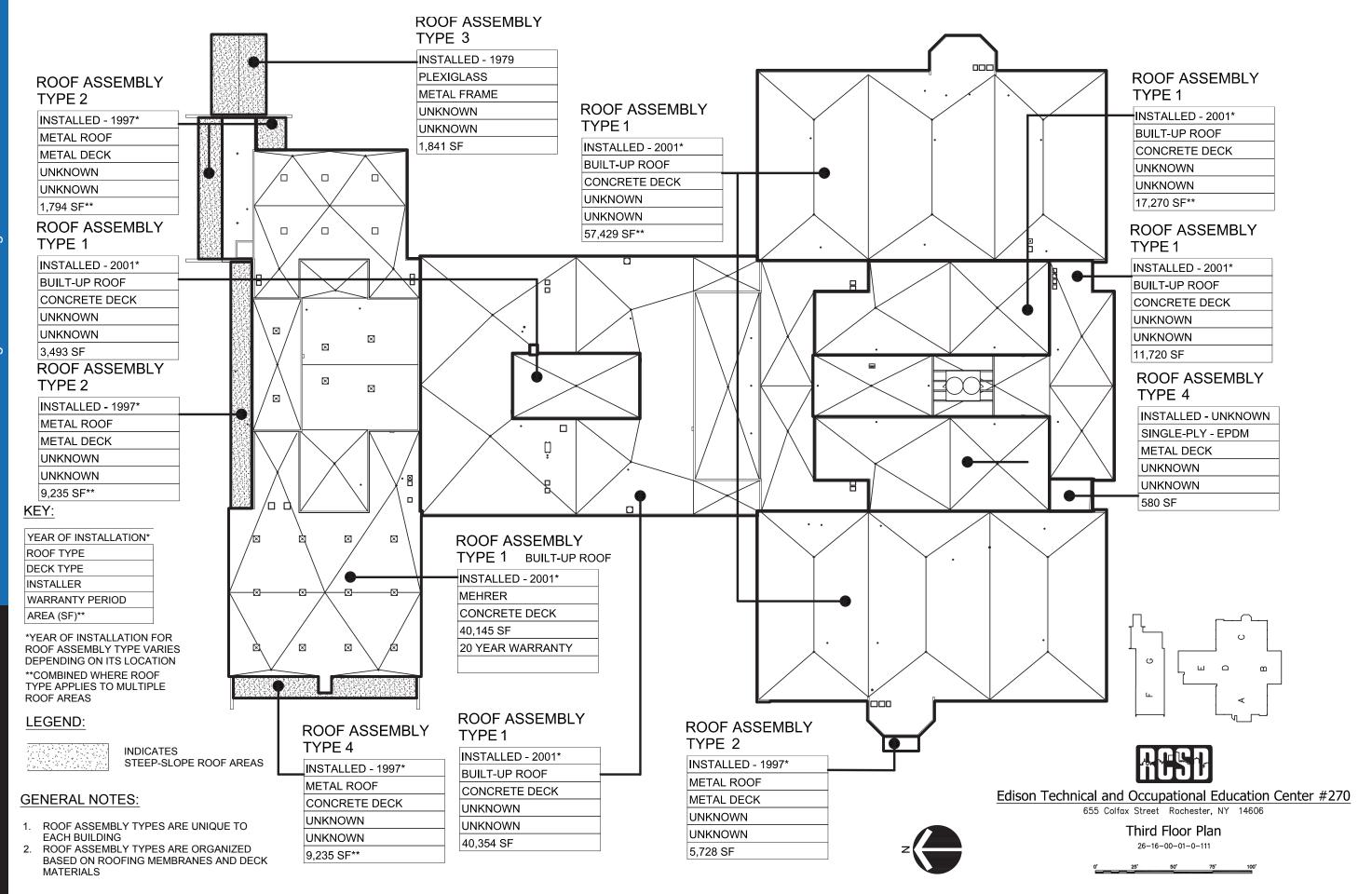


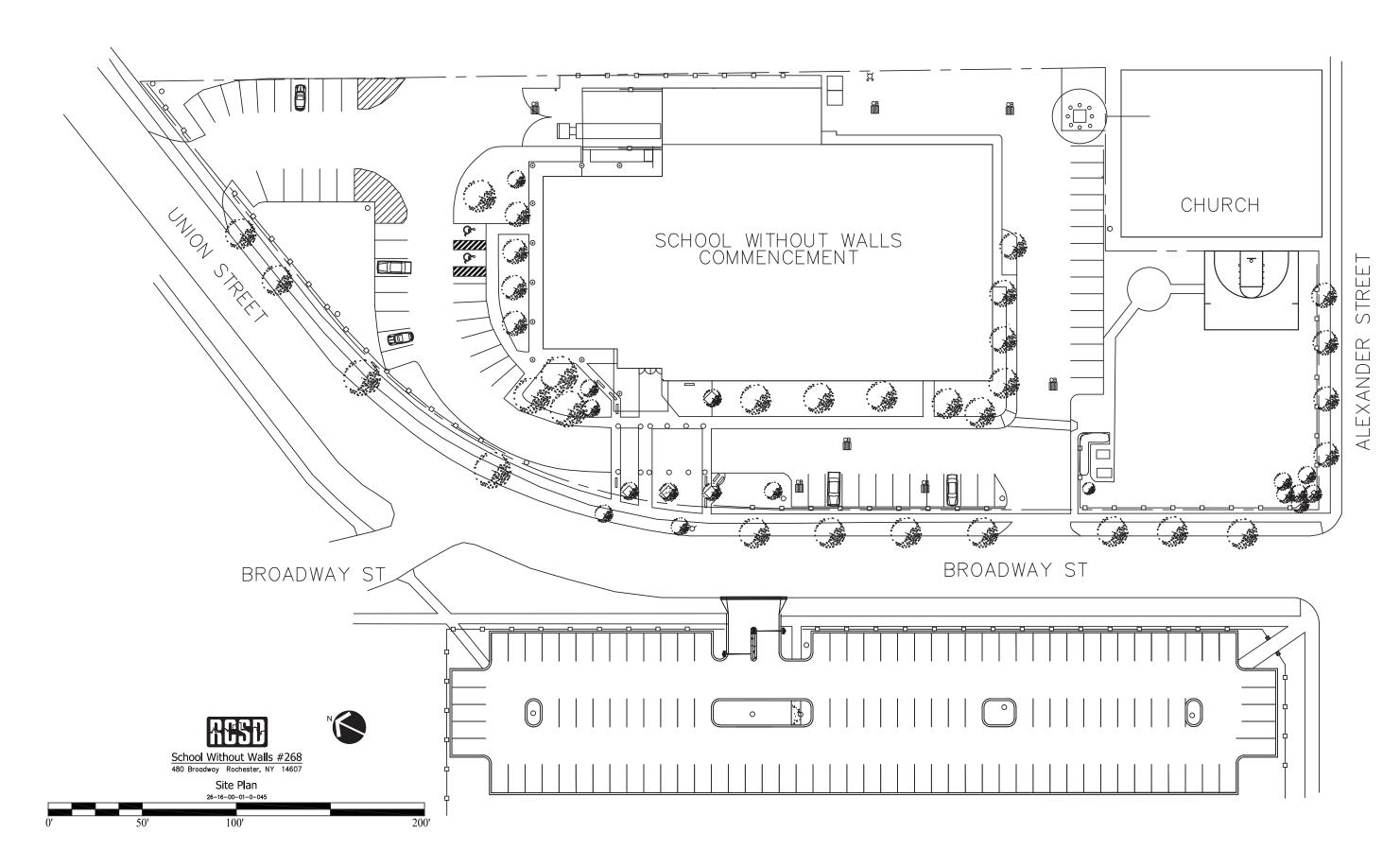
Edison Technical and Occupational Education Center #270

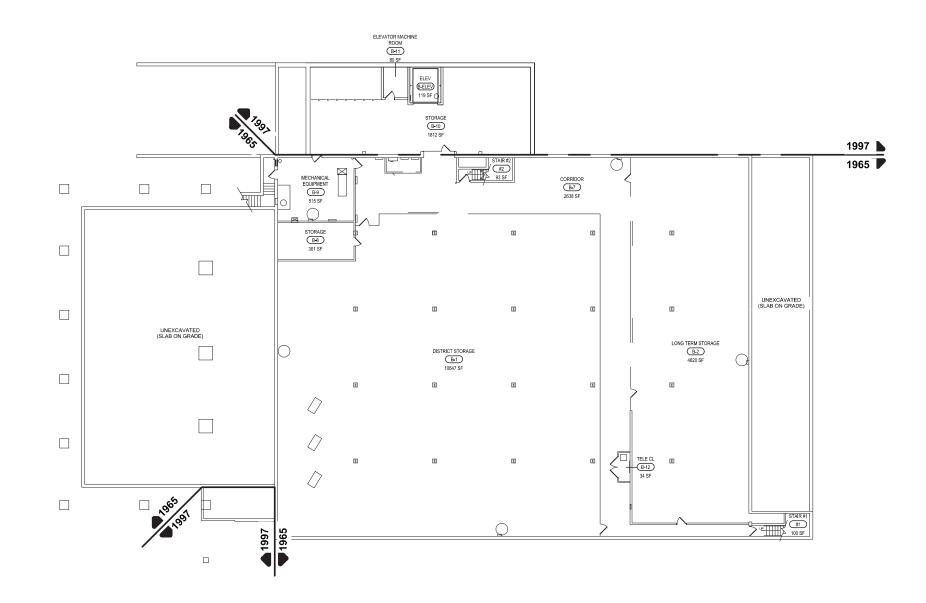
655 Colfax Street Rochester, NY 14606

Third Floor Plan

25' 50' 75' 100'







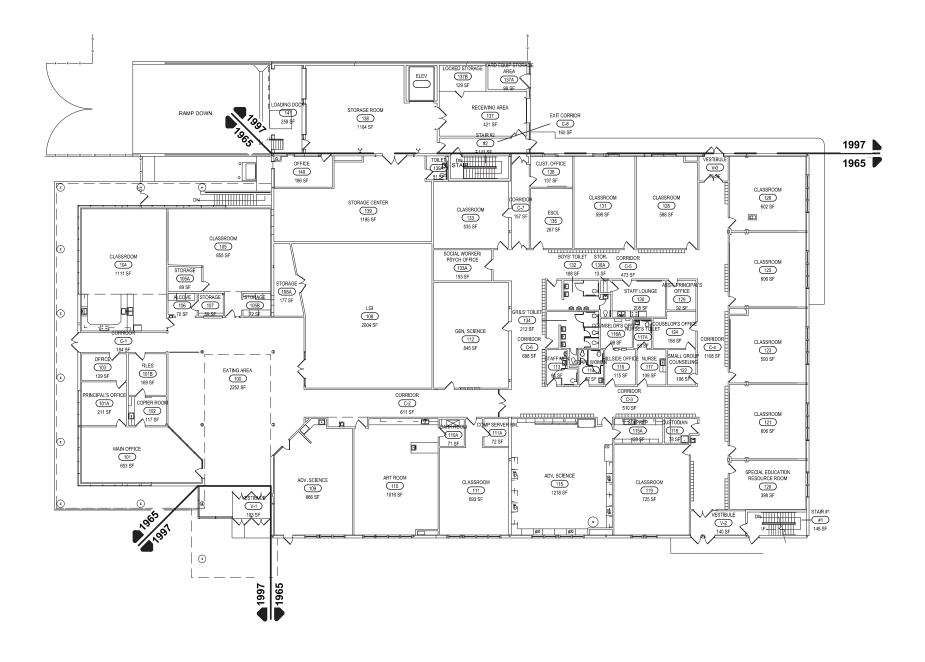


School Without Walls #268 480 Broadway Rochester, NY 14607

> Basement Plan 26-16-00-01-0-045

0' 25' 50' 75' 100'

Basement Gross Area: 22,017 sq. ft.

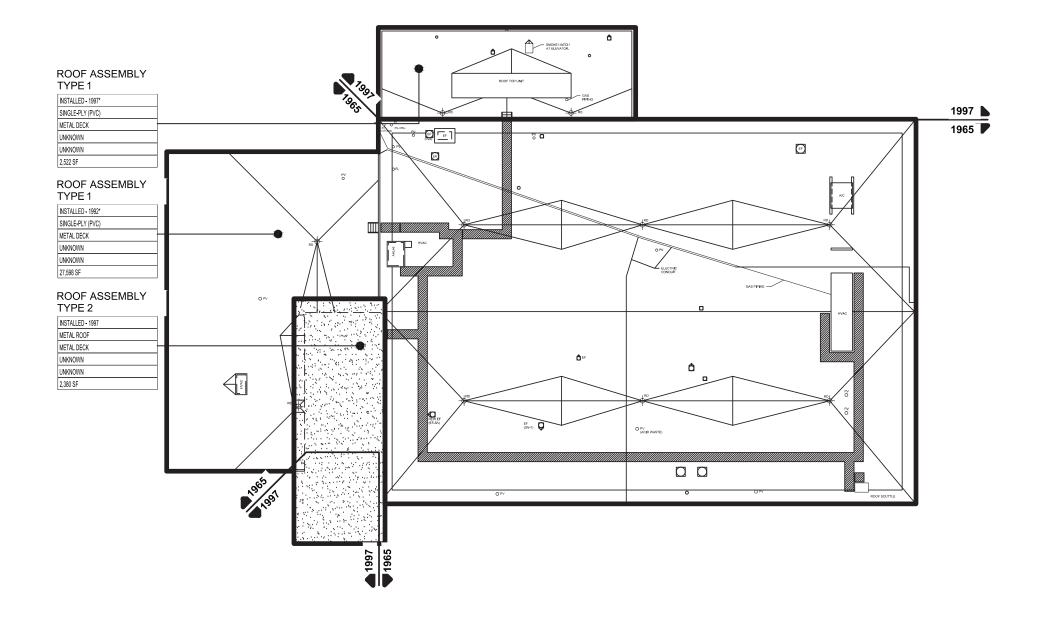




School Without Walls #268 480 Broadway Rochester, NY 14607

First Floor Plan 26-16-00-01-0-045

25' 50' 75'



## KEY:

YEAR OF INSTALLATION*
ROOF TYPE
DECK TYPE
INSTALLER
WARRANTY PERIOD
AREA (SF)

\*YEAR OF INSTALLATION FOR ROOF ASSEMBLY TYPE VARIES DEPENDING ON ITS LOCATION

## LEGEND:

INDICATES STEEP-SLOPE ROOF AREAS

## **GENERAL NOTES:**

- ROOF ASSEMBLY TYPES ARE UNIQUE TO EACH BUILDING
   ROOF ASSEMBLY TYPES ARE ORGANIZED BASED ON ROOFING MEMBRANES AND DECK MATERIALS



School Without Walls #268 480 Broadway Rochester, NY 14607

Roof Plan

26-16-00-01-0-045

Roof Gross Area: 32,499 sq. ft.

RCSD Facility Name:	#001 - 85 Hillside Ave	enue	Date:	3/17/2016															
SED Building Name:	M. B. Anderson		Gross Bldg	44,815															
SED Building Number:	001		Area (sf): Site (acres):	7.82															
RCSD Trade Item	# RCSD Item Category	Action Item Name & Description	2015 \$ Estimated	Year Completed Priority	Priority 1	Priority 2	Priority 3	Frade breakdow SITE	n GC	PC	нс	EC	Sub-total	20% Design / Bid E	Bid Day Hard Cost	10% Construction	Total Hard Cost	20% Soft Cost To	otal Project Cost
Bldg #			Project Cost	rear completed Thomas						. •		20		Contingency	•	Contingency			
001 1 SITE 001	Misc. Bldg. Sys Site Imp./ Acquisition	Rehabilitate Asphalt Parking Lot and loading dock area including Asphalt Pavement Replacement, selective stone curb replacement and associated site work	364,000		-	-	-	230,000	-	-	-	-	230,000	46,000	276,000	27,600	303,600	60,720	364,320
001 1 SITE 002	Misc. Bldg. Sys Site Imp./ Acquisition	Selective concrete and asphalt walk replacements.	182,000		-	-	-	115,000	-	-	-	-	115,000	23,000	138,000	13,800	151,800	30,360	182,160
001 1 SITE 003	Misc. Bldg. Sys Site Imp./ Acquisition	Service Road Asphalt Pavement Rehabilitation (City Park Roadway)	174,000		-	-	-	110,000	-	-	-	-	110,000	22,000	132,000	13,200	145,200	29,040	174,240
001 1 SITE 004	Misc. Bldg. Sys Site Imp./ Acquisition	Install Resilient Surface at Playground Swing Sets	48,000		-	-	-	30,000		-	-	-	30,000	6,000	36,000	3,600	39,600	7,920	47,520
001 2 GC 001	Renovation	Wall finish rehabilitation.	63,000		-	-	-	-	40,000	-	-	-	40,000	8,000	48,000	4,800	52,800	10,560	63,360
001 2 GC 002	Renovation	Exterior steps rehabilitation	24,000		-	-	-	-	15,000	-	-	-	15,000	3,000	18,000	1,800	19,800	3,960	23,760
001 2 GC 003	Compliance - ADA	No ADA access to stage. Provide lift for stage access.	19,000		-	-	-		12,250	-	-	-	12,250	2,450	14,700	1,470	16,170	3,234	19,404
001 2 GC 004	Compliance - ADA	Back entrance at parking lot has ramp - poor condition. Replace. Provide accessible ramp and entry off-of rear parking area.	137,000		-	-	-	•	86,372	1	<del>-</del>	-	86,372	17,274	103,646	10,365	114,011	22,802	136,813
001 2 GC 005	Renovation	Remove carpet in classroom areas which are over wood floors. Provide wood underlayment and vct	278,000		-	-			175,490	-	-	-	175,490	35,098	210,588	21,059	231,647	46,329	277,976
001 2 GC 006	Renovation	Replace classroom wardrobe doors: Remove existing classroom wardrobe doors and hardware at rooms 114A, 111A and 111 Replace with pivoting wood doors with tackable surface. Rehabilitate coat hooks and shelving to provide coat / book bag storage for 28 students. Refinish wood trim. Include flooring replacement / patching at hardware mounting locations.	47,000			1			29,393		-	-	29,393	5,879	35,272	3,527	38,799	7,760	46,559
001 2 GC 007	Misc. Bldg. Sys Toilet room renov.	Total 'GUT' of (4) toilet rooms remove toilet partitions, accessories, ceramic tile on floors and walls; act ceiling. Remove (1) cmu wall to expand existing toilet room. Provide phenolic toilet partitions- ceiling hung; ceramic tile floor and walls (full height); act ceiling	976,000			·		-	60,696	518,400	21,945	15,120	616,161	123,232	739,393	73,939	813,333	162,667	975,999
001 2 GC 008	Renovation	Classrooms typically slab door with three lite wired glass vision panel. Upper glazed transom panel-wired glass. Non-rated classroom doors. Hardware includes a mix of latches with levers & knobs, no closers. Exit doors have panic devices. Replace all classroom door hardware and refinish/repair doors and frames and provide Sentronic door closers/hold-open with electronic release.	169,000				-	-	92,040	-	-	14,500	106,540	21,308	127,848	12,785	140,633	28,127	168,759
001 2 GC 009	Renovation	Concrete loading dock is cracked and badly damaged. Replace loading dock and foundations	72,000		-	-	-	-	45,373	-	-	-	45,373	9,075	54,448	5,445	59,892	11,978	71,871
001 2 GC 010	Renovation	Typically hollow metal doors, frames & transoms. Doors & frames are rusting. All exterior doors & frames need to be replaced. Replacement all exterior hm doors and frames/transoms including roof. Provide amp & frp doors with aluminum frames and transoms.	164,000		-	-	-	-	103,240	-	-	-	103,240	20,648	123,888	12,389	136,277	27,255	163,532
001 2 GC 011	Building Envelope - Masonry	Various brick parapets in various conditions. Minor repointing and brick repair	207,000		-	-	-	-	130,637	-	-	-	130,637	26,127	156,764	15,676	172,441	34,488	206,929
001 2 GC 012	Renovation	Removal of tall chimney. Cap with precast crown and flash	51,000		-	-	-	-	32,505	-	-	-	32,505	6,501	39,006	3,901	42,907	8,581	51,488

RCSD Facility Name: #001 - 85 Hillside Ave	enue	Date:	3/17/2016															
SED Building Name: M. B. Anderson		Gross Bldg	44,815															
SED Building Number: <b>001</b>		Area (sf): Site (acres):	7.82															
,		2015 \$				Tr	ade breakdov	wn					20%		10%		20%	
RCSD Trade Item # RCSD Item Category	Action Item Name & Description	Estimated	Year Completed Priority	Priority 1	Priority 2	Priority 3	SITE	GC	PC	нс	EC			Bid Day Hard Cost		Total Hard Cost	Soft Cost T	otal Project Cost
Bldg# 001 2 GC 013 Building Envelope - Masonry	Brick and masonry bearing walls. Some repointing required. Allowance for ongoing masonry rehabilitation work	Project Cost 70,000		-	-	-	-	44,027	-	-	-	44,027	8,805	52,832	5,283	58,116	11,623	69,739
001 2 GC 014 Renovation	Original Building: load bearing exterior walls; roof and floor-wood deck on wood joist spanning between steel 'l' beams; crawl space; Addition 1: 5" SOG; reinforced concrete foundations and footings; cmu partitions; load bearing masonry exterior wall; roof - metal deck over owsj unprotected. Floor joists in crawl space, notched to bear on stl beam bottom flange, are cracking. Approx. 12 joist through out the entire building has significant cracks. Floor joist around openings are toe-nailed and not supported by joist hangers.	15,000		-	·	-	-	9,331			-	9,331	1,866	11,197	1,120	12,317	2,463	14,780
001 2 GC 015 Building Envelope - Windows/ Doors	Dual glazed, double hung. Sash balances - difficult to open. Bottom sash lift lock -difficult to operate. Replace windows and provide security screens	1,368,000		-	-	-	-	863,689		-	-	863,689	172,738	1,036,427	103,643	1,140,069	228,014	1,368,083
001 2 GC 016 Renovation	Provide secure entry. Reconfigure main office space. Card readers, intercom, etc. Replace exterior & interior vestibule doors. Replace (4) interior doors; 1130 sf total renovated area plus corridor.	413,000		-	-		-	199,749	8,543	31,120	21,357	260,769	52,154	312,923	31,292	344,215	68,843	413,058
001 2 GC 017 Renovation	Warming Kitchen. Minimal equipment. Renovate for hybrid kitchen. Provide for hybrid kitchen servery. Renovate existing spaces kitchen servery. Cost excludes kitchen/servery equipment.	270,000		-	-	-	V	112,960	16,300	23,645	17,604	170,509	34,102	204,611	20,461	225,072	45,014	270,086
001 2 GC 018 Renovation	VCT flooring in corridors. Corridors are uneven and has resulted in cracked, broken tile. Some tile is missing. Replace resilient tile with terrazzo flooring	437,000		-				275,814	-	-	-	275,814	55,163	330,977	33,098	364,074	72,815	436,889
001 2 GC 019 Misc. Bldg. Sys Stage Rigging	Assume full replacement: Replace stage rigging and curtain; dead hung system; fire retardant curtains; new theatrical lighting, audio and video system. Lighting included in electrical costs.	301,000			-	-		125,000	-	-	65,000	190,000	38,000	228,000	22,800	250,800	50,160	300,960
001 2 GC 020 Building Envelope - Roofing	Repairs to asphalt shingles roof	6,000				-	-	4,000	-	-	-	4,000	800	4,800	480	5,280	1,056	6,336
001 3 PLMB 001 MEP - HVAC/ Plumbing	EMS Upgrades, P to E conversion	214,000		-	-	-	-	-	-	135,000	-	135,000	27,000	162,000	16,200	178,200	35,640	213,840
001 3 PLMB 002 MEP - HVAC/ Plumbing	Replace DHW in Boiler Room	32,000		-	-	-	-	-	20,000	-	-	20,000	4,000	24,000	2,400	26,400	5,280	31,680
001 4 HVAC 001 MEP - HVAC/ Plumbing	Replaced aged A/C split systems	51,000		-	-	-	-	-	-	32,000	-	32,000	6,400	38,400	3,840	42,240	8,448	50,688
001 5 ELEC 001 MEP - Electrical	Replace EPCO 1960 vintage electrical breaker panels	127,000		-	-	-	-	-	-	-	80,000	80,000	16,000	96,000	9,600	105,600	21,120	126,720
001 5 ELEC 002 MEP - Electrical	Replace Building Mounted Lighting with LED type	10,000		-	-	-	-	-	-	-	6,000	6,000	1,200	7,200	720	7,920	1,584	9,504
001 5 ELEC 003 MEP - Electrical	Replace Fire Alarm System (Simplex 4002)	293,000		-	-	-	-	-	-	-	185,000	185,000	37,000	222,000	22,200	244,200	48,840	293,040

RCSD Facility Name: #002 - 190 Reynolds Street Date: 3/9/2016

SED Building Name: Clara Barton Gross Bldg 78,193
Area (sf):

SED Building Number: 002 Site (acres): 5.04

					2015 \$		Trade breakdo	wn					20%		10%		20%	
RCSD Bldg #	Trade	Item #	RCSD Item Category	Action Item Name & Description	Estimated Project Cost	Year Priority Completed	SITE	GC	PC	НС	EC	Sub-total	Design / Bid Contingency	Bid Day Hard Cost	Construction Contingency	Total Hard Cost	Soft Cost	Total Project Cost
002	1 SITE	001	Misc. Bldg. Sys Site Imp./ Acquisition	Rehabilitate Asphalt Parking Lot including grading improvements including catch basin rehabilitation, and stone curb replacement	325,000		205,000	-	-	-	-	205,000	41,000	246,000	24,600	270,600	54,120	324,720
002	1 SITE	002	Misc. Bldg. Sys Site Imp./ Acquisition	Rehabilitate Asphalt Play Area Near Playground with catch basin/manhole rehabilitation and grading improvements	79,000		50,000	-	-	-	-	50,000	10,000	60,000	6,000	66,000	13,200	79,200
002	1 SITE	003	Misc. Bldg. Sys Site Imp./ Acquisition	Selective 4 ft and 8 ft High Chain Link Fence Replacements North of School	111,000		70,000	-		-	-	70,000	14,000	84,000	8,400	92,400	18,480	110,880
002	1 SITE	004	Misc. Bldg. Sys Site Imp./ Acquisition	Rehabilitate Asphalt Walk Area East of School including concrete gutter	63,000		40,000		-	-	-	40,000	8,000	48,000	4,800	52,800	10,560	63,360
002	2 GC	001	Compliance - ADA	Provide accessible in-room sink/casework at 31 classrooms	257,000		-	100,000	62,000	-	-	162,000	32,400	194,400	19,440	213,840	42,768	256,608
002	2 GC	002	Renovation	Provide fire rated doors with closers and lever handsets at all corridor doors	198,000			125,000	-	-	-	125,000	25,000	150,000	15,000	165,000	33,000	198,000
002	2 GC	003	Renovation	Determine source of leak in the ceiling of room Custodian A3	2,000				1,500	-	-	1,500	300	1,800	180	1,980	396	2,376
002	2 GC	004	Renovation	Replace exterior wall metal casework with wood casework with solid surface countertop in all classrooms	317,000			200,000	, -	-	-	200,000	40,000	240,000	24,000	264,000	52,800	316,800
002	2 GC	005	Renovation	Repair loading dock concrete	24,000		-	15,000	-	-	-	15,000	3,000	18,000	1,800	19,800	3,960	23,760
002	2 GC	006	Renovation	Paint main entry exterior soffit	3,000		-	2,000	-	-	-	2,000	400	2,400	240	2,640	528	3,168
002	2 GC	007	Renovation	Provide structural assessment for two steel columns in Boiler Room 129	3,000		-	2,000	-	-	-	2,000	400	2,400	240	2,640	528	3,168
002	2 GC	800	Building Envelope - Windows/ Doors	Replace exterior aluminum window panel system and associated louvers. Replace all security screens.	1,742,000	1	-	1,100,000	-	-	-	1,100,000	220,000	1,320,000	132,000	1,452,000	290,400	1,742,400
002	2 GC	009	Compliance - Asb./ Lead Abate.	Abate ceiling and soffit ACT PACM mastic only in 3 classrooms, 1 office and the custodian room. Provide new suspended ACT in 3 classrooms.	48,000		-	30,000	-	-	-	30,000	6,000	36,000	3,600	39,600	7,920	47,520
002	2 GC	010	Compliance - Asb./ Lead Abate.	Abate VAT only in 2 classrooms and 2 offices. Provide new VCT	71,000	1	-	45,000	-	-	-	45,000	9,000	54,000	5,400	59,400	11,880	71,280
002	2 GC	011	Compliance - Asb./ Lead Abate.	Abate VAT and ceiling and soffit ACT PACM mastic in 31 classrooms. Provide new VCT and suspended ACT	1,188,000		-	750,000	-	-	-	750,000	150,000	900,000	90,000	990,000	198,000	1,188,000
002	2 GC	012	Building Envelope - Roofing	Provide new SBS roof system	2,075,000	1	-	1,300,000	-	-	10,000	1,310,000	262,000	1,572,000	157,200	1,729,200	345,840	2,075,040
002	3 PLME	B 001	MEP - HVAC/ Plumbing	Replace Domestic Booster Pumps	48,000		-	-	30,000	-	-	30,000	6,000	36,000	3,600	39,600	7,920	47,520
002	4 HVAC	C 001	MEP - HVAC/ Plumbing	EMS Upgrades, P to E Conversion	246,000		-	-	-	155,000	-	155,000	31,000	186,000	18,600	204,600	40,920	245,520
002	4 HVAC	C 002	MEP - HVAC/ Plumbing	Replace GYM AHU's	356,000		-	25,000	-	200,000	-	225,000	45,000	270,000	27,000	297,000	59,400	356,400
002	5 ELEC	001	MEP - Electrical	Replace Building Mounted Light Fixtures in Court area	2,000		-	-	-	-	1,000	1,000	200	1,200	120	1,320	264	1,584
002	5 ELEC	002	MEP - Electrical	Replace 1960 Vintage Panelboards	71,000	1	-	-	-	-	45,000	45,000	9,000	54,000	5,400	59,400	11,880	71,280

RCSD 2015 Comprehensive Facilities Assessment

RCSD Facility Name: 3/9/2016 #002 - 190 Reynolds Street Date:

78,193 SED Building Name: **Clara Barton** Gross Bldg

Area (sf): 5.04

SED Building Number: 002 Site (acres):

				2015 \$	T	rade breakdov	wn					20%		10%		20%	
RCSD	Trade	Item # RCSD Item Category	Action Item Name & Description	Estimated	Year Priority	SITE	GC	PC	HC	EC	Sub-total	Design / Bid	Bid Day Hard	Construction	Total Hard	Soft Cost	<b>Total Project</b>
Bldg#				Project Cost	Completed							Contingency	Cost	Contingency	Cost		Cost
002	5 ELEC	003 MEP - Electrical	Replace Clocks and PA systems	190,000	1	-	-	-	-	120,000	120,000	24,000	144,000	14,400	158,400	31,680	190,080
			SUB-TOTAL - FILTERED ITEMS ONLY			365,000	3,694,000	93,500	355,000	176,000	4,683,500	936,700	5,620,200	562,020	6,182,220	1,236,444	7,418,664
			Design / Bid Contingency			73,000	738,800	18,700	71,000	35,200	936,700						
			Bid Day Hard Cost			438,000	4,432,800	112,200	426,000	211,200	5,620,200						
			Construction Contingency			43,800	443,280	11,220	42,600	21,120	562,020						
			Total Hard Cost			481,800	4,876,080	123,420	468,600	232,320	6,182,220						
			Soft Cost			96,360	975,216	24,684	93,720	46,464	1,236,444						
			TOTAL PROJECT COST - FILTERED ITEMS ONLY	7,419,000		578,160	5,851,296	148,104	562,320	278,784	7,418,664						
			SUB-TOTAL - ALL ITEMS  Design / Bid Contingency			<b>365,000</b> 73,000	<b>3,694,000</b> 738,800	<b>93,500</b> 18,700	<b>355,000</b> 71,000	<b>176,000</b> 35,200	<b>4,683,500</b> 936,700	936,700	5,620,200	562,020	6,182,220	1,236,444	7,418,664
			Bid Day Hard Cost			438,000	4,432,800	112,200	426,000	211,200	5,620,200						
			Construction Contingency			43,800	443,280	11,220	42,600	21,120	562,020						
			Total Hard Cost			481,800	4.876.080	123,420	468,600	232,320							
							4,875,080			-	6,182,220						
			Soft Cost			96,360	9/5,216	24,684	93,720	46,464	1,236,444						
			TOTAL PROJECT COST - ALL ITEMS	7,419,000		578,160	5,851,296	148,104	562,320	278,784	7,418,664						

RCSD Facility Name:	#004 - Doctor Samue	el McCree Way	Date:	3/9/2016															
SED Building Name:	George Mather Forb	ves	Gross Bldg	69,014															
SED Building Number:	004		Area (sf): Site (acres):	2.74															
			2015\$					rade breakdow						20%		10%		20%	
RCSD Trade Item # Bldg #	RCSD Item Category	Action Item Name & Description	Estimated Project Cost	Year Priority Completed	Priority 1	Priority 2	Priority 3	SITE	GC	PC	HC	EC	Sub-total	Design / Bid Contingency	Bid Day Hard Cost	Construction Contingency	Total Hard Cost	Soft Cost	Total Project Cost
004 1 SITE 001	Misc. Bldg. Sys Site Imp./ Acquisition	Replace Asphalt Pavement Loading Dock and Dumpster area including stone curb replacement - Included in 2015/2016 CIP	127,000		-	-	-	80,000	-	-	-	-	80,000	16,000	96,000	9,600	105,600	21,120	126,720
004 1 SITE 002	Misc. Bldg. Sys Site Imp./ Acquisition	Replace Resilient Surface at Playground and Install Resilient Surface at Swings - Included in 2015/2016 CIP	206,000		-	-	-	130,000	-	-	-	-	130,000	26,000	156,000	15,600	171,600	34,320	205,920
004 1 SITE 003	Misc. Bldg. Sys Site Imp./ Acquisition	Selective Asphalt and Concrete Walk Replacements	48,000		-	-	-	30,000		-	-	-	30,000	6,000	36,000	3,600	39,600	7,920	47,520
004 2 GC 001	Compliance - ADA	Stage Access: Provide lift to stage, reconstruct stair in storage room to accommodate wheelchair lift	32,000		-	-	-	-	20,000	-	-	-	20,000	4,000	24,000	2,400	26,400	5,280	31,680
004 2 GC 002	Compliance - ADA	Elevator: Provide elevator to access (6) classrooms in 1970 addition (assumed ACM)	317,000		-	-	-		200,000	-	-	-	200,000	40,000	240,000	24,000	264,000	52,800	316,800
004 2 GC 003	Building Envelope - Masonry	Masonry rehabilitation: Allowance for ongoing masonry rehabilitation	79,000		-	-			50,000	-	-	-	50,000	10,000	60,000	6,000	66,000	13,200	79,200
004 2 GC 004	Building Envelope - Masonry	Remove Chimney: Completely remove abandoned chimney and provide new flue, liner and stone cap (assumed ACM)	103,000		-	-	-		50,000	-	15,000	-	65,000	13,000	78,000	7,800	85,800	17,160	102,960
004 2 GC 005	Building Envelope - Roofing	Partial Roof Replacement: Replace 1990 built-up roof with SBS roofing located over the gymnasium (8,670 sf)	375,000		- (				216,750	20,000	-	-	236,750	47,350	284,100	28,410	312,510	62,502	375,012
004 2 GC 006	Renovation	Renovate Nurses Suite: Renovate nurses suite (117-A, 117-C and 117-D) to include alterations to construct accessible toilet room. Remove and replace flooring and ceiling finishes. Provide sink and associated cabinetry. Provide secure medication storage and refrigerator. (assumed ACM piping only)	151,000		2	V		-	60,500	15,000	5,000	15,000	95,500	19,100	114,600	11,460	126,060	25,212	151,272
004 2 GC 007	Renovation	Replace stair enclosure doors & frames: Remove existing hollow metal and wire glass doors, frames, sidelights and transoms and replace with fire resistance rated partitions and opening protectives at basement, first and second floors of exits 1, 2, 3 and 4	274,000			-	-	-	168,800	-	-	4,000	172,800	34,560	207,360	20,736	228,096	45,619	273,715
004 2 GC 008	Renovation	Replace classroom wardrobe doors: Remove existing classroom wardrobe doors and hardware at rooms 102, 103, 104, 105, 106, 107, 108, 112, 113, 200, 202, 203, 204, 206, 207, 208A, 212, 213, 215, 216 and 218. Replace with pivoting wood doors with tackable surface. Rehabilitate coat hooks and shelving to provide coat / book bag storage for 28 students. Refinish wood trim. Include flooring replacement / patching at hardware mounting locations (assumed non-ACM)	589,000		-	-		-	371,700		-		371,700	74,340	446,040	44,604	490,644	98,129	588,773
004 2 GC 009	Renovation	Toilet room rehabilitation: Rehabilitate toilet rooms 105, 114, 115,-D, 115-E, 121, 125, 205, 208-C, 208-D, 214, 217A, 221 and 225 including new fixtures, piping, exhaust, finishes, partitions and accessories	1,153,000		-	-	-	-	477,750	190,000	30,000	30,000	727,750	145,550	873,300	87,330	960,630	192,126	1,152,756
004 2 GC 010	Renovation	Flooring Replacement: Replace Battleship Linoleum flooring with VCT in Classrooms 102, 103, 104, 106, 107, 112, 113, 200, 202, 203, 204, 206, 207, 208A, 212, 213, 215, 216 & 218 (excluding 115, assumed non-ACM)	175,000		-	-	-	-	110,352	-	-	-	110,352	22,070	132,422	13,242	145,665	29,133	174,798

Page 1 RCSD 2015 Comprehensive Facilities Assessment

Print date 4/5/2016

RCSD Facility Name:	#004 - Doctor Samu	uel McCree Way	Date:	3/9/2016															
SED Building Name:	George Mather For	bes	Gross Bldg	69,014															
SED Building Number:	: 004		Area (sf): Site (acres):	2.74															
			2015\$				Т	rade breakdov	wn					20%		10%		20%	
RCSD Trade Item	# RCSD Item Category	Action Item Name & Description	Estimated	Year Priority	Priority 1	Priority 2	Priority 3	SITE	GC	PC	HC	EC	Sub-total	· ·	Bid Day Hard		Total Hard	Soft Cost	Total Project
Bldg # 004 2 GC 011	Renovation	Flooring Replacement: Replace Carpet and Linoleum in room 115 (assumed non-ACM)	Project Cost 13,000	Completed	-	-	-	-	8,000	-	-	-	8,000	1,600	9,600	960	<b>Cost</b> 10,560	2,112	12,672
004 2 GC 012	Renovation	Flooring Replacement: Damaged VCT in Basement room 35A, install moisture reduction barrier (assumed non-ACM)	5,000		-	-	-	-	3,000	-	-	-	3,000	600	3,600	360	3,960	792	4,752
004 2 GC 013	Renovation	Replace Interior Doors: Replace damaged (vented) doors in toilet room and custodial closet 105, 105A, 114, 114A, 205, 205A, 214 and 214A	10,000		-	-	-	-	6,000	-	-	-	6,000	1,200	7,200	720	7,920	1,584	9,504
004 2 GC 014	Renovation	Completely Remove AC Composition Wall Facing on Gymnasium walls above glazed brick wainscoting (3,700 SF) Provide (2) layers of abuse resistant gypsum board on metal studs and acoustical wall system.	298,000		-	-	-	-	183,372	-	-	5,000	188,372	37,674	226,046	22,605	248,651	49,730	298,381
004 2 GC 015	Renovation	Reconstruct Exterior Concrete Stair at Library: Reconstruct exterior stair and landing, add new railing with HPC	19,000		-	-		-	12,000		-	-	12,000	2,400	14,400	1,440	15,840	3,168	19,008
004 3 PLMB 001	MEP - HVAC/ Plumbing	Fixture Replacements toilet rooms 111A, 125, 208B, 208C, 225	79,000		-	-			-	50,000	-	-	50,000	10,000	60,000	6,000	66,000	13,200	79,200
004 3 PLMB 002	MEP - HVAC/ Plumbing	Replace leaking sanitary piping above Equipment room 33 ceiling	1,000		-	1		1	-	750	-	-	750	150	900	90	990	198	1,188
004 4 HVAC 001	MEP - HVAC/ Plumbing	Exhaust Fan Replacement	79,000		-	-		5.	-	-	50,000	-	50,000	10,000	60,000	6,000	66,000	13,200	79,200
004 4 HVAC 002	MEP - HVAC/ Plumbing	EMS Upgrades, P to E Conversion	227,000			-	-	-	-	-	143,000	-	143,000	28,600	171,600	17,160	188,760	37,752	226,512
004 4 HVAC 003	MEP - HVAC/ Plumbing	AHU Replacements	317,000		-	- \	-	-	-	-	200,000	-	200,000	40,000	240,000	24,000	264,000	52,800	316,800
		SUB-TOTAL - FILTERED ITEMS ONLY						240,000	1,938,224 387,645	<b>275,750</b> 55,150	<b>443,000</b> 88,600	<b>54,000</b>	2,950,974	590,195	3,541,169	354,117	3,895,286	779,057	4,674,343
		Design / Bid Contingency Bid Day Hard Cost						48,000 288,000	2,325,869	330,900	531,600	64,800	590,195 3,541,169						
		Construction Contingency						28,800	232,587	33,090	53,160	6,480	354,117						
		Total Hard Cost						316,800	2,558,456	363,990	584,760	71,280	3,895,286						
		Soft Cost						63,360	511,691	72,798	116,952	14,256	779,057						
		TOTAL PROJECT COST - FILTERED ITEMS ONLY	4,677,000			-	-	380,160	3,070,147	436,788	701,712	85,536	4,674,343						
		SUB-TOTAL - ALL ITEMS						<b>240,000</b> 48.000	1,938,224	275,750	443,000	<b>54,000</b>	2,950,974	590,195	3,541,169	354,117	3,895,286	779,057	4,674,343
		Design / Bid Contingency Bid Day Hard Cost						48,000 288,000	387,645 2,325,869	55,150 330,900	88,600 531,600	10,800 64,800	590,195 3,541,169						
		Construction Contingency			7			28,800	232,587	33,090	53,160	6,480	354,117						
		Total Hard Cost						316,800	2,558,456	363,990	584,760	71,280	3,895,286						
		Soft Cost						63,360	511,691	72,798	116,952	14,256	779,057						
		TOTAL PROJECT COST - ALL ITEMS	4,677,000		-	-	-	380,160	3,070,147	436,788	701,712	85,536	4,674,343						

SED Building Name:	Dag Hammarskjold		Gross Bldg	65,977															
SED Building Number:	006		Area (sf): Site (acres):	4.30															
			2015 \$					ade breakdow						20%		10%		20%	
RCSD Trade Item Bldg #	# RCSD Item Category	Action Item Name & Description	Estimated	Year Priority	Priority 1	Priority 2	Priority 3	SITE	GC	PC	HC	EC	Sub-total	Design / Bid Contingency	•	Construction Contingency	Total Hard Cost	Soft Cost	Total Project Cost
006 1 SITE 001	Misc. Bldg. Sys Site Imp./ Acquisition	Rehabilitate North West Asphalt Parking lot including selective stone curb replacements	<b>Project Cost</b> 444,000	Completed	-	-	-	280,000	-	-	-	-	280,000	56,000	336,000	33,600	369,600	73,920	443,520
006 1 SITE 002	Misc. Bldg. Sys Site Imp./ Acquisition	Rehabilitate Service Area Asphalt Pavement, Parking lot and drive including 4' high chain link fence replacement and selective stone curb replacements.	109,000		-	-	-	69,000	-	-	-	-	69,000	13,800	82,800	8,280	91,080	18,216	109,296
006 1 SITE 003	Misc. Bldg. Sys Site Imp./ Acquisition	Selective Concrete Sidewalk Replacements	103,000		-	-	-	65,000	-	-	-	-	65,000	13,000	78,000	7,800	85,800	17,160	102,960
006 1 SITE 004	Misc. Bldg. Sys Site Imp./ Acquisition	Replace Playground Equipment and Resilient Play surface at playground and swings.	158,000		-	-	-	100,000		-	-	-	100,000	20,000	120,000	12,000	132,000	26,400	158,400
006 2 GC 001	Building Envelope - Roofing	Full roof replacement (proposed SBS modified bitumen roof system) assume no asbestos demo since roof was installed in 1999.	1,982,000		-	-	-	-	1,251,050	-	-	-	1,251,050	250,210	1,501,260	150,126	1,651,386	330,277	1,981,663
006 2 GC 002	Building Envelope - Roofing	Paint steel on southwest canopy	1,000		-	-	-	-	500		-	-	500	100	600	60	660	132	792
006 2 GC 003	Building Envelope - Masonry	Caulk building joint in Northeast corner of courtyard	1,000		-	-	-	-	500	-	-	-	500	100	600	60	660	132	792
006 2 GC 004	Building Envelope - Masonry	Repair concrete at loading dock	8,000		-	-	-		5,000	-	-	-	5,000	1,000	6,000	600	6,600	1,320	7,920
006 2 GC 005	Building Envelope - Masonry	Replace caulk around all exterior unit vent grills	2,000		-		-		1,050	-	-	-	1,050	210	1,260	126	1,386	277	1,663
006 2 GC 006	Building Envelope - Windows/ Doors	Replace exterior doors (2-double doors) in courtyard	22,000		-		·		14,000	-	-	-	14,000	2,800	16,800	1,680	18,480	3,696	22,176
006 2 GC 007	Renovation	Replace carpet in rms 109, 110, 111, 112, 112A	7,000		•	-	-	-	4,500	-	-	-	4,500	900	5,400	540	5,940	1,188	7,128
006 2 GC 008	Renovation	Remove or permanently lock coiling security gate in main corridor (assume permanently lock)	1,000			-	-	-	350	-	-	-	350	70	420	42	462	92	554
006 2 GC 009	Renovation	Wall base missing in rms 121 & 214. Remove remaining and install new	1,000			-	-	-	500	-	-	-	500	100	600	60	660	132	792
006 2 GC 010	Renovation	Refinish stage floor (wood), there appears to be water damage in the northwest corner of stage	9,000		-	-	-	-	5,800	-	-	-	5,800	1,160	6,960	696	7,656	1,531	9,187
006 2 GC 011	Renovation	Replace stair VCT tiles on Stair #6	1,000		-	-	-	-	800	-	-	-	800	160	960	96	1,056	211	1,267
006 2 GC 012	Renovation	Replace sink base & casework in rms 142, 203, 210, 212	19,000		-	-	-	-	11,750	-	-	-	11,750	2,350	14,100	1,410	15,510	3,102	18,612
006 2 GC 013	Renovation	Enclose kiln in rm 142	4,000		-	-	-	-	2,800	-	-	-	2,800	560	3,360	336	3,696	739	4,435
006 2 GC 014	Renovation	Replace casework in rm 141 (by toilet, existing drawer front is missing)	3,000		-	-	-	-	1,820	-	-	-	1,820	364	2,184	218	2,402	480	2,883
006 2 GC 015	Renovation	Replace assumed VAT in rms 130, 203, 207, 211 with VCT. Includes removal (via abatement) and replacement of casework along windows and removal & reinstallation of pivot doors	177,000		-	-	-	-	111,900	-	-	-	111,900	22,380	134,280	13,428	147,708	29,542	177,250
006 2 GC 016	Renovation	Replace ceiling tiles in cafeteria	29,000		-	-	-	-	18,040	-	-	-	18,040	3,608	21,648	2,165	23,813	4,763	28,575

3/9/2016

RCSD Facility Name:

#006 - 595 Upper Falls Boulevard

Page 2

	Facility Name:	#006 - 595 Upper Fall	s Boulevard	Date:	3/9/2016															
SED Bu	uilding Name:	Dag Hammarskjold		Gross Bldg Area (sf):	65,977															
SED Bu	uilding Number:	006		Site (acres):	4.30															
RCSD Bldg #	Trade Item	# RCSD Item Category	Action Item Name & Description	2015 \$ Estimated Project Cost	Year Priority Completed	Priority 1	Priority 2	Priority 3	de breakdow SITE	n GC	PC	НС	EC	Sub-total	20% Design / Bid E Contingency	Bid Day Hard Cost	10% Construction Contingency	Total Hard Cost	20% Soft Cost	Total Project Cost
006	2 GC 017	Renovation	Remove existing classroom pivot wardrobe doors and hardware at rooms 128, 130, 131, 132, 133, 134, 135, 137, 138, 139, 140, 141, 142, 143, 201, 202, 203, 204, 205, 206, 207, 209, 210, 211, 212, 213 (5 doors per classroom). Replace with pivoting wood doors with tackable surface. Rehabilitate coat hooks and shelving to provide coat / book bag storage for 28 students. Refinish wood trim. Include flooring replacement / patching at hardware mounting locations (Assume spot abatement at door base ACM).	638,000		-	-	-	-	403,000	-	-	-	403,000	80,600	483,600	48,360	531,960	106,392	638,352
006	2 GC 018	Renovation	Replace assumed VAT in rms 128, 130, 131, 132, 133, 134, 135, 137, 138, 139, 140, 141, 142, 143, 201, 202, 203, 204, 205, 206, 207, 209, 210, 211, 212, 213 with VCT. Includes removal (via abatement) and replacement of casework along windows. Item #19 identifies worse case rooms.	1,143,000		-	-	-	-	721,850	-	-	-	721,850	144,370	866,220	86,622	952,842	190,568	1,143,410
006	2 GC 019	Building Envelope - Windows/ Doors	Windows to the building are original, single pane. While they are still in good operation, they are not very efficent. Recommend full window replacement.	341,000		-	-			215,000		-	-	215,000	43,000	258,000	25,800	283,800	56,760	340,560
006	3 PLMB 001	MEP - HVAC/ Plumbing	Rehabilitate small gang toilet rooms - Rehabilitate small gang toilet rooms including new fixtures, piping, exhaust, finishes, partitions and accessories in rooms 87,89	32,000		-		-		-	20,000	-	-	20,000	4,000	24,000	2,400	26,400	5,280	31,680
006	3 PLMB 002	MEP - HVAC/ Plumbing	Upgrade single user toilet room fixtures - Replace water closets and lavatory faucet in rooms 116A,128A,130A,131A,132A,133A,134A,135A,136A,137A,13 9A,140A,141A,142A,143A,201A,202A,203A,204A,205A,206 A,207A,209A,210A,211A,212A,213A, (27 TOT)	214,000						-	135,000	-	-	135,000	27,000	162,000	16,200	178,200	35,640	213,840
006	3 PLMB 003	MEP - HVAC/ Plumbing	Replace classroom sinks - Remove and replace classroom sink with bubbler including cabinets in rooms 101,102,103,104,105,106,108A,128,130,131,132,133,134,13 5,136,137,139,140,141,143,201,202,203,204,205,206,207,2 09,210,211,212,213 (32 TOT)	253,000					-	-	160,000	-	-	160,000	32,000	192,000	19,200	211,200	42,240	253,440
006	3 PLMB 004	MEP - HVAC/ Plumbing	Replace flush valves - Replace manual water closet flush valves with sensor type in rooms 101A,102A,103A,104A,105A,106A,107B,121A(2),121B(1),12 5A (10 TOT)	12,000			-	-	-	-	7,500	-	-	7,500	1,500	9,000	900	9,900	1,980	11,880
006	3 PLMB 005	MEP - HVAC/ Plumbing	Replace flush valves - Replace manual urinal flush valves with sensor type in rooms 121B(1)	1,000		-	-	-	-	-	750	-	-	750	150	900	90	990	198	1,188
006	3 PLMB 006	MEP - HVAC/ Plumbing	Replace faucets - Replace non metering faucets with metering type in rooms 107B,121A,125A	2,000		-	-	-	-	-	1,500	-	-	1,500	300	1,800	180	1,980	396	2,376
006	3 PLMB 007	MEP - HVAC/ Plumbing	Replace mop basin faucets - replace mop basin faucets in rooms 88,114,134B	2,000		-	-	-	-	-	1,500	-	-	1,500	300	1,800	180	1,980	396	2,376
006	3 PLMB 008	MEP - HVAC/ Plumbing	Replace sinks - Replace sink in rooms 107B,115,142,216	25,000		-	-	-	-	-	16,000	-	-	16,000	3,200	19,200	1,920	21,120	4,224	25,344
006	3 PLMB 009	MEP - HVAC/ Plumbing	Provide clay trap - Provide clay traps on sinks in rooms 142,202	2,000		-	-	-	-	-	1,000	-	-	1,000	200	1,200	120	1,320	264	1,584
006	3 PLMB 010	MEP - HVAC/ Plumbing	Replace water heater - Replace 2003 water heater and storage tank with district standard type in the boiler room.	48,000		-	-	-	-	-	30,000	-	-	30,000	6,000	36,000	3,600	39,600	7,920	47,520

PCSD Trade Item #	DCCD Ham Catagony	Action Itom Nama C Description	Estimated	Voor Drie
			2015 \$	
SED Building Number:	006		Site (acres):	4.30
SED Building Name:	Dag Hammarskjold		Gross Bldg Area (sf):	65,977
050 D 11 II A				
RCSD Facility Name:	#006 - 595 Upper Falls	Boulevard	Date:	3/9/2016

		2015 \$				Ti	rade breakdov	vn					20%		10%		20%	
RCSD Trade Item # RCSD Item Category Bldg #	Action Item Name & Description	Estimated Project Cost	Year Priority Completed	Priority 1	Priority 2	Priority 3	SITE	GC	PC	HC	EC	Sub-total	Design / Bid Contingency	Cost	Contingency	Total Hard Cost		Total Project Cost
006 3 PLMB 011 MEP - HVAC/ Plumbing	Replace roof drain domes - Replace all roof drain domes (22)	5,000		-	-	-	-	-	3,300	-	-	3,300	660	3,960	396	4,356	871	5,227
006 4 HVAC 001 MEP - HVAC/ Plumbing	Radiation and Convectors - The majority of the radiation and convectors are original to the building construction.  Replace approximately 25 terminal units.	238,000		-	-	-	-	-	-	150,000	-	150,000	30,000	180,000	18,000	198,000	39,600	237,600
006 4 HVAC 002 MEP - HVAC/ Plumbing	Boiler Room - The Boiler Room lacks a CO and Gas Detection system. Provide a gas detection system and interlock into the Building DDC system.	8,000		-	-	-	-		-	5,000	-	5,000	1,000	6,000	600	6,600	1,320	7,920
006 4 HVAC 003 MEP - HVAC/ Plumbing	Exhaust Ductwork - The existing Toilet exhaust ductwork systems are dirty, clean all Toilet exhaust systems.	4,000		-	-	-			-	2,500	-	2,500	500	3,000	300	3,300	660	3,960
006 4 HVAC 004 MEP - HVAC/ Plumbing	Custodian's Office - The Custodian's Office lacks mechanical ventilation. Provide a ventilation system for the space.	18,000		-	-	·	-	-		11,500	-	11,500	2,300	13,800	1,380	15,180	3,036	18,216
006 4 HVAC 005 MEP - HVAC/ Plumbing	Office 96 and 97 - The spaces lack mechanical ventilation. Provide a ventilation system for the spaces.	32,000		-	-	1		-	-	20,000	-	20,000	4,000	24,000	2,400	26,400	5,280	31,680
006 4 HVAC 006 MEP - HVAC/ Plumbing	Office 120B - The space lacks mechanical ventilation.  Provide a ventilation system for the space.	36,000		-			1	-	-	22,500	-	22,500	4,500	27,000	2,700	29,700	5,940	35,640
006 4 HVAC 007 MEP - HVAC/ Plumbing	Classroom 119A - The Classroom is an interior space without ventilation. Provide a ventilation and air conditioning system to the space.	55,000						-	-	35,000	-	35,000	7,000	42,000	4,200	46,200	9,240	55,440
006 4 HVAC 008 MEP - HVAC/ Plumbing	Nurse Suite - The space lacks mechanical ventilation. Provide ventilation and air conditioning for the Nurse Suite.	54,000					-	-	-	34,000	-	34,000	6,800	40,800	4,080	44,880	8,976	53,856
006 4 HVAC 009 MEP - HVAC/ Plumbing	Classroom 86 - The Classroom is an interior space without ventilation. Provide a ventilation and air conditioning system to the space.	55,000			-	-	-	-	-	35,000	-	35,000	7,000	42,000	4,200	46,200	9,240	55,440
006 4 HVAC 010 MEP - HVAC/ Plumbing	Room 216A - The space lacks mechanical ventilation.  Provide a ventilation system for the space.	22,000			-	-	-	-	-	14,000	-	14,000	2,800	16,800	1,680	18,480	3,696	22,176
006 4 HVAC 011 MEP - HVAC/ Plumbing	Teacher's Lounge 216 - The space lacks mechanical ventilation. Provide a ventilation system for the space.	22,000		-	-	-	-	-	-	14,000	-	14,000	2,800	16,800	1,680	18,480	3,696	22,176
006 4 HVAC 012 MEP - HVAC/ Plumbing	Room 216A - The space lacks mechanical ventilation. Provide a ventilation system for the space.	22,000		-	-	-	-	-	-	14,000	-	14,000	2,800	16,800	1,680	18,480	3,696	22,176

	acility Name:	#006 - 595 Upper Fall Dag Hammarskjold	s Boulevard	Date:	3/9/2016 65,977															
	ilding Number:			Area (sf): Site (acres):	4.30															
RCSD	Trade Item #	# RCSD Item Category	Action Item Name & Description	2015 \$ Estimated	Year Priori	ity Priority 1	Priority 2	Tr Priority 3	rade breakdowr SITE	GC	PC	НС	EC	Sub-total	20% Design / Bid	Bid Day Hard	10% Construction	Total Hard	20% Soft Cost	Total Project
Bldg # 006	4 HVAC 013	MEP - HVAC/ Plumbing	Work Room 218 - The space lacks mechanical ventilation. Provide a ventilation system for the space.	Project Cost 24,000	Completed		-	-	-	-	-	15,000	-	15,000	3,000	18,000	1,800	19,800	3,960	23,760
006	4 HVAC 014	MEP - HVAC/ Plumbing	Refrigerant piping systems - The refrigerant piping systems on the roof are lacking insulation. Replace insulation and provide Alumaguard jacketing on the piping systems.			-	-	-	-		-	-	-	-	-	-	-	-	-	-
006	4 HVAC 015	MEP - HVAC/ Plumbing	Faulty Lounge 216 Range - The space has a range. Provide an exhaust hood system and fire suppression.	22,000		-	-	-	-	-	-	14,000	-	14,000	2,800	16,800	1,680	18,480	3,696	22,176
006	4 HVAC 016	MEP - HVAC/ Plumbing	Kitchen Exhaust Hood - The kitchen exhaust system is original to the building construction, lacks a suppression system and does not properly cover the equipment.  Replace the hood system.	48,000		-	-	-			15,000	15,000	-	30,000	6,000	36,000	3,600	39,600	7,920	47,520
006	4 HVAC 017	MEP - HVAC/ Plumbing	Cafeteria HVAC System - The HVAC systems are original to the Building construction. Replace the HVAC systems for this space.	350,000		-	-	-		-		221,000	-	221,000	44,200	265,200	26,520	291,720	58,344	350,064
006	4 HVAC 018	MEP - HVAC/ Plumbing	Data Closet 90 - The space lacks cooling. Provide a split system a/c unit for the space.	20,000		-	-		-	-	-	12,500	-	12,500	2,500	15,000	1,500	16,500	3,300	19,800
006	4 HVAC 019	MEP - HVAC/ Plumbing	Main Office Suite - The HVAC systems are original to the Building construction. Replace the HVAC systems for the Office Suite.	196,000		-		·		-	-	123,500	-	123,500	24,700	148,200	14,820	163,020	32,604	195,624
006	4 HVAC 020	MEP - HVAC/ Plumbing	Gymnasium/ Auditorium HVAC System - The HVAC systems are original to the Building construction. Replace the HVAC systems for this space.	371,000			-			-	-	234,000	-	234,000	46,800	280,800	28,080	308,880	61,776	370,656
006	4 HVAC 021	MEP - HVAC/ Plumbing	Classroom 95 - The space is an interior Classroom. Provide air conditioning to the space.	20,000		-		-	-	-	-	12,500	-	12,500	2,500	15,000	1,500	16,500	3,300	19,800
006	4 HVAC 022	MEP - HVAC/ Plumbing	Kiln Exhaust - The kiln exhaust for the Art Room is deficient and the space lacks general exhaust. Provide a Vent-A-Kiln and general exhaust system for the space.	40,000				-	-		-	25,000	-	25,000	5,000	30,000	3,000	33,000	6,600	39,600
006	4 HVAC 023	MEP - HVAC/ Plumbing	Cabinet Heaters and Unit Heaters - The majority of the cabinet heaters and unit heaters are original to the building construction. Replace approximately 9 units.	114,000		-	-	-	-	-	-	58,500	13,500	72,000	14,400	86,400	8,640	95,040	19,008	114,048
006	5 ELEC 001	MEP - Electrical	Interior Electrical Distribution - Replace remaining obsolete secondary panelboards (13)	103,000		-	-	-	-	-	-	-	65,000	65,000	13,000	78,000	7,800	85,800	17,160	102,960
006	5 ELEC 002	MEP - Electrical	Lighting - Replace building mounted lighting, gym/aud. lighting and stage lighting	198,000		-	-	-	-	-	-	-	125,000	125,000	25,000	150,000	15,000	165,000	33,000	198,000
006	5 ELEC 003	MEP - Electrical	Fire alarm - Replace fire alarm system in its entirety with point addressable add strobes to classrooms and exterior courtyard	428,000		-	-	-	-	-	-	-	270,000	270,000	54,000	324,000	32,400	356,400	71,280	427,680
006	5 ELEC 004	MEP - Electrical	Emergency lighting/exits - Add exterior grade exit signs at courtyard, replace exit sign at exit #2.	4,000		-	-	-	-	-	-	-	2,500	2,500	500	3,000	300	3,300	660	3,960

RCSD Facility Name: #006 - 595 Upper Falls Boulevard	Date:	3/9/2016															
SED Building Name: Dag Hammarskjold	Gross Bldg	65,977															
	Area (sf):	4.20															
SED Building Number: 006	Site (acres):	4.30															
	2015 \$					rade breakdo						20%		10%		20%	
RCSD Trade Item # RCSD Item Category Action Item Name & Description	Estimated	Year Priority	Priority 1	Priority 2	Priority 3	SITE	GC	PC	НС	EC	Sub-total	Design / Bid	Bid Day Hard	Construction	Total Hard	Soft Cost	Total Project
Bldg #	Project Cost	Completed							45.000		45.000	Contingency	Cost	Contingency	Cost	44.000	Cost
006 5 ELEC 005 MEP - Electrical Ceiling fans - Add ceiling fans to all classrooms (30)	71,000		-	-	-	-	-	-	45,000	-	45,000	9,000	54,000	5,400	59,400	11,880	71,280
006 5 ELEC 006 MEP - Electrical Add CO detection to fire alarm system.	16,000		-	-	-	-	-	-	-	10,000	10,000	2,000	12,000	1,200	13,200	2,640	15,840
SUB-TOTAL - FILTERED ITEMS ON	Y					514,000	2,770,210	391,550	1,133,500	486,000	5,295,260	1,059,052	6,354,312	635,431	6,989,743	1,397,949	8,387,692
Design / Bid Continger						102,800	554,042	78,310	226,700	97,200	1,059,052	_,,,,,,,	-,,	,	0,000,00	_,	3,001,002
Bid Day Hard C	ost					616,800	3,324,252	469,860	1,360,200	583,200	6,354,312						
Construction Continger	ncy					61,680	332,425	46,986	136,020	58,320	635,431						
Total Hard Co	ost					678,480	3,656,677	516,846	1,496,220	641,520	6,989,743						
Soft C	ost					135,696	731,335	103,369	299,244	128,304	1,397,949						
TOTAL PROJECT COST - FILTERED ITEMS ON	v 8 390 000		_	_	_	814,176	4,388,013	620,215	1,795,464	769,824	8,387,692						
TOTAL PROJECT COST - PILITALD TILMS ON	1 8,330,000		-	-		814,170	4,300,013	020,213	1,755,404	705,824	8,387,032						
SUB-TOTAL - ALL ITEN						514,000	2,770,210	391,550	1,133,500	486,000	5,295,260	1,059,052	6,354,312	635,431	6,989,743	1,397,949	8,387,692
Design / Bid Continger						102,800	554,042	78,310	226,700	97,200	1,059,052						
Bid Day Hard Co						616,800	3,324,252	469,860	1,360,200	583,200	6,354,312						
Construction Continger	•					61,680	332,425	46,986	136,020	58,320	635,431						
Total Hard Cr						678,480	3,656,677	516,846	1,496,220	641,520	6,989,743						
Soft Ci						135,696	731,335	103,369	299,244	128,304	1,397,949						
TOTAL PROJECT COST - ALL ITEN	1S 8,390,000		-	-	-	814,176	4,388,013	620,215	1,795,464	769,824	8,387,692						

RCSD Fa	cility N	ame:	#007 - 31 Bryan Stree	t	Date:	3/24/2016															
SED Buil	ding N	ame:	Virgil Grissom		Gross Bldg	68,202															
SED Buil	ding N	umber:	: 007		Area (sf): Site (acres):	2.75															
RCSD	Trade	Item	# RCSD Item Category	Action Item Name & Description	2015 \$ Estimated	Year Priority	Priority 1	Priority 2	Priority 3	rade breakdow SITE	rn GC	PC	НС	EC	Sub-total	20% Design / Bid	Bid Day Hard	10% Construction T	otal Hard Cost	20% Soft Cost	Total Project
Bldg # 007	1 SITE	001	Misc. Bldg. Sys Site Imp./ Acquisition	Rehabilitate Asphalt Parking Lots at North and South of School including Stone Curb Replacement, concrete step replacement at south lot and selective 4' high chain link fence replacements.	230,000	Completed	·	-	-	145,000	-	-	-	-	145,000	29,000	Cost 174,000	17,400	191,400	38,280	229,680
007	1 SITE	002	Misc. Bldg. Sys Site Imp./ Acquisition	Selective Asphalt and Concrete Sidewalk Replacements West of School.	48,000		-	-	-	30,000	-	-	-	-	30,000	6,000	36,000	3,600	39,600	7,920	47,520
007	1 SITE	003	Misc. Bldg. Sys Site Imp./ Acquisition	Rehabilitate Asphalt Pavement at Play Area	25,000		-	-	-	16,000	-	-	-	-	16,000	3,200	19,200	1,920	21,120	4,224	25,344
007	2 GC	001	Building Envelope - Masonry	Masonry repair - investigate/repair flashing at pre-cast and brick.	48,000		-	-	=	-	30,000	-	-	-	30,000	6,000	36,000	3,600	39,600	7,920	47,520
007	2 GC	002	Building Envelope - Masonry	Exposed steel lintels - clean and paint	32,000		-	-	-	-	20,000	-	-	-	20,000	4,000	24,000	2,400	26,400	5,280	31,680
007	2 GC	003	Building Envelope - Masonry	Masonry Tuck pointing and cleaning of masonry (Allowance \$15,000)	24,000		-	-	-		15,000		-	-	15,000	3,000	18,000	1,800	19,800	3,960	23,760
007	2 GC	004	Building Envelope - Masonry	Repair brick column bases at exterior colonnade. (3 Columns locations)	2,000		-	-	-		1,500	-	-	-	1,500	300	1,800	180	1,980	396	2,376
006	2 GC	005	Building Envelope - Roofing	Provide 1 ship ladder for Roof access	2,000		-	=		-	1,500	-	-	-	1,500	300	1,800	180	1,980	396	2,376
007	2 GC	006	Building Envelope - Roofing	Roof Replacement: (29,324 SF)- Complete tear off and replacement with SBS Modified roofing. (Assume ACM)	1,161,000		-	-	-	\\\ \\ \\ \\ \\ \\ \\ \\ \\ \\ \\ \\ \\	733,100	-	-	-	733,100	146,620	879,720	87,972	967,692	193,538	1,161,230
007	2 GC	007	Building Envelope - Windows/ Doors	(1 Pairs -112 SF ) Exterior Entry Door / frame replacement - replace with Aluminum double door & aluminum frame w/ transom and sidelights, including hardware	20,000		-	1			12,800	-	-	-	12,800	2,560	15,360	1,536	16,896	3,379	20,275
007	2 GC	008	Building Envelope - Windows/ Doors	(2 Pairs, 2 Single) Replace Aluminum/HM Doors with Aluminum frames and FRP Doors including hardware - (11 Pairs at 7'x 6' + 2 single)	44,000			-	-	-	28,000	-	-	-	28,000	5,600	33,600	3,360	36,960	7,392	44,352
007	2 GC	009	Building Envelope - Windows/ Doors	Remove and replace all exterior windows (1728 SF) with dual glazed aluminum window system. (Assume Asbestos FP)	277,000			•		-	175,000	-	-	-	175,000	35,000	210,000	21,000	231,000	46,200	277,200
007	2 GC	010	Building Envelope - Windows/ Doors	Remove existing curtain wall system and replace with aluminum curtain wall system with dual glazed window system with integral blinds and security screens and frames. (4374 SF). (Assume ACM caulk)	741,000			-	-	-	468,018	-	-	-	468,018	93,604	561,622	56,162	617,784	123,557	741,341
007	2 GC	011	Program Initiatives - Security Phase VI	Single point of entry.	396,000		-	-	-	-	250,000	-	-	-	250,000	50,000	300,000	30,000	330,000	66,000	396,000
007	2 GC	012	Renovation	Art Classroom 209 - Modernization including ceilings, cubbies, wardrobe units, cabinets, white boards, tack boards, instructional technology (955 SF)	303,000		-	-	-	-	126,096	19,100	26,740	19,100	191,036	38,207	229,243	22,924	252,168	50,434	302,601
007	2 GC	013	Renovation	Carpet removal and replacement (all floors 5,828 SF) - Assume -ACM	120,000		-	-	-	-	75,780	-	-	-	75,780	15,156	90,936	9,094	100,030	20,006	120,036
007	2 GC	014	Renovation	Classroom Modernization including ceiling, cubbies, wardrobe units, cabinets, white boards, tack boards, instructional technology and replacement of moveable partition with new hard partition wall - Second Floor (6870 SF)	2,438,000		-	-	-	-	1,078,590	151,140	151,140	158,010	1,538,880	307,776	1,846,656	184,666	2,031,322	406,264	2,437,586
007	2 GC	015	Renovation	Classroom Modernization including ceilings, cubbies, wardrobe units, cabinets, white boards, tack boards, instructional technology and replacement of moveable partition with new hard partition wall - First Floor (7356 SF)	2,680,000		-	-	-	-	1,154,892	161,832	205,968	169,188	1,691,880	338,376	2,030,256	203,026	2,233,282	446,656	2,679,938
007	2 GC	016	Renovation	Classroom Modernization including ceilings, cubbies, wardrobe units, cabinets, white boards, tack boards, instructional technology and replacement of moveable partition with new hard partition wall - Third Floor (7263 SF)	2,968,000		-	-	-	-	1,140,291	159,786	203,364	370,413	1,873,854	374,771	2,248,625	224,862	2,473,487	494,697	2,968,185

Page 1

RCSD 2015 Comprehensive Facilities Assessment

RCSD Facility Name: #007 - 31 Bryan Street

Page 2

SED Building Name: Virgil Grissom Gross Bldg 68.202 Area (sf): SED Building Number: 007 Site (acres): 2.75 2015\$ Trade breakdown 20% RCSD Trade Item # RCSD Item Category Design / Bid Action Item Name & Description Estimated Priority 2 Priority 3 SITE Project Cost Completed 2 GC 017 Renovation Demolition of ceiling system, installation of plastic sheeting 1,945,000 1,227,636 1,227,636 245,527 1,473,163 147,316 1.620.480 324.096 1,944,575 for protection of existing finishes. Removal of ACM containing Fireproofing on structure. (Assume \$18/sf -68.202 SF) Installation of Fireproofing (Assume 2" - 68,202 SF) 2 GC 018 Renovation 469,000 296,000 296,000 59,200 355,200 35,520 390,720 78,144 468,864 007 2 GC 019 Renovation Library Modernization (2323 SF): Provide new circulation 482,000 304,000 304,000 60,800 364,800 36,480 401,280 80,256 481,536 desk, layout with new carpet, finishes and ceiling. Provide new MEP within this space. Does not include FF&E. (Assume Thermal ACM). 9,000 8,067 7,959 47,756 2 GC 020 Renovation 48.000 13.082 30.149 6.030 36.179 3.618 39.797 Nurse's Suite: Complete gut and renovation. Provide ADA Toilet - 451 SF (Assume ACM flooring) 007 2 GC 022 Renovation Remove and replace ACM ceiling plaster at First Floor 16,000 10,000 2,000 12,000 1,200 13,200 2,640 15,840 (2526 SF) 31,363 2 GC 023 Renovation 31.000 19.800 19.800 3.960 23.760 2.376 5.227 Remove by abatement VAT flooring and install VCT flooring 26.136 all floors (First Floor: 6,686, Second Floor: 4,178 SF, Third Floor: 116 SF = 10,980 Total) (Assume ACM) 007 2 GC 024 Renovation Remove transited panel and replace with exterior cement 2,000 1,500 1,500 300 1,800 180 1,980 396 2,376 Replace ceilings in CA-2, CA-3, CA-4, 119, 119-B, 203, 207, 007 2 GC 025 Renovation 306.000 50.825 38.622 231.730 254.903 305.883 91.458 50.825 193.108 23.173 50.981 2C-1, 2C-2, 2C-3, 221-B, 236, 237, ST-4, ST-5, 303, 304, 304-A, 305, 305-A with new ACT ceilings and lighting all Floor  $\,$ (10,165 SF) 007 2 GC 026 Renovation Replace classroom wardrobes and cabinets in First Floor 3,000 1,800 1,800 360 2,160 216 2,376 475 2,851 Classrooms (144 LF) (Assume ACM flooring) 2 GC 027 Renovation Replace gymnasium wall pads (1,638 SF) 18,000 11,650 11.650 2.330 13.980 1.398 15.378 3.076 18.454 2 GC 028 Renovation Replace serving line (119-B) Improve finishes and quality of 296,000 127,000 35,000 15,000 10,000 187,000 37,400 224,400 22,440 246,840 49,368 296,208 Cafeteria space. Remove and replace ceiling finishes add soffits. (1,976 SF) (Assume non-ACM) 2 GC 029 Renovation Replace interior doors and frames entire building including 428,000 270.000 270,000 54.000 324.000 32,400 356,400 71,280 427,680 hardware. 2 GC 221 Renovation Rehabilitate stacked toilet rooms 234, 235, 332, 333, (747 296,000 107,568 52,500 19,050 7,845 186,963 37,393 224,356 22,436 246,791 49,358 296,149 SF) including new fixtures, piping, exhaust, finishes, partitions and accessories (Assume Thermal ACM) 3 PLMB 001 MEP - HVAC/ Plumbing Replace drinking fountains with electric water coolers in 18,000 10,000 1,250 11,250 2,250 13,500 1,350 14,850 2,970 17.820 corridors CA-1, CA-3, 2C-1, 2C-2 & outside storage 303. 3 PLMB 002 MEP - HVAC/ Plumbing 6,000 6,000 1,200 1,584 9,504 Replace sinks in 236, 245 &246 10,000 7,200 720 7,920 007 3 PLMB 003 MEP - HVAC/ Plumbing Provide pipe labels on domestic san & vent piping within 2,000 1.000 1,000 200 1,200 120 1,320 264 1,584 boiler room and adjoining mechanical spaces 3 PLMB 004 MEP - HVAC/ Plumbing Replace remaining galvanized domestic piping throughout 634,000 400,000 400,000 80,000 480,000 48,000 528,000 105,600 633,600 entire building 007 3 PLMB 005 MEP - HVAC/ Plumbing Replace mop service sink and faucet in janitors closet 204. 3,000 2,000 2,000 400 2,400 240 2,640 528 3,168 007 3 PLMB 006 MEP - HVAC/ Plumbing Renovate Student toilet rooms 121, 122, 108. 22,000 13,600 13,600 2,720 16,320 1,632 17,952 3,590 21,542 3 PLMB 007 MEP - HVAC/ Plumbing Replace drinking fountains in gymnasium 221. 6.000 4,000 4,000 800 4,800 480 5,280 1,056 6,336 150,000 4 HVAC 001 MEP - HVAC/ Plumbing DDC Pneumatic to Electronic Conversion 238,000 150,000 30,000 180,000 18,000 198,000 39,600 237,600 007 4 HVAC 002 MEP - HVAC/ Plumbing Replace (2) Relief Fans 29,000 15,000 3,000 18,000 3,600 21,600 2,160 23,760 4,752 28,512

Date: 3/24/2016

RCSD	Facility Name:	#007 21 Payer Street		Date:	3/24/2016															
		#007 - 31 Bryan Street	L																	
SED B	Building Name:	Virgil Grissom		Gross Bldg	68,202															
SED B	Building Number	: 007		Area (sf): Site (acres):	2.75															
	•			2015 \$				Т	rade breakdo	own					20%		10%		20%	
RCSD	Trade Iten	# RCSD Item Category	Action Item Name & Description	Estimated	Year Priority	Priority 1	Priority 2	Priority 3	SITE	GC	PC	HC	EC	Sub-total	Design / Bid	Bid Day Hard		Total Hard Cost	Soft Cost	Total Project
Bldg #				Project Cost	Completed										Contingency	Cost	Contingency			Cost
007	4 HVAC 003	MEP - HVAC/ Plumbing	Replace Glycol Pump P-5 in Boiler Room	17,000		-	-	-	-	-	-	10,000	1,000	11,000	2,200	13,200	1,320	14,520	2,904	17,424
007	4 HVAC 004	MEP - HVAC/ Plumbing	Replace AHU ( UH-1 ) serving kitchen Area	83,000		-	-	-	-	-	-	50,000	2,500	52,500	10,500	63,000	6,300	69,300	13,860	83,160
007	4 HVAC 005	MEP - HVAC/ Plumbing	Replace AHU-3 Serving Common areas and Gym	127,000		-	-	-	-	-	-	75,000	5,000	80,000	16,000	96,000	9,600	105,600	21,120	126,720
007	5 ELEC 001	MEP - Electrical	Replace Electrical Main Distribution Gear and Upgrade Electrical service to support t future A/C	127,000		-	-	-	-	-	-	-	80,000	80,000	16,000	96,000	9,600	105,600	21,120	126,720
007	5 ELEC 002	MEP - Electrical	Replace Remaining EPCO Panel Boards in the Building (8)	51,000		-	-	-	-	-	-	-	32,000	32,000	6,400	38,400	3,840	42,240	8,448	50,688
007	5 ELEC 003	MEP - Electrical	Replace HID Lighting in Gym with LED	48,000		-	-	-	-	-	-	-	30,000	30,000	6,000	36,000	3,600	39,600	7,920	47,520
007	5 ELEC 004	MEP - Electrical	Replace Master Clock System	71,000		-	-	-	-		-	-	45,000	45,000	9,000	54,000	5,400	59,400	11,880	71,280
007	5 ELEC 005	MEP - Electrical	Replace Public Address System	86,000		-	-	-	-	-	-	-	54,000	54,000	10,800	64,800	6,480	71,280	14,256	85,536
007	5 ELEC 006	MEP - Electrical	Replace Fire Alarm System with Point Addressable Type	428,000		-	-	-		-		-	270,000	270,000	54,000	324,000	32,400	356,400	71,280	427,680
			SUB-TOTAL - FILTERED ITEMS ONLY						191,000	7,777,479	1,024,958	985,169	1,318,698	11,297,304	2,259,461	13,556,765	1,355,676	14,912,441	2,982,488	17,894,930
			Design / Bid Contingency						38,200	1,555,496	204,992	197,034	263,740	2,259,461						
			Bid Day Hard Cost Construction Contingency						229,200	9,332,975 933,297	1,229,950 122,995	1,182,203 118,220	1,582,438 158,244	13,556,765 1,355,676						
			Total Hard Cost						252,120	10,266,272	1,352,945	1,300,423	1,740,681	14,912,441						
			Soft Cost						50,424	2,053,254	270,589	260,085	348,136	2,982,488						
			TOTAL PROJECT COST - FILTERED ITEMS ONLY	17 899 000				-	302,544	12,319,527	1,623,533	1,560,508	2,088,818	17,894,930						
			TOTAL PROJECT COST - TILTERED TILMS ONLY	17,055,000					302,344	12,313,327	1,023,333	1,300,300	2,000,010	17,054,550						
			SUB-TOTAL - ALL ITEMS						191,000	7,777,479	1,024,958	985,169	1,318,698	11,297,304	2,259,461	13,556,765	1,355,676	14,912,441	2,982,488	17,894,930
			Design / Bid Contingency						38,200	1,555,496	204,992	197,034	263,740	2,259,461						
			Bid Day Hard Cost						229,200	9,332,975	1,229,950	1,182,203	1,582,438	13,556,765						
			Construction Contingency						22,920	933,297	122,995	118,220	158,244	1,355,676						
			Total Hard Cost Soft Cost						252,120 50,424	10,266,272 2,053,254	1,352,945 270,589	1,300,423 260,085	1,740,681 348,136	14,912,441 2,982,488						
			TOTAL PROJECT COST - ALL ITEMS	17.899.000					302,544	12,319,527	1,623,533	1,560,508	2,088,818	17.894.930						

Print date 4/5/2016

RCSD Facility Name:	#010 - 353 Congress A	Avenue	Date:	3/16/2016															
SED Building Name:	L. E. Morgan		Gross Bldg	47,543															
SED Building Number:	037		Area (sf): Site (acres):	3.88															
			2015 \$					rade breakdow						20%		10%		20%	
RCSD Trade Item # Bldg #	RCSD Item Category	Action Item Name & Description	Estimated Project Cost	Year Priority Completed	Priority 1	Priority 2	Priority 3	SITE	GC	PC	HC	EC		Design / Bid E Contingency	-	Construction Contingency	Total Hard Cost	Soft Cost	Total Project Cost
010 1 SITE 001	Misc. Bldg. Sys Site Imp./ Acquisition	Reconstruct Bus Drop Off Lane at Congress Avenue (Work included in 2014/2015 CIP RFP)	166,000		-	-	-	105,000	-	-	-	-	105,000	21,000	126,000	12,600	138,600	27,720	166,320
010 1 SITE 002	Misc. Bldg. Sys Site Imp./ Acquisition	Replace Playground and Install Resilient Play Surface (Work included in 2014/2015 CIP RFP)	135,000		-	-	-	85,000	-	-	-	-	85,000	17,000	102,000	10,200	112,200	22,440	134,640
010 1 SITE 003	Misc. Bldg. Sys Site Imp./ Acquisition	Replace Asphalt Pavement at Parking Lot and at Drive/Dumpster Area near Virginia Avenue	158,000		-	-	-	100,000	-	-	-	-	100,000	20,000	120,000	12,000	132,000	26,400	158,400
010 1 SITE 004	Misc. Bldg. Sys Site Imp./ Acquisition	Selective Concrete sidewalk, stone curb, concrete steps including hand rails at various areas West and East of School	32,000		-	-	-	20,000	-	-	-	-	20,000	4,000	24,000	2,400	26,400	5,280	31,680
010 1 SITE 005	Misc. Bldg. Sys Site Imp./ Acquisition	Replace Back stop at Ball Diamond	16,000		-	-	-	10,000	-	-	-	-	10,000	2,000	12,000	1,200	13,200	2,640	15,840
010 1 SITE 006	Misc. Bldg. Sys Site Imp./ Acquisition	Repair Block Retaining Wall at Parking Lot	8,000		-	-		5,000	-	-	-	-	5,000	1,000	6,000	600	6,600	1,320	7,920
010 1 SITE 007	Misc. Bldg. Sys Site Imp./ Acquisition	Replace Wood Fence at Parking Lot	25,000		-	-		16,000	-	-	-	-	16,000	3,200	19,200	1,920	21,120	4,224	25,344
010 2 GC 001	Renovation	Water/moisture mitigation in crawl space and mechanical room areas: Water damage in rooms B-1, B-2, B-4, B-5, B-7, B-13, B-10: possible foundation damp-proofing, drainage mitigation system required. Further investigation required. Allowance. Excessive dampness in crawl spaces - lacks ventilation. Provide mechanical ventilation system.	689,000						150,000	-	280,000	5,000	435,000	87,000	522,000	52,200	574,200	114,840	689,040
010 2 GC 002	Renovation	Mechanical room spaces and basement exit B-13: rehabilitation of wall surfaces due to moisture infiltration; some cracking. Cracking along exterior walls/foundation. Further investigation required. Allowance.	40,000				-	-	25,000	-	-	-	25,000	5,000	30,000	3,000	33,000	6,600	39,600
010 2 GC 003	Renovation	Stair and platform replacement mech rm B-7. Replace steel stair and platform.	10,000				-	-	6,000	-	-	-	6,000	1,200	7,200	720	7,920	1,584	9,504
010 2 GC 004	Building Envelope - Masonry	Masonry rehabilitation: Recessed entry (double doors) at (5) locations. Possible water infiltration to steel head lintel supporting cast-stone head and soffit. Possible excessive corrosion/structural concerns. Further investigation required: Potential remedial work required: remove replace, cast-stone elements and steel lintel - \$10,000/ea location. Some chimney masonry restoration.	79,000			-	-	-	50,000	-	-	-	50,000	10,000	60,000	6,000	66,000	13,200	79,200
010 2 GC 005	Renovation	Rehabilitate interior surface of two roof skylights. Gyp bd finish.	4,000		-	-	-	-	2,500	-	-	-	2,500	500	3,000	300	3,300	660	3,960
010 2 GC 006	Renovation	Exterior wall at roof level around gym/auditorium.  Deteriorating Stucco surface. Remove and replace with EIFS system.	62,000		-	-	-	-	39,400	-	-	-	39,400	7,880	47,280	4,728	52,008	10,402	62,410
010 2 GC 007	Compliance - Asb./ Lead Abate.	Asbestos abatement: flooring rooms: 120, 120-A, 112 and 119. Provide vct and prep floors.	29,000		-	-	-	-	18,050	-	-	-	18,050	3,610	21,660	2,166	23,826	4,765	28,591
010 2 GC 008	Compliance - Asb./ Lead Abate.	Asbestos abatement: miscellaneous acm thermal insulation in the basement areas and first floor including misc flooring removal Cust. 118A. Allowance	158,000		-	-	-	-	100,000	-		-	100,000	20,000	120,000	12,000	132,000	26,400	158,400
010 2 GC 009	Building Envelope - Masonry	Remove masonry chimney and cap at roof.	60,000		-	-	-	-	38,000	-	-	-	38,000	7,600	45,600	4,560	50,160	10,032	60,192

Page 1 RCSD 2015 Comprehensive Facilities Assessment

RCSD	Facility N	ame:	#010 - 353 Congress A	Avenue	Date:	3/16/2016															
SED B	uilding N	ame:	L. E. Morgan		Gross Bldg Area (sf):	47,543															
SED B	uilding N	umber:	037		Site (acres):	3.88															
RCSD	Trade	Item#	RCSD Item Category	Action Item Name & Description	2015 \$ Estimated Project	Year Priority	Priority 1	Priority 2	Tra Priority 3	ade breakdow SITE	vn GC	PC	НС	EC	Sub-total	20% Design / Bid	Bid Day Hard (	10% Construction	Total Hard	20% Soft Cost	Total Project
Bldg # 010	2 GC	010	Renovation	Provide lift- ADA stage accessibility	Cost 36,000	Completed	-	-	-	-	20,000	-	-	2,500	22,500	Contingency 4,500	27,000	2,700	<b>Cost</b> 29,700	5,940	35,640
010	2 GC	011	Misc. Bldg. Sys Stage Rigging	Replace curtains and rigging; replace wood flooring. Replace curtains, provide rigging, theatrical lighting, audio and videos system.	550,000		-	-	-	-	147,100	-	-	200,000	347,100	69,420	416,520	41,652	458,172	91,634	549,806
010	2 GC	012	Renovation	Wood flooring- existing wood flooring beyond useful life; provide vct over plywood underlayment.	129,000		-	-	-	-	81,564	-	-	-	81,564	16,313	97,877	9,788	107,664	21,533	129,197
010	2 GC	013	Renovation	Renovate balcony: Rehabilitate balcony wood flooring and provide auditorium seating. Paint walls.	100,000		-	-	-	-	63,120	-	-	-	63,120	12,624	75,744	7,574	83,318	16,664	99,982
010	2 GC	014	Program Initiatives - Acad. Improve/ Init.	Renovate music room: Renovate music room to include removal and replacement of flooring and ceiling finishes, cabinetry, white boards, tack boards, lighting and associated HVAC work.	162,000		-	-	-		61,000	6,050	22,050	13,250	102,350	20,470	122,820	12,282	135,102	27,020	162,122
010	2 GC	015	Renovation	Renovate nurses suite: Renovate nurses suite to include alterations to construct accessible toilet room. Remove and replace flooring and ceiling finishes. Provide sink and associated cabinetry. Provide secure medication storage and refrigerator. Replace nurse's suite hvac and toilet exhaust	176,000		-				48,400	11,850	44,575	6,500	111,325	22,265	133,590	13,359	146,949	29,390	176,339
010	2 GC	016	Building Envelope - Windows/ Doors	Exterior door replacement: Remove existing exterior doors, frames and transoms at exterior and classroom exits; replace with aluminum frame and FRP & AMP door systems.	249,000		-				157,350	-	-	-	157,350	31,470	188,820	18,882	207,702	41,540	249,242
010	2 GC	017	Renovation	Replace exterior steps from (3) classrooms. Eliminate step down from classroom.	57,000			-	-	-	36,000	-	-	-	36,000	7,200	43,200	4,320	47,520	9,504	57,024
010	2 GC	018	Building Envelope - Windows/ Doors	Window replacement - Remove existing single glazed alum awning/hopper windows (87 openings) and replace with dual glazed window system with integral blinds. Provide security screens.	1,277,000				-	-	806,440	-	-	-	806,440	161,288	967,728	96,773	1,064,501	212,900	1,277,401
010	2 GC	019	Building Envelope - Roofing	Roof rehabilitation: sbs modified roof	1,473,000		-	-	-	-	929,850	-	-	-	929,850	185,970	1,115,820	111,582	1,227,402	245,480	1,472,882
010	2 GC	020	Building Envelope - Masonry	Parapet rehabilitation: Repointing of first and second story parapet. Minor rehabilitation	130,000			-	-	-	82,250	-	-	-	82,250	16,450	98,700	9,870	108,570	21,714	130,284
010	2 GC	021	Building Envelope - Masonry	Masonry rehabilitation: Allowance for ongoing masonry rehabilitation (excluding parapets)	69,000		-	-	-	-	43,827	-	-	-	43,827	8,765	52,592	5,259	57,852	11,570	69,422
010	2 GC	022	Renovation	Replace classroom sinks and bubblers - Remove and replace classroom sink with bubbler including cabinets in rooms 107,108,110,112, 116,119, 125,126,127,130,131,132	156,000	-	-	-	-	-	33,300	65,000	-	-	98,300	19,660	117,960	11,796	129,756	25,951	155,707
010	2 GC	023	Misc. Bldg. Sys Toilet room renov.	Toilet room rehabilitation - Rehabilitate single user toilet rooms 100-C1 including new water closet, piping, exhaust, finishes, partitions and accessories	29,000		-	-	-	-	9,000	5,000	1,400	3,000	18,400	3,680	22,080	2,208	24,288	4,858	29,146
010	2 GC	024	Misc. Bldg. Sys Toilet room renov.	Toilet room rehabilitation - Rehabilitate single user toilet rooms 136B, 118B including new water closet and lav, piping, exhaust, finishes, partitions and accessories	55,000		-	-	-	-	18,000	10,000	2,800	4,000	34,800	6,960	41,760	4,176	45,936	9,187	55,123

Page 2 RCSD 2015 Comprehensive Facilities Assessment

RCSD Facility Name:	#010 - 353 Congress	Avenue	Date:	3/16/2016															
SED Building Name:	L. E. Morgan		Gross Bldg Area (sf):	47,543															
SED Building Number:	037		Site (acres):	3.88															
RCSD Trade Item#	RCSD Item Category	Action Item Name & Description	2015 \$ Estimated Project	Year Priority	Priority 1	Priority 2	Priority 3	rade breakdow SITE	rn GC	PC	нс	EC	Sub-total		-	10% Construction	Total Hard	Soft Cost	Total Project
Bldg # 010 4 HVAC 006	MEP - HVAC/ Plumbing	Office 133 - The space lacks mechanical ventilation. Provide a ventilation system for the space.	25,000	Completed	-	-	-	-	-	-	15,500	-	15,500	3,100	18,600	1,860	20,460	4,092	24,552
010 4 HVAC 007	MEP - HVAC/ Plumbing	Toilet Exhaust Grilles - Replace exhaust grilles in Toilet 136B and 122.	3,000		-	-	-	-	-	-	2,000	-	2,000	400	2,400	240	2,640	528	3,168
010 4 HVAC 008	MEP - HVAC/ Plumbing	Toilet Exhaust Systems - Clean the Toilet exhaust systems.	4,000		-	-	-	-	-	-	2,500	-	2,500	500	3,000	300	3,300	660	3,960
010 4 HVAC 009	MEP - HVAC/ Plumbing	Art Room - Provide a Vent-A-Kiln and a general exhaust system to the Art Room.	40,000		-	-	-	-		-	25,000	-	25,000	5,000	30,000	3,000	33,000	6,600	39,600
010 4 HVAC 010	MEP - HVAC/ Plumbing	Custodial Office - The space lacks mechanical ventilation. Provide a ventilation system for the space.	20,000		-	-	-		1	-	12,500	-	12,500	2,500	15,000	1,500	16,500	3,300	19,800
010 4 HVAC 011	MEP - HVAC/ Plumbing	Custodial Office Toilet - The exhaust system has reached the end of it's useful life. Replace the exhaust system with a roof mounted system.	14,000		-	-	·	-	-		9,000	-	9,000	1,800	10,800	1,080	11,880	2,376	14,256
010 4 HVAC 013	MEP - HVAC/ Plumbing	Kitchen Ovens - Provide exhaust hoods and ansul systems to the existing kitchen cooking equipment.	32,000		-	-			-	-	20,000	-	20,000	4,000	24,000	2,400	26,400	5,280	31,680
010 4 HVAC 014	MEP - HVAC/ Plumbing	Toilet 103A - Tie the existing exhaust fan into the building DDC system.	4,000		-		-		-	-	2,500	-	2,500	500	3,000	300	3,300	660	3,960
010 4 HVAC 015	MEP - HVAC/ Plumbing	Library - Replace the Library unit ventilator.	24,000		-			-	-	-	15,000	-	15,000	3,000	18,000	1,800	19,800	3,960	23,760
010 4 HVAC 016	MEP - HVAC/ Plumbing	Dryer Exhaust - Vent the dryer in Classroom 115 to the building exterior.	4,000				-	-	-	-	2,500	-	2,500	500	3,000	300	3,300	660	3,960
010 4 HVAC 017	MEP - HVAC/ Plumbing	Classroom 115 - Provide a recirculating range hood and a general exhaust system to the space.	24,000			-	-	-	-	-	15,000	-	15,000	3,000	18,000	1,800	19,800	3,960	23,760
010 4 HVAC 018	MEP - HVAC/ Plumbing	Office 114 - The space lacks mechanical ventilation. Provide a ventilation system for the space.	25,000		-		-	-	-	-	15,500	-	15,500	3,100	18,600	1,860	20,460	4,092	24,552
010 4 HVAC 019	MEP - HVAC/ Plumbing	Data Closet 120A - Provide a ductless split system to the Data Closet.	20,000			-	-	-	-	-	12,500	-	12,500	2,500	15,000	1,500	16,500	3,300	19,800
010 4 HVAC 020	MEP - HVAC/ Plumbing	Custodial Closet 113A - Extend the adjacent gang toilet exhaust system to serve the space.	4,000		-	-	-	-	-	-	2,500	-	2,500	500	3,000	300	3,300	660	3,960
010 4 HVAC 021	MEP - HVAC/ Plumbing	Office 138A- The space lacks mechanical ventilation.  Provide a ventilation system for the space.	25,000		-	-	-	-	-	-	15,500	-	15,500	3,100	18,600	1,860	20,460	4,092	24,552
010 4 HVAC 022	MEP - HVAC/ Plumbing	Office 138B- The space lacks mechanical ventilation. Provide a ventilation system for the space.	25,000		-	-	-	-	-	-	15,500	-	15,500	3,100	18,600	1,860	20,460	4,092	24,552
010 4 HVAC 023	MEP - HVAC/ Plumbing	Office 203- The space lacks mechanical ventilation. Provide a ventilation system for the space.	24,000		-	-	-	-	-	-	15,000	-	15,000	3,000	18,000	1,800	19,800	3,960	23,760
010 4 HVAC 024	MEP - HVAC/ Plumbing	Office 202- The space lacks mechanical ventilation. Provide a ventilation system for the space.	24,000		-	-	-	-	-	-	15,000	-	15,000	3,000	18,000	1,800	19,800	3,960	23,760
010 4 HVAC 025	MEP - HVAC/ Plumbing	Stair #1 - Repipe the existing radiation and tie into the DDC system.	6,000		-	-	-	-	-	-	3,500	-	3,500	700	4,200	420	4,620	924	5,544
010 4 HVAC 026	MEP - HVAC/ Plumbing	Relief Hoods - Replace approximately 17 roof mounted relief hoods.	108,000		-	-	-	-	-	-	68,000	-	68,000	13,600	81,600	8,160	89,760	17,952	107,712
010 4 HVAC 027	MEP - HVAC/ Plumbing	Intake Penthouse - Rebuild the roof mounted intake hood, including new dampers and louvers.	24,000		-	-	-	-	-	-	15,000	-	15,000	3,000	18,000	1,800	19,800	3,960	23,760

Page 4 RCSD 2015 Comprehensive Facilities Assessment Print date 4/5/2016

RCSD F	acility Name:	#010 - 353 Congress	s Avenue	Date:	3/16/2016															
SED Bu	ilding Name:	L. E. Morgan		Gross Bldg	47,543															
SED Bu	ilding Number:	037		Area (sf): Site (acres):	3.88															
	J			2015 \$				Т	rade breakdo	wn					20%		10%		20%	
RCSD Bldg #	Trade Item#	RCSD Item Category	Action Item Name & Description	Estimated Project Cost	Year Priority Completed	Priority 1	Priority 2	Priority 3	SITE	GC	PC	НС	EC		Design / Bid Contingency	Bid Day Hard Cost	Construction Contingency	Total Hard Cost	Soft Cost	Total Project Cost
	4 HVAC 028	MEP - HVAC/ Plumbing	Exhaust Fans - Replace approximately 13 roof mounted exhaust fans.	200,000	completed	-	-	-	-	-	-	126,000	-	126,000	25,200	151,200	15,120	166,320	33,264	199,584
010	4 HVAC 029	MEP - HVAC/ Plumbing	Refrigerant Piping Systems - Replace insulation and provide Alumaguard jacketing on existing refrigerant piping systems.	3,000		-	-	-	-	-	-	2,000	-	2,000	400	2,400	240	2,640	528	3,168
010	4 HVAC 030	MEP - HVAC/ Plumbing	DDC Systems - Upgrade the Network Controller and replace pneumatic valves and damper actuators.	143,000		-	-	-	-	-	-	90,000	-	90,000	18,000	108,000	10,800	118,800	23,760	142,560
010	5 ELEC 001	MEP - Electrical	Replace MDP - Replace MDP due to moisture problems. Backbox and cover are rusted; shall be installed off wall	158,000		-	-	-			-	-	100,000	100,000	20,000	120,000	12,000	132,000	26,400	158,400
010	5 ELEC 002	MEP - Electrical	Replace auditorium/gymnasium lighting - Replace auditorium/gymnasium lighting (excluding stage lighting).	55,000		-	-	-	-		-	-	35,000	35,000	7,000	42,000	4,200	46,200	9,240	55,440
010	5 ELEC 003	MEP - Electrical	Replace emergency generator - Replace emergency generator and separate life safety and equipment circuits with 2 ATS's. Does not include costs to construct 2 hour fire resistance rated room or allocate to exterior	338,000		-	-			13,200	-	-	200,000	213,200	42,640	255,840	25,584	281,424	56,285	337,709
010	5 ELEC 004	MEP - Electrical	Replace fire alarm system - Replace fire alarm and detection system with point addressable system and add strobes to classrooms. Add exterior rated strobes in courtyards.	356,000		-				-	-	-	225,000	225,000	45,000	270,000	27,000	297,000	59,400	356,400
010	5 ELEC 005	MEP - Electrical	Add crawlspace lighting and storage rooms lighting off boiler rooms - Add crawlspace lighting in areas with dirt floors and storage rooms off of boiler rooms	32,000		7	-	-	-	-	-	-	20,000	20,000	4,000	24,000	2,400	26,400	5,280	31,680
010	5 ELEC 006	MEP - Electrical	Add/replace exit signs - Add exit signs at classroom exterior doors; replace exterior exits in courtyards (19)	32,000		/_		-	-	-	-	-	20,000	20,000	4,000	24,000	2,400	26,400	5,280	31,680
010	5 ELEC 007	MEP - Electrical	Replace synchronous clock system - Replace obsolete synchronous clock system with wireless GPS type	63,000		-	-	-	-	-	-	-	40,000	40,000	8,000	48,000	4,800	52,800	10,560	63,360
010	5 ELEC 008	MEP - Electrical	Building mounted and exit discharge lighting - Replace building mounted and exit discharge lighting	40,000		-	-	-	-	-	-	-	25,000	25,000	5,000	30,000	3,000	33,000	6,600	39,600
010	5 ELEC 009	MEP - Electrical	Add ceiling fans - Add ceiling fans to all classrooms (approx. 25)	40,000		-	-	-	-	-	-	25,000	-	25,000	5,000	30,000	3,000	33,000	6,600	39,600
010	5 ELEC 010	MEP - Electrical	Add CO detection to fire alarm system	16,000		-	-	-	-	-	-	-	10,000	10,000	2,000	12,000	1,200	13,200	2,640	15,840
			SUB-TOTAL - FILTERED ITEMS ONLY						341,000	3,200,301	351,400	1,045,725	942,750	5,881,176	1,176,235	7,057,411	705,741	7,763,152	1,552,630	9,315,783
			Design / Bid Contingency Bid Day Hard Cost						68,200 409,200	640,060 3,840,361	70,280 421,680	209,145 1,254,870	188,550 1,131,300	1,176,235 7,057,411						
			Construction Contingency						40,920	384,036	42,168	125,487	113,130	705,741						
			Total Hard Cost						450,120	4,224,397	463,848	1,380,357	1,244,430	7,763,152						
			Soft Cost TOTAL PROJECT COST - FILTERED ITEMS ONLY	9,321,000		-	-	-	90,024 <b>540,144</b>	844,879 <b>5,069,277</b>	92,770 <b>556,618</b>	276,071 <b>1,656,428</b>	248,886 <b>1,493,316</b>	1,552,630 <b>9,315,783</b>						
			SUB-TOTAL - ALL ITEMS Design / Bid Contingency						<b>341,000</b> 68,200	<b>3,200,301</b> 640,060	<b>351,400</b> 70,280	<b>1,045,725</b> 209,145	<b>942,750</b> 188,550	<b>5,881,176</b> 1,176,235	1,176,235	7,057,411	705,741	7,763,152	1,552,630	9,315,783
			Bid Day Hard Cost Construction Contingency						409,200 40,920	3,840,361 384,036	421,680 42,168	1,254,870 125,487	1,131,300 113,130	7,057,411 705,741						
			Total Hard Cost						450,120	4,224,397	463,848	1,380,357	1,244,430	7,763,152						
			Soft Cost TOTAL PROJECT COST - ALL ITEMS	9,321,000		-	-	-	90,024 <b>540,144</b>	844,879 <b>5,069,277</b>	92,770 <b>556,618</b>	<sup>276,071</sup> <b>1,656,428</b>	248,886 <b>1,493,316</b>	1,552,630 <b>9,315,783</b>						

RCSD 2015 Comprehensive Facilities Assessment Page 5

Print date 4/5/2016

RCSD Facility Name:	#016 - 321 Post Avenue	Date:	3/15/2016
SED Building Name:	J. W. Spencer	Gross Bldg	70,684

SED Building Name:
SED Building Number:

J. W. Spencer

Gross Bldg
Area (sf):
Site (acres):

3.82

March   Control   Contro	SED Building Number: <b>0-016</b>		Site (acres):	3.82															
March   Marc			2015 \$															20%	
Section   Sect		Action Item Name & Description		Year Completed Priority	Priority 1	Priority 2	Priority 3	SITE	GC	PC	нс	EC	Sub-total		-			Soft Cost	-
Application	016 1 SITE 001 Misc. Bldg. Sys Site Imp./	Stone curb replacement, Adjacent Concrete Walk replacement, Selective Parking Bumper Rail Replacement,			-	-	-	95,000	-	-	-	-	95,000	19,000		11,400		25,080	150,480
Acquirement		at parking lot entrance need repairs/replacing. Classroom 2nd exit steps need repairs. Various exit doors have either concrete or Medina stone steps. Repair concrete stairs at	133,000		-	-	-	·	84,046	-	-	-	84,046	16,809	100,855	10,086	110,941	22,188	133,129
Proc.   Proc			87,000		-	-	-	55,000	-	-	-	-	55,000	11,000	66,000	6,600	72,600	14,520	87,120
Procedure   Proc		70A, 107A, 109A, 116C, 119A, 204A, 205A, 304A, 305A including new fixtures, piping, exhaust, finishes, partitions	1,054,000		-	-			388,100	180,000	68,850	28,350	665,300	133,060	798,360	79,836	878,196	175,639	1,053,835
And replace map alink a causable (dated related stated related paths per Replace well) (flor and calling finither. Provide Intelling and accessible.	, ·	rooms 10A, 20A, 101B, 109, 116A, 116B, 126, 127, 114, 208A, 208B, 305B including new water closet and lav, piping,	312,000			-			108,000	60,000	16,800	12,000	196,800	39,360	236,160	23,616	259,776	51,955	311,731
has a window of curst and facts mechanical ventilation. Provide a ventilation system with af c for the space.    1016   2 GC   005   Renovation   Main Office Suite and Entry: Security upgrades. Renovate office area (main and principals office, small toilet room, and entry vestibile = 106: 51, Replace the Main Office Suite Holm Office Holm O		and replace mop sinks at custodial closets At corridor 1C4, 1A. Provided ducted exhaust system. Replace wall, floor and ceiling finishes. Provide shelving and accessories.							5,000	10,000	-	-	15,000	3,000	18,000	1,800	19,800	3,960	23,760
office area (main and principal's office, small toilet room, and entry vestibule. 1055 f), Replace the Main Office Suite HYAC system.  1016 2 GC 006 Renovation Stage: provide portable stage ADA lift 32,880 - 20,000 - 20,000 - 20,000 - 24,000 2,400 25,800 5,280 31,6  1016 2 GC 007 Renovation Exterior Route: 3 accessible entrances (no steps or stairs). 1 51,000 - 32,402 - 32,402 6,480 38,882 3,888 42,771 8,554 51,3  (But main entrance (1915 addition), 12 GE the Kindergarten wing (1980 addition), 12 GE the Kinderg	016 2 GC 004 Renovation	has a window a/c unit and lacks mechanical ventilation.	131,000		4		-	-	21,930	9,800	46,000	4,675	82,405	16,481	98,886	9,889	108,775	21,755	130,530
Exterior Route: 3 accessible entrances (no steps or stairs), 1 51,000	016 2 GC 005 Renovation	office area (main and principal's office, small toilet room, and entry vestibule - 1065 sf). Replace the Main Office Suite				-	-	-	66,030	21,300	53,950	18,637	159,917	31,983	191,900	19,190	211,090	42,218	253,309
@ the main entrance (1915 addition), 1 @ the 1971 addition (doors do not appear wide enough) & 1 @ the kindergarten wing (1980 addition). Back entrance at parking lot is not accessible. Provide accessible ramp and entry off-of rear parking area.  016  2 GC  008  Renovation	016 2 GC 006 Renovation	Stage: provide portable stage ADA lift	32,000		-	-	-	-	20,000	-	-	-	20,000	4,000	24,000	2,400	26,400	5,280	31,680
at main entry corridor and in various classrooms. Replace wood flooring in gym and 1915 1st and 2nd floor corridors.  016 2 GC 009 Renovation Resilient Flooring - Replacement: VCT flooring in corridors 253,000 159,918 159,918 31,984 191,902 19,190 211,092 42,218 253,3 and non-classroom spaces. Corridors are uneven and has resulted in cracked, broken tile. Some tile is missing. Second floor has some linoleum. 1971 Addition: VAT floor tile in cafeteria, quarry tile in Kitchen. Replace all resilient flooring	016 2 GC 007 Renovation	@ the main entrance (1915 addition), 1 @ the 1971 addition (doors do not appear wide enough) & 1 @ the kindergarten wing (1980 addition). Back entrance at parking lot is not accessible. Provide accessible ramp and entry off-of rear	51,000		-	-	-	-	32,402	-	-	-	32,402	6,480	38,882	3,888	42,771	8,554	51,325
and non-classroom spaces. Corridors are uneven and has resulted in cracked, broken tile. Some tile is missing. Second floor has some linoleum. 1971 Addition: VAT floor tile in cafeteria, quarry tile in Kitchen. Replace all resilient flooring	016 2 GC 008 Renovation	at main entry corridor and in various classrooms. Replace	109,000		-	-	-	-	68,691	-	-	-	68,691	13,738	82,429	8,243	90,672	18,134	108,807
	016 2 GC 009 Renovation	and non-classroom spaces. Corridors are uneven and has resulted in cracked, broken tile. Some tile is missing. Second floor has some linoleum. 1971 Addition: VAT floor tile in cafeteria, quarry tile in Kitchen. Replace all resilient flooring	253,000		-	-	-	-	159,918	-	-	-	159,918	31,984	191,902	19,190	211,092	42,218	253,310

Page 1 RCSD 2015 Comprehensive Facilities Assessment

Print date 4/6/2016

RCSD Facility Name:	#016 - 321 Post Avenu	ue	Date:	3/15/2016															
SED Building Name:	J. W. Spencer		Gross Bldg	70,684															
SED Building Number:	-		Area (sf): Site (acres):	3.82															
			2015 \$				Tra	de breakdow	'n					20%		10%		20%	
RCSD Trade Item# Bldg#	RCSD Item Category	Action Item Name & Description	Estimated Project Cost	Year Completed Priority	Priority 1	Priority 2	Priority 3	SITE	GC	PC	НС	EC	Sub-total	Design / Bid E	•	Construction Contingency	Total Hard Cost	Soft Cost T	Total Project Cost
	Renovation	Carpet: In some Offices and Library. Mostly throw type carpets in classrooms. Replace all carpet.	236,000		-	-	-	-	149,000	-	-	-	149,000	29,800	178,800	17,880	196,680	39,336	236,016
016 2 GC 011	Renovation	Paint all interior wall surface all floors excludes classroom spaces.	206,000		-	-	-	-	129,735	-	-	-	129,735	25,947	155,682	15,568	171,250	34,250	205,500
016 2 GC 012	Renovation	Stage: Wood floor needs refinishing. Replace wood floors and repaint stage walls.	15,000		-	-	-	-	9,634	-	-	-	9,634	1,927	11,561	1,156	12,717	2,543	15,260
016 2 GC 013	Misc. Bldg. Sys Stage Rigging	Stage rigging-Replacement: Missing back curtains. Main biparting curtain is torn and needs to be replaced. Curtains are not inherently flame treated. Stage has valance. Provide for complete stage rigging and curtain replacement, audio and video system; theatrical lighting included in EC costs.	358,000		-	-	-		161,107	-	-	65,000	226,107	45,221	271,328	27,133	298,461	59,692	358,153
016 2 GC 014	Renovation	1 teaching station provided, 2 basketball hoops, wall pads on columns, wall pads on some walls. Some acoustic wall panels. Acoustic panels need to be cleaned. Replace bb backstops with motorized version; replace wall padding and acoustical panels.	62,000		-	-			39,100		-	-	39,100	7,820	46,920	4,692	51,612	10,322	61,934
016 2 GC 015	Renovation	Kitchen / Food Service Equipment - Replacement: Warming Kitchen. Minimal equipment. Provide for hybrid kitchen servery as per School 46. Kitchen equipment included.	487,000		-				157,231	150,000	-	-	307,231	61,446	368,677	36,868	405,545	81,109	486,654
016 2 GC 016	Renovation	Elevators, Lifts and Escalators - Modernization: Elevator at 3 story portion of building(1995). Access to all floors except basement. Elevator needs maintenance. Handicap lift in Library for access to Cafeteria. Provide elevator modernization. Replace smoke hatch and tie into fire alarm system.	151,000		-				95,161	-	-	-	95,161	19,032	114,193	11,419	125,613	25,123	150,735
016 2 GC 017	Renovation	Interior Stairs - Replacement: Metal stairs with slate & concrete treads. Concrete treads have metal nosing's. 1 metal pan stair with vinyl treads over assumed concrete. 2 wood stairs. Worn condition. Replace two wood stairs with metal stair and concrete pan.	36,000				-	-	22,864	-	-	-	22,864	4,573	27,437	2,744	30,180	6,036	36,217
016 2 GC 018	Renovation	Interior Doors & Hardware - Replacement: Older Classrooms typically stile & rail, 5 panel wood doors, wood frames & transoms, but varies throughout the school. Hardware includes a mix of latches with levers & knobs, no closers. Exit doors have panic devices. None are rated. Replace all door hardware. Replace all doors / frames and wired glass vision panels. Student occupied rooms with doors giving onto corridor - provide Sentronic hold-open /closer with electronic release and smoke detectors at (52) locations.	987,000			-	-	-	597,401	·	-	26,000	623,401	124,680	748,081	74,808	822,889	164,578	987,467
016 2 GC 019	Renovation	Corridors, Trim - Replacement: Generally wood trim, chair rail and base. Should minimally be refinished, replaced would be better. No trim at 1980 Addition. Replace in kind corridor wood trim, chair rail and base.	24,000		-	-	-	-	15,163	-	-	-	15,163	3,033	18,196	1,820	20,015	4,003	24,018
016 2 GC 020	Renovation	Ceilings - Replacement: General Building: Typically suspended tile & grid with plaster above (typically non-glacier tile). Some plaster ceilings (asbestos). Some metal ceilings. Kitchen has perforated metal ceilings. Cafeteria has painted exposed structure. Gym: Acoustical tile on furring. Full ceiling replacement excludes classrooms spaces.	367,000		-	-	-	-	231,876	-	-	-	231,876	46,375	278,251	27,825	306,076	61,215	367,292

Page 2 RCSD 2015 Comprehensive Facilities Assessment

Print date 4/6/2016

RCSD Facility Name:	#016 - 321 Post Avenue	Date:	3/15/2016
SED Building Name:	J. W. Spencer	Gross Bldg	70,684

SED Building Number: 0-016 Site (acres): 3.82

SED Building Number: <b>0-016</b>		Site (acres):	3.82															
		2015 \$					Frade breakdo						20%		10%		20%	
RCSD Trade Item # RCSD Item Category Bldg #	Action Item Name & Description	Estimated Project Cost	Year Completed Priority	Priority 1	Priority 2	Priority 3	SITE	GC	PC	НС	EC	Sub-total	Design / Bid Contingency	Bid Day Hard Cost	Construction Contingency	Total Hard Cost	Soft Cost	Total Project Cost
016 2 GC 021 Renovation	Louvers / Grilles: Ground level louvers show wear and tear, dents. Upper level louvers/grilles appear to be in fair condition. Replace all louvers.	37,000		-	-	-	-	23,270	-	-	-	23,270	4,654	27,924	2,792	30,716	6,143	36,860
016 2 GC 022 Renovation	Skylights - Replacement: Skylight at 2nd floor roof needs to be replaced. Boiler room clerestory should be replaced. Replace all roof skylights.	50,000		-	-	-	-	31,558	-	-	-	31,558	6,312	37,870	3,787	41,657	8,331	49,988
016 2 GC 023 Renovation	Windows - Replacement: Aluminum double hung windows done prior to 1998. Typically single pane glazing and non-thermally broken. Replace windows and add security screens.	1,430,000		-	-	-		902,972	-	-	-	902,972	180,594	1,083,566	108,357	1,191,923	238,385	1,430,308
016 2 GC 024 Building Envelope - Windows/ Doors	Exterior Doors - Replacement: Typically hollow metal doors, frames & transoms. Doors & frames are rusting. All exterior doors & frames need to be replaced. Roof access door to 3 story roof is metal covered wood and needs to be replaced. Replacement all exterior hm doors and frames/transoms including roof access door. Provide frp doors with aluminum frames and transoms.	153,000		-				96,576	-	-	-	96,576	19,315	115,891	11,589	127,480	25,496	152,976
016 2 GC 025 Building Envelope - Masonry	Parapets - Rehabilitation: Various brick parapets in various conditions. Parapets are generally covered in either black mastic or SPF (Spray Polyurethane Foam - Spray applied over everything) Roof flashings need to be recaulked. Remove SPF and original roofing membrane from backside of parapet. Reflash parapet with SBS membrane. Repair masonry.	266,000						167,670	-	-	-	167,670	33,534	201,204	20,120	221,324	44,265	265,589
016 2 GC 026 Building Envelope - Masonry	Chimneys - Masonry Rehabilitation. Brick. Repoint. Tall Original Chimney. Probably should be torn down, replaced by modern style. Remove to 1st floor and recap with caststone.	51,000				-	-	32,505	-	-	-	32,505	6,501	39,006	3,901	42,907	8,581	51,488
016 2 GC 027 Renovation	Columns - Steel Column Repair. Steel columns in basement/crawl space. Column repairs done at 1920 addition in 2000. Columns at 1915, 1917 & 1920 additions first floor. 1920 Addition - corridor has dropped along west wall; differential movement of footing in crawl space. Shore-up west corridor wall and structure from crawl space. Remove and replace existing footings and pipe columns. Jack up west corridor wall 1/4 " increments (total 2' =/-).					-	-	17,496	-	-	-	17,496	3,499	20,995	2,100	23,095	4,619	27,714
016 2 GC 028 Renovation	Exterior Walls - Masonry Rehabilitation. Brick and masonry bearing walls. Some repointing required. Various cast stones have cracks or are missing pieces. Severe brick spalling around courtyard. Brick needs to be cleaned. Repoint brick masonry, repair / replace damaged cast stone units, replace spalled brick severe at courtyard. Clean masonry.	277,000		-	-	-	-	174,960	-	-	-	174,960	34,992	209,952	20,995	230,947	46,189	277,137
016 2 GC 029 Renovation	Structural Floors - Wood Floor Structure Re-habilitation: Original building: 1st floor is slab on grade, upper floors are wood joists and decking. Boiler Room: Slab on Grade. 1912 addition: Same as original building.1915, 1917, 1920 additions: 2x12 joists with 1x6 subfloor on steel beams & columns or bearing walls.1971 addition (Cafeteria): Slab on grade. 1980 addition (KG wing): spancrete on bearing walls. 1995 addition: Slab on grade. Rehabilitate / replace deteriorated wood floor structure at original building and 1912, 1915, 1917, 1920 additions.	1,115,000		-	-	-	-	703,934		-	-	703,934	140,787	844,721	84,472	929,193	185,839	1,115,031

RCSD Fa	cility Na	me:	#016 - 321 Post Avenu	ie	Date:	3/15/2016															
SED Buil	ding Nar	me:	J. W. Spencer		Gross Bldg	70,684															
SED Building Number: <b>0-016</b>		0-016		Area (sf): Site (acres):	3.82																
RCSD	Trade	Item#	RCSD Item Category	Action Item Name & Description	2015 \$ Estimated Project	Year Completed Priority	Priority 1	Priority 2	Tr Priority 3	ade breakdo	wn GC	PC	НС	EC	Sub-total	20% Design / Bid	Bid Day Hard	10% Construction	Total Hard	20% Soft Cost	Total Project
Bldg # 016	2 GC	030	Renovation	Foundation Rehabilitation & Damp-proofing: Existing	Cost 148,000		-	-	-	-	93,672	-	-	-	93,672	Contingency 18,734	Cost 112,406	Contingency 11,241	Cost 123,647	24,729	Cost 148,376
				concrete - OK condition - Dampness in parts. Substantial maintenance in some areas. Rehabilitate deteriorated foundation & provide damproofing at areas of water infiltration into crawl space	,						,				·	ŕ	·	·	ŕ	,	·
016	2 GC	031	Renovation	Paint Storage Room - Provide an exhaust system for the space.	21,000		-	-	-	-	1,000	-	12,500	-	13,500	2,700	16,200	1,620	17,820	3,564	21,384
016	2 GC	032	Building Envelope - Masonry	Masonry Rehabilitation: ongoing masonry repair repointing.	392,000		-	-	-	-	247,400	-	-	-	247,400	49,480	296,880	29,688	326,568	65,314	391,882
016	2 GC	033	Renovation	Classroom Pivoting Wardrobe replacement: 7 classrooms	172,000		-	-	-	-	108,500	-	-	-	108,500	21,700	130,200	13,020	143,220	28,644	171,864
016	2 GC	034	Renovation	Classroom rehabilitation: replace flooring, ceilings casework; repaint; replace mep systems. (PC cost is to add classroom sinks-delete if not needed)	6,116,000		-	-	-		2,756,713	128,823	578,569	397,057	3,861,162	772,232	4,633,394	463,339	5,096,734	1,019,347	6,116,081
016	2 GC	035	Renovation	Library habilitation: replace flooring ceilings, repaint and mep systems	603,000		-	-	-		268,800	15,680	57,120	39,200	380,800	76,160	456,960	45,696	502,656	100,531	603,187
016	2 GC	036	Building Envelope - Roofing	Replace entire roof: sbs roofing system. Add lightning protection.	1,929,000		-	-	-	-	1,217,725	-	-	-	1,217,725	243,545	1,461,270	146,127	1,607,397	321,479	1,928,876
016	2 GC	037	Renovation	Replace classroom sinks and bubblers - Remove and replace classroom sink with bubbler including cabinets in rooms 30,40,50,70,90, corridor 2C2, corridor 3C1 (see also GC item 034)	74,000		-	1			16,800	30,000	-	-	46,800	9,360	56,160	5,616	61,776	12,355	74,131
016	3 PLMB	002	MEP - HVAC/ Plumbing	Replace water closet flush valves - Replace manual flush valves with sensor type at rooms 103A, 107C	2,000				-	-	-	1,500	-	-	1,500	300	1,800	180	1,980	396	2,376
016	3 PLMB	003	MEP - HVAC/ Plumbing	Replace urinal flush valves - Replace manual flush valves with sensor type at rooms 103A(2),	2,000			-	-	-	-	1,500	-	-	1,500	300	1,800	180	1,980	396	2,376
016	3 PLMB	004	MEP - HVAC/ Plumbing	Replace lavatory faucets - Replace non metering faucet with manual metering type at rooms 107C	1,000			-	-	-	-	500	-	-	500	100	600	60	660	132	792
016	3 PLMB	005	MEP - HVAC/ Plumbing	Replace drinking fountains - Replace corridor drinking fountains with water coolers at corridor 1C2, 1C6,1C9	10,000		1	-	-	-	-	6,000	-	-	6,000	1,200	7,200	720	7,920	1,584	9,504
016	3 PLMB	006	MEP - HVAC/ Plumbing	Provide bottle fillers - Provide 3 bottle fillers in location per the district. (requires replacement of electric water coolers)	7,000		-	-	-	-	-	4,500	-	-	4,500	900	5,400	540	5,940	1,188	7,128
016	3 PLMB	007	MEP - HVAC/ Plumbing	Replace domestic booster pump - Replace 1999 domestic duplex booster pump in Boiler room B5.	63,000		-	-	-	-	-	40,000	-	-	40,000	8,000	48,000	4,800	52,800	10,560	63,360
016	3 PLMB	800	MEP - HVAC/ Plumbing	Replace water heaters - replace 2005 100 gal water heater in Boiler room B5 with high efficiency package type.	48,000		-	-	-	-	-	30,000	-	-	30,000	6,000	36,000	3,600	39,600	7,920	47,520
016	3 PLMB	009	MEP - HVAC/ Plumbing	Replace all sanitary piping - Replace all sanitary piping, risers etc within rooms to be renovated. (allow 10K/Rm)	158,000		-	-	-	-	-	100,000	-	-	100,000	20,000	120,000	12,000	132,000	26,400	158,400
016	3 PLMB	010	MEP - HVAC/ Plumbing	Replace all storm piping - Replace all storm piping, risers etc within rooms to be renovated. (allow 10K/Rm)	158,000		-	-	-	-	-	100,000	-	-	100,000	20,000	120,000	12,000	132,000	26,400	158,400
016	3 PLMB	011	MEP - HVAC/ Plumbing	Art Room Upgrades - Replace sink and provide clay trap in Art rm 105 $$	10,000		-	-	-	-	-	6,000	-	-	6,000	1,200	7,200	720	7,920	1,584	9,504
016	3 PLMB	012	MEP - HVAC/ Plumbing	Replace Lavatory - Replace lavatory in Corridor 1C6, corridor 1C9, 204C	11,000		-	-	-	-	-	6,900	-	-	6,900	1,380	8,280	828	9,108	1,822	10,930
	Page 4	RCSD 2015 Comprehensive Facilities Assessment  Print of											t date 4/6/2016								

RCSD Facility Name:	#016 - 321 Post Avenue	Date:	3/15/2016
SED Building Name:	J. W. Spencer	Gross Bldg	70,684

SED Building Number: 0-016 Area (sf):
SED Building Number: 0-016 Site (acres):

Page 5

SED Building Number: <b>0-016</b>		Site (acres):	3.82															
		2015 \$					rade breakdo						20%		10%		20%	
RCSD Trade Item # RCSD Item Category Bldg #	Action Item Name & Description	Estimated Project Cost	Year Completed Priority	Priority 1	Priority 2	Priority 3	SITE	GC	PC	НС	EC	Sub-total	Design / Bid Contingency	Bid Day Hard Cost	Construction Contingency	Total Hard Cost	Soft Cost	Total Project Cost
016 4 HVAC 001 MEP - HVAC/ Plumbing	Cabinet and Unit Heaters - The building cabinet heaters and unit heaters are approaching the end of their useful life. Replace approximately four (4) units.	41,000		-	-	-	-	-	-	26,000	-	26,000	5,200	31,200	3,120	34,320	6,864	41,184
016 4 HVAC 002 MEP - HVAC/ Plumbing	Boiler Room - The Boiler Room lacks a CO and Gas Detection system. Provide a gas detection system and interlock into the Building DDC system.	8,000		-	-	-	-	-	-	5,000	-	5,000	1,000	6,000	600	6,600	1,320	7,920
016 4 HVAC 003 MEP - HVAC/ Plumbing	Boiler Room - Insulate the boiler feed tank.	6,000		-	-	-	-	-	-	4,000	-	4,000	800	4,800	480	5,280	1,056	6,336
016 4 HVAC 004 MEP - HVAC/ Plumbing	Building Relief Systems - Clean the building relief systems.	4,000		-	-	-	-	-	-	2,500	-	2,500	500	3,000	300	3,300	660	3,960
016 4 HVAC 005 MEP - HVAC/ Plumbing	Multi- Purpose Room Prep Area - The space lacks mechanical ventilation. Provide a ventilation system for the space.	48,000		-	-	-		-	-	30,000	-	30,000	6,000	36,000	3,600	39,600	7,920	47,520
016 4 HVAC 006 MEP - HVAC/ Plumbing	Mult-Purpose Room HVAC System - The HVAC systems are original to the Building construction. Replace the HVAC systems for this space.	295,000		-	-		-	-	-	186,000	-	186,000	37,200	223,200	22,320	245,520	49,104	294,624
016 4 HVAC 007 MEP - HVAC/ Plumbing	Radiation - Replace the radiation in Rooms 119A, 105 and 103.	24,000		-	-		-	-	-	15,000	-	15,000	3,000	18,000	1,800	19,800	3,960	23,760
016 4 HVAC 009 MEP - HVAC/ Plumbing	Custodial Office Suite - The space has a window a/c unit and lacks mechanical ventilation. Provide a ventilation system with a/c for the space.	55,000		-		-	-	-	-	35,000	-	35,000	7,000	42,000	4,200	46,200	9,240	55,440
016 4 HVAC 010 MEP - HVAC/ Plumbing	Exposed Radiators - Provide covers for six (6) radiators.	14,000			-		-	-	-	9,000	-	9,000	1,800	10,800	1,080	11,880	2,376	14,256
016 4 HVAC 011 MEP - HVAC/ Plumbing	Tractor Storage 107 - Provide a ventilation and gas detection system for the space.	36,000			1	-	-	-	-	22,500	-	22,500	4,500	27,000	2,700	29,700	5,940	35,640
016 4 HVAC 012 MEP - HVAC/ Plumbing	Art Room 105 - Provide a Vent-A-Kiln system and a general exhaust system for the Art Room.	48,000				-	-	-	-	30,000	-	30,000	6,000	36,000	3,600	39,600	7,920	47,520
016 4 HVAC 013 MEP - HVAC/ Plumbing	Data Closet 107H - The space does not have a/c. Provide a ductless split a/c system for the space.	20,000		-	-	-	-	-	-	12,500	-	12,500	2,500	15,000	1,500	16,500	3,300	19,800
016 4 HVAC 015 MEP - HVAC/ Plumbing	Central Station AHU - Clean the main building air handling unit.	4,000		-	-	-	-	-	-	2,500	-	2,500	500	3,000	300	3,300	660	3,960
016 4 HVAC 016 MEP - HVAC/ Plumbing	Classroom 17A - The Classroom is an interior space without ventilation. Provide a ventilation and air conditioning system to the space.	48,000		-	-	-	-	-	-	30,000	-	30,000	6,000	36,000	3,600	39,600	7,920	47,520
016 4 HVAC 017 MEP - HVAC/ Plumbing	Classroom 108A - The Classroom is an interior space without ventilation. Provide a ventilation and air conditioning system to the space.	48,000		-	-	-	-	-	-	30,000	-	30,000	6,000	36,000	3,600	39,600	7,920	47,520
016 4 HVAC 019 MEP - HVAC/ Plumbing	Office Suite 122 - Replace the Office Suite HVAC system.	93,000		-	-	-	-	-	-	58,500	-	58,500	11,700	70,200	7,020	77,220	15,444	92,664
016 4 HVAC 020 MEP - HVAC/ Plumbing	Roof Exhaust Fans - Replace three (3) roof exhaust fans.	43,000		-	-	-	-	-	-	27,000	-	27,000	5,400	32,400	3,240	35,640	7,128	42,768
016 4 HVAC 021 MEP - HVAC/ Plumbing	Refrigerant piping systems - The refrigerant piping systems on the roof are lacking insulation. Replace insulation and provide Alumaguard jacketing on the piping systems.	2,000		-	-	-	-	-	-	1,000	-	1,000	200	1,200	120	1,320	264	1,584
016 4 HVAC 022 MEP - HVAC/ Plumbing	Office 205B and 206B - These spaces lacks mechanical ventilation. Provide a ventilation system for the spaces.	24,000		-	-	-	-	-	-	15,000	-	15,000	3,000	18,000	1,800	19,800	3,960	23,760
016 4 HVAC 023 MEP - HVAC/ Plumbing	Teacher's Lounge 208 - The space has a range. Provide an exhaust hood system and fire suppression.	22,000		-	-	-	-	-	-	14,000	-	14,000	2,800	16,800	1,680	18,480	3,696	22,176

RCSD 2015 Comprehensive Facilities Assessment

Print date 4/6/2016

RCSD Facility N	Name:	#016 - 321 Post Aven	ue	Date:	3/15/2016															
SED Building N	Name:	J. W. Spencer		Gross Bldg	70,684															
SED Building N	Number:	0-016		Area (sf): Site (acres):	3.82															
				2015 \$					rade breakdo						20%		10%		20%	
RCSD Trade Bldg #	! Item #	# RCSD Item Category	Action Item Name & Description	Estimated Project Cost	Year Completed Priority	Priority 1	Priority 2	Priority 3	SITE	GC	PC	НС	EC	Sub-total	Design / Bid Contingency	Bid Day Hard Cost	Construction Contingency	Total Hard Cost	Soft Cost	Total Project Cost
016 4 HVA	AC 024	MEP - HVAC/ Plumbing	Faculty Lounge 208 - This space lacks mechanical ventilation. Provide a ventilation system for the space.	24,000		-	-	-	-	-	-	15,000	-	15,000	3,000	18,000	1,800	19,800	3,960	23,760
016 4 HVA	AC 025	MEP - HVAC/ Plumbing	Classroom 305 - This space lacks mechanical ventilation. Provide a ventilation system for the space.	32,000		-	-	-	-	-	-	20,000	-	20,000	4,000	24,000	2,400	26,400	5,280	31,680
016 4 HVA	AC 026	MEP - HVAC/ Plumbing	Toilet 304B - Replace the convector.	8,000		-	-	-	-	-	-	5,000	-	5,000	1,000	6,000	600	6,600	1,320	7,920
016 4 HVA	AC 027	MEP - HVAC/ Plumbing	2nd and 3rd Floor HVAC Systems - The unit ventilators have reached the end of their useful life. Replace the systems with a central rooftop unit system.	1,053,000		-	-	-	-		-	664,625	-	664,625	132,925	797,550	79,755	877,305	175,461	1,052,766
016 4 HVA	AC 028	MEP - HVAC/ Plumbing	SW Classroom HVAC Systems - The unit ventilators in the Single Story SW wing have reached the end of their useful life. Replace the systems with a central rooftop unit system.	1,032,000		-	-	-		-	-	651,625	-	651,625	130,325	781,950	78,195	860,145	172,029	1,032,174
016 5 ELEC	C 001	MEP - Electrical	Interior electrical distribution - replace obsolete secondary panelboards (15)	119,000		-	-		-	-	-	-	75,000	75,000	15,000	90,000	9,000	99,000	19,800	118,800
016 5 ELEC	C 002	MEP - Electrical	Lighting - Replace exterior building mounted lighting	15,000		-	-	1	-	-	-	-	9,500	9,500	1,900	11,400	1,140	12,540	2,508	15,048
016 5 ELEC	C 003	MEP - Electrical	Lighting - Replace gym/aud lighting	48,000		-	-		-	-	-	-	30,000	30,000	6,000	36,000	3,600	39,600	7,920	47,520
016 5 ELEC	C 004	MEP - Electrical	Lighting- Replace light switches in all classrooms (35)	28,000		- ,			-	-	-	-	17,500	17,500	3,500	21,000	2,100	23,100	4,620	27,720
016 5 ELEC	C 005	MEP - Electrical	Lighting - Replace older eggcrate lighting in ten (10) classrooms	48,000		-				-	-	-	30,000	30,000	6,000	36,000	3,600	39,600	7,920	47,520
016 5 ELEC	C 006	MEP - Electrical	Fire alarm system - Replace existing hardwired fire alarm system in its entirety with point addressable system, add strobes to classrooms	444,000				-	-	-	-	-	280,000	280,000	56,000	336,000	33,600	369,600	73,920	443,520
016 5 ELEC	C 007	MEP - Electrical	Emergency lighting/exits - Replace emergency exits in entire building, add building mounted lighting to exit discharge	48,000		-		-	-	-	-	-	30,000	30,000	6,000	36,000	3,600	39,600	7,920	47,520
016 5 ELEC	C 008	MEP - Electrical	Emergency Stand-by power - Replace generator and add two (2) transfer switches, separate life safety and equipment.  Does not include 2 hr. rated room	338,000			-	-	-	13,200	-	-	200,000	213,200	42,640	255,840	25,584	281,424	56,285	337,709
016 5 ELEC	C 009	MEP - Electrical	Add CO detection to the fire alarm system	16,000		-	-	-	-	-	-	-	10,000	10,000	2,000	12,000	1,200	13,200	2,640	15,840
			SUB-TOTAL - FILTERED ITEMS ONLY Design / Bid Contingency						<b>150,000</b> 30,000	9,437,140 1,887,428	902,503 180,501	<b>2,745,539</b> 549,108	<b>1,272,919</b> 254,584	<b>14,508,101</b> 2,901,620	2,901,620	17,409,721	1,740,972	19,150,693	3,830,139	22,980,832
			Bid Day Hard Cost Construction Contingency						180,000	11,324,568	1,083,004	3,294,647	1,527,503 152,750	17,409,721 1,740,972						
			Construction Contingency Total Hard Cost						18,000 198,000	1,132,457 12,457,025	108,300 1,191,304	329,465 3,624,111	1,680,253	1,740,972						
			Soft Cost TOTAL PROJECT COST - FILTERED ITEMS ONLY	22,986,000		_		_	39,600 <b>237,600</b>	2,491,405 <b>14,948,430</b>	238,261 <b>1,429,565</b>	724,822 <b>4,348,934</b>	336,051 <b>2,016,304</b>	3,830,139 <b>22,980,832</b>						
			SUB-TOTAL - ALL ITEMS	,500,000					150,000	9,437,140	902,503	2,745,539	1,272,919	14,508,101	2,901,620	17,409,721	1 740 072	19,150,693	2 820 120	22,980,832
			Design / Bid Contingency						30,000	1,887,428	180,501	549,108	254,584	2,901,620	2,301,020	17,403,721	1,740,372	13,130,033	3,030,139	22,300,832
			Bid Day Hard Cost Construction Contingency						180,000 18,000	11,324,568 1,132,457	1,083,004 108,300	3,294,647 329,465	1,527,503 152,750	17,409,721 1,740,972						
			Total Hard Cost						198,000	12,457,025	1,191,304	3,624,111	1,680,253	19,150,693						
			Soft Cost TOTAL PROJECT COST - ALL ITEMS	22,986,000		-	-	-	39,600 <b>237,600</b>	2,491,405 <b>14,948,430</b>	238,261 <b>1,429,565</b>	<sup>724,822</sup> <b>4,348,934</b>	336,051 <b>2,016,304</b>	3,830,139 <b>22,980,832</b>						

Page 6 RCSD 2015 Comprehensive Facilities Assessment

Print date 4/6/2016

RCSD Facility Name: #054 - 36 Otis Street Date: 12/11/2015

SED Building Name: General E. S. Otis

Gross Bldg 63,689
Area (sf):

SED Building Number: 030
Site (acres): 2.51

Toilet room rehabilitation - Rehabilitate single user toilet

rooms 103,104,105,107, 109,111, 128, 136, 138, 140, 142

127,000

2015 \$ 20% 10% Trade breakdown 20% RCSD Trade Item # RCSD Item Category Action Item Name & Description Priority 3 SITE EC Sub-total Design / Bid Bid Day Hard Construction Soft Cost Total Project Estimated Year Priority Priority 1 Priority 2 GC Total Hard Bldg# Project Cost Completed Contingency 054 1 SITE 001 Misc. Bldg. Sys. - Site Imp./ Replace Trench drains at Concrete Sidewalk South of school 24,000 15.000 15.000 3.000 18,000 1.800 19.800 3 960 23.760 Acquisition 054 1 SITE 002 Misc. Bldg. Sys. - Site Imp./ Concrete Sidewalk replacement at and near building 32,000 20,000 20,000 4,000 24,000 2,400 26,400 5,280 31,680 Acquisition entrances north of school 054 1 SITE 003 Misc. Bldg. Sys. - Site Imp./ Rehabilitate Asphalt Parking Lot at Aab Street including 48,000 30,000 30,000 6,000 36,000 3,600 39,600 7,920 47,520 Acquisition Selective stone curb replacement. 054 1 SITE 004 Misc. Bldg. Sys. - Site Imp./ 16,632 10.500 10.500 2.100 1.260 2,772 Rehabilitate Asphalt pavement and replace stone curb near 17.000 12.600 13.860 Dumpster Area including concrete sidewalk replacements along Chace Street 2 GC 001 Compliance - Asb./ Lead Abate. VAT replacement in all classrooms. At time of inspection, Art 365,500 365,500 73,100 438,600 43,860 482,460 96,492 578,952 room 106 & classroom 107 were under containment. It is assumed that those classrooms were abated during that time and are not included in this calculation. 054 2 GC 002 Renovation Replace Carpet in Library rm 207. It is assumed that the 30,000 18,950 18,950 3,790 22,740 2,274 25,014 5,003 30,017 carpet is over VAT and mastic. (If carpet is over concrete slab the construction cost is \$8,550) 7,920 054 2 GC 003 Renovation 8.000 5.000 5.000 1.000 6.000 600 6.600 1.320 Remove security gate @ stair 2-2. replace with rated walls with rated double doors. 3,722,400 054 2 GC 004 Building Envelope - Windows/ 3,722,000 2,350,000 2,350,000 2 820 000 620,400 470 000 282 000 3 102 000 Replace windows and curtainwalls completely. Assume Doors \$250,000 for asbestos abatement 054 2 GC 005 Building Envelope - Windows/ Replace all exterior doors and frames with FRP doors and 148,000 93,500 93,500 18,700 112,200 11,220 123,420 24,684 148,104 Doors aluminum frames 2 GC 006 Building Envelope - Masonry Repair masonry damaged at Northeast corner of rm 101 4,000 2,500 2,500 500 3,000 300 3,300 660 3,960 054 2 GC 007 Renovation 2.000 1.000 1.000 200 1.200 120 1,320 264 1.584 Repair damaged glazed structural block on east wall of gym rm 127. Block is intact, it just needs to be tuck-pointed. 054 2 GC 008 Renovation Wall tile is damaged on the northwest wall of Multipurpose 63,000 40,000 40,000 8,000 48,000 4,800 52,800 10,560 63,360 room 139. Remove and replace ceramic wall tile wainscot around the entire room with new ceramic wall tile.

including new water closet and lav, piping, exhaust, finishes, partitions and accessories 054 3 PLMB 002 MEP - HVAC/ Plumbing 44,000 7,800 20,000 27,800 5,560 33,360 3,336 36,696 7,339 44,035 Toilet room rehabilitation - Rehabilitate single user toilet rooms 125A, 129A including new water closet, lav and shower, piping, exhaust, finishes, partitions and accessories 054 3 PLMB 003 MEP - HVAC/ Plumbing Replace classroom sinks and bubblers - Remove and replace 23,700 50,000 73,700 14,740 88,440 8,844 97,284 19,457 116,741 classroom sink with bubbler including cabinets in rooms 103,104,105,107, 109,111, 136, 138, 140, 142 054 3 PLMB 004 MEP - HVAC/ Plumbing 22,572 14.250 3,762 Replace water closet flush valves - Replace manual flush 23,000 14.250 2.850 17.100 1.710 18,810 valves with sensor type at rooms 114, 117(2), 133(2), 135, 210(2), 212(3), 214,(2), 215, 219(3), 221(2)

25,300

55,000

16.060

96.360

80.300

RCSD 2015 Comprehensive Facilities Assessment

105.996

9.636

21,199

127,195

054 3 PLMB 001 MEP - HVAC/ Plumbing

RCSD Facility Name: #054 - 36 Otis Street

SED Building Name: General E. S. Otis

Gross Bldg
Area (cf):

Area (sf):
slidding Number: 030 Site (acres):

SED Bu	ilding Number: 030		Site (acres):	2.51															
			2015 \$				Tra	ade breakdow	n					20%		10%		20%	
	Trade Item # RCSD Item Category	Action Item Name & Description	Estimated Project Cost	Year Priority Completed	Priority 1	Priority 2	Priority 3	SITE	GC	PC	НС	EC	Sub-total	Design / Bid Contingency	Bid Day Hard Cost	Construction Contingency	Total Hard Cost	Soft Cost	Total Project Cost
<b>Bldg #</b> 054	3 PLMB 005 MEP - HVAC/ Plumbing	Replace urinal flush valves - Replace manual flush valves with sensor type at rooms 135, 210(2), 221(2)	Project Cost 6,000	Completed	-	-	-	-	-	3,750	-	-	3,750	750	4,500	450	4,950	990	5,940
054	3 PLMB 006 MEP - HVAC/ Plumbing	Replace lavatory faucets - Replace non metering faucet with manual metering type at rooms 114,117, 215(2), 214	4,000		-	-	-	-	-	2,500	-	-	2,500	500	3,000	300	3,300	660	3,960
054	3 PLMB 007 MEP - HVAC/ Plumbing	Replace electric water coolers - Replace corridor water coolers in corridor 1C-2, Corridor 2C-1	11,000		-	-	-	-	3,000	4,000	-	-	7,000	1,400	8,400	840	9,240	1,848	11,088
054	3 PLMB 008 MEP - HVAC/ Plumbing	Replace sinks - Replace sinks in rooms 128(requires cab replacement)	10,000		-	-	-	-	2,500	4,000	-	-	6,500	1,300	7,800	780	8,580	1,716	10,296
054	3 PLMB 009 MEP - HVAC/ Plumbing	Flush floor drains - Hydro flush slow draining floor drains in the boiler room.	5,000		-	-	-	-		3,000	-	-	3,000	600	3,600	360	3,960	792	4,752
054	3 PLMB 010 MEP - HVAC/ Plumbing	Replace roof drain domes - replace all roof drain domes with cast iron locking type (14)	11,000		-	-	-	-	-	7,000	-	-	7,000	1,400	8,400	840	9,240	1,848	11,088
054	3 PLMB 011 MEP - HVAC/ Plumbing	Replace valves - Replace 20 domestic shutoff valves	16,000		-	-	-		-	10,000	-	-	10,000	2,000	12,000	1,200	13,200	2,640	15,840
054	3 PLMB 012 MEP - HVAC/ Plumbing	Provide bottle fillers - Provide 2 bottle fillers in location per the district. (requires replacement of electric water coolers)	10,000		-				3,000	3,000	-	-	6,000	1,200	7,200	720	7,920	1,584	9,504
054	4 HVAC 001 MEP - HVAC/ Plumbing	Classroom HVAC Systems - The Classroom unit ventilators are original to the building construction. Replace all unit ventilators with central station air handling units.	1,989,000		-				109,580	-	986,220	159,580	1,255,380	251,076	1,506,456	150,646	1,657,102	331,420	1,988,522
054	4 HVAC 002 MEP - HVAC/ Plumbing	Cafeteria HVAC Systems - The Cafeteria HVAC systems are original to the building construction. Replace the air handling unit and ductwork systems.	332,000			-	-	-	26,610	-	149,490	33,220	209,320	41,864	251,184	25,118	276,302	55,260	331,563
054	4 HVAC 003 MEP - HVAC/ Plumbing	Gymnasium HVAC Systems - The Gymnasium HVAC systems are original to the building construction. Replace the air handling unit and ductwork systems.	253,000				-	-	10,000	-	129,600	20,000	159,600	31,920	191,520	19,152	210,672	42,134	252,806
054	4 HVAC 004 MEP - HVAC/ Plumbing	Toilet Exhaust Systems - The Toilet exhaust fans are original to the building construction. Replace the exhaust fans with roof mounted systems and clean ductwork.	75,000			-	-	-	5,000	-	36,500	6,000	47,500	9,500	57,000	5,700	62,700	12,540	75,240
054	4 HVAC 005 MEP - HVAC/ Plumbing	Cabinet Heaters and Unit Heaters - The majority of the heaters are original to the building construction. Replace approximately 4 heaters.	60,000		-	-	-	-	6,000	-	26,000	6,000	38,000	7,600	45,600	4,560	50,160	10,032	60,192
054	4 HVAC 006 MEP - HVAC/ Plumbing	Radiation and Convectors - The majority of the heaters are original to the building construction. Replace approximately 17 heaters.	135,000		-	-	-	-	-	-	85,000	-	85,000	17,000	102,000	10,200	112,200	22,440	134,640
054	4 HVAC 007 MEP - HVAC/ Plumbing	Copy Room 110 - Provide an exhaust system for the Copy Room.	21,000		-	-	-	-	-	-	12,000	1,500	13,500	2,700	16,200	1,620	17,820	3,564	21,384
054	4 HVAC 008 MEP - HVAC/ Plumbing	Boiler Plant - The boiler plant is original to the building construction. Replace the boiler plant and convert the building to hot water heat.	586,000		-	-	-	-	-	-	320,000	50,000	370,000	74,000	444,000	44,400	488,400	97,680	586,080
054	4 HVAC 009 MEP - HVAC/ Plumbing	Custodial Office - Provide mechanical ventilation to the Office.	23,000		-	-	-	-	250	-	12,500	1,500	14,250	2,850	17,100	1,710	18,810	3,762	22,572
054	4 HVAC 010 MEP - HVAC/ Plumbing	Chemical Storage 123B - Provide an exhaust system for the space.	22,000		-	-	-	-	250	-	12,000	1,500	13,750	2,750	16,500	1,650	18,150	3,630	21,780

RCSD Facility Name: #054 - 36 Otis Street Date: 12/11/2015

SED Building Name: General E. S. Otis
SED Building Number: 030 Gross Bldg Area (sf):
SED Building Number: 251

SED Building Number: 030		Site (acres):	2.51															
		2015 \$					Trade breakdov	wn					20%		10%		20%	
RCSD Trade Item # RCSD Item Category	Action Item Name & Description	Estimated	Year Priority	Priority 1	Priority 2	Priority 3	SITE	GC	PC	НС	EC	Sub-total		•	Construction	Total Hard	Soft Cost	Total Project
Bldg# 054 4 HVAC 011 MEP - HVAC/ Plumbing	OT/PT 137A - Provide mechanical ventilation and air conditioning to the interior Classroom.	Project Cost 41,000	Completed	-	-	-	-	2,000	1,000	20,000	3,000	26,000	5,200	31,200	3,120	34,320	6,864	41,184
054 4 HVAC 012 MEP - HVAC/ Plumbing	Nurse Suite HVAC Systems - Provide mechanical ventilation and air conditioning to the Nurse Suite.	83,000		-	-	-	-	4,350	-	39,150	8,700	52,200	10,440	62,640	6,264	68,904	13,781	82,685
054 4 HVAC 013 MEP - HVAC/ Plumbing	Air Handling Unit SAF-003 - Replace the original air handling unit and clean and extend the ductwork systems.	123,000		-	-	-	-	5,000	-	67,500	5,000	77,500	15,500	93,000	9,300	102,300	20,460	122,760
054 4 HVAC 014 MEP - HVAC/ Plumbing	Teacher's Lounge 217 - Provide mechanical ventilation to the space and replace the existing ductless split a/c system.	45,000		-	-	-	-		1,000	24,500	3,000	28,500	5,700	34,200	3,420	37,620	7,524	45,144
054 4 HVAC 015 MEP - HVAC/ Plumbing	Library HVAC Systems - Remove the unit ventilators and provide a central station air handling unit.	177,000		-	-	-		9,335	-	84,015	18,670	112,020	22,404	134,424	13,442	147,866	29,573	177,440
054 4 HVAC 016 MEP - HVAC/ Plumbing	Classroom 206 A/C Systems - Replace the ductless split systems, total of two (2) units.	40,000		-	-	-	-	-	2,000	20,000	3,000	25,000	5,000	30,000	3,000	33,000	6,600	39,600
054 4 HVAC 017 MEP - HVAC/ Plumbing	Teacher's Work Room 216A - Provide mechanical ventilation to the space.	21,000		-	-	-		2,000	-	10,000	1,500	13,500	2,700	16,200	1,620	17,820	3,564	21,384
954 4 HVAC 018 MEP - HVAC/ Plumbing	Refrigerant Piping - Re- insulate and provide Alumaguard jacketing on two (2) roof mounted condensing units.	1,000		-		-		-	-	500	-	500	100	600	60	660	132	792
54 4 HVAC 019 MEP - HVAC/ Plumbing	Heating Piping Systems - Remove the steam piping systems and provide new hot water piping.	1,210,000		-				-	-	764,100	-	764,100	152,820	916,920	91,692	1,008,612	201,722	1,210,334
54 4 HVAC 020 MEP - HVAC/ Plumbing	Building DDC Systems - Replace pneumatic DDC systems with electronic.	346,000				-	-	-	-	218,570	-	218,570	43,714	262,284	26,228	288,512	57,702	346,215
054 5 ELEC 001 MEP - Electrical	Lighting - Replace HID gym lighting with LED	55,000			·	-	-	-	-	-	35,000	35,000	7,000	42,000	4,200	46,200	9,240	55,440
054 5 ELEC 002 MEP - Electrical	Lighting - Replace all pilot light switches at single hole toilet rooms off of classrooms (10).	8,000				-	-	-	-	-	5,000	5,000	1,000	6,000	600	6,600	1,320	7,920
054 5 ELEC 003 MEP - Electrical	Lighting - Replace all incandescent lighting with LED in storage rooms and mechanical/fan rooms	12,000		-	-	-	-	-	-	-	7,500	7,500	1,500	9,000	900	9,900	1,980	11,880
D54 5 ELEC 004 MEP - Electrical	Lighting - Replace and add exterior building mounted lighting at canopies and exit discharges	16,000		_	-	-	-	-	-	-	10,000	10,000	2,000	12,000	1,200	13,200	2,640	15,840
154 5 ELEC 005 MEP - Electrical	Fire alarm - Replace fire alarm system in its entirety with new point addressable system; add strobes to all classrooms and single hole toilet rooms off classrooms	428,000		-	-	-	-	-	-	-	270,000	270,000	54,000	324,000	32,400	356,400	71,280	427,680
54 5 ELEC 006 MEP - Electrical	Add CO detection to the fire alarm system	16,000		-	-	-	-	-	-	-	10,000	10,000	2,000	12,000	1,200	13,200	2,640	15,840
	SUB-TOTAL - FILTERED ITEMS ONLY Design / Bid Contingency						<b>75,500</b>	<b>3,122,125</b> 624,425	180,500 36,100	<b>3,017,645</b> 603,529	<b>659,670</b> 131,934	<b>7,055,440</b>	1,411,088	8,466,528	846,653	9,313,181	1,862,636	11,175,817
	Bid Day Hard Cost						90,600	3,746,550	216,600	3,621,174	791,604	8,466,528						
	Construction Contingency						9,060	374,655	21,660	362,117	79,160	846,653						
	Total Hard Cost Soft Cost						99,660 19,932	4,121,205 824,241	238,260 47,652	3,983,291 796,658	870,764 174,153	9,313,181 1,862,636						
	TOTAL PROJECT COST - FILTERED ITEMS ONLY	11,179,000		-	-	-	119,592	4,945,446	285,912	4,779,950	1,044,917	11,175,817						
	SUB-TOTAL - ALL ITEMS						75,500	3,122,125	180,500	3,017,645	659,670	7,055,440	1,411,088	8,466,528	846,653	9,313,181	1,862,636	11,175,817
	Design / Bid Contingency Bid Day Hard Cost						15,100 90,600	624,425 3,746,550	36,100 216,600	603,529	131,934	1,411,088 8,466,528						
	Bid Day Hard Cost  Construction Contingency						90,600	3,746,550 374,655	21,660	3,621,174 362,117	791,604 79,160	8,466,528 846,653						
	Total Hard Cost						99,660	4,121,205	238,260	3,983,291	870,764	9,313,181						
	Soft Cost	11 170 000					19,932	824,241 4 04E 446	47,652	796,658	174,153	1,862,636						
Page 3	TOTAL PROJECT COST - ALL ITEMS	11,179,000	BCCD	2015 Com	- nprehensiv	- - Faciliti	119,592 oc ∆ccoccn	4,945,446	285,912	4,779,950	1,044,917	11,175,817				Dri	nt date 4/	5/2016
Page 3			KC3D	ZU13 CUII	الما حالجا الكالا	e raciiitii	E3 M33G33[]	HEIIL								PIII	it uate 4/	2/ 2010

RCSD Facility Name: #075 - 625 Scio Street (Freddie Thomas)

SED Building Name: Dr. Freddie Thomas Lrng Ctr

Gross Bldg

173,641

SED Building Name: Dr. Freddie Thomas Lrng Ctr Gross Bldg Area (sf): SED Building Number: 031 Gross Bldg Area (sf): Site (acres): 10.95

		Site (acres):	10.95															
DCCD Trade How # DCCD Hom Category	Asting Home & Description	2015 \$		Priority 1	Priority 2		Trade breakdow		20	чс	50	Sub-total	20%		10%		20%	
RCSD Trade Item # RCSD Item Category Bldg #	Action Item Name & Description	Estimated Project Cost	•	Priority 1	Priority 2	Priority 3	3 SITE	GC	PC	НС	EC	Sub-total	Design / Bid Contingency	•	Construction Contingency	Total Hard Cost	Soft Cost	Total Project Cost
075 1 SITE 001 Misc. Bldg. Sys Site Imp./ Acquisition	Rehabilitate Asphalt Pavement at Ritz Street Lot including asphalt pavement reconstruction, selective curb replacement and associated site work.	396,000		-	-	-	250,000	-		-	-	250,000	50,000		30,000	330,000	66,000	396,000
	Rehabilitate Asphalt pavement at bus loop including asphalt pavement reconstruction and associated site work	301,000					190,000			-		190,000	38,000	228,000	22,800	250,800	50,160	300,960
	Selective 6' High Chain Link Fence Replacement at Athletic Field and Service Area	79,000		-	-	-	50,000		-	-	-	50,000	10,000	60,000	6,000	66,000	13,200	79,200
Acquisition	Rehabilitate Asphalt Pavement at service drive, loading dock area and parking area including selective curb replacements	141,000					89,000					89,000	17,800	106,800	10,680	117,480	23,496	140,976
, , ,	Masonry rehabilitation: Allowance for ongoing masonry rehabilitation	238,000		-	-	-		150,000		-	-	150,000	30,000	180,000	18,000	198,000	39,600	237,600
	Toilet Room Renovation: Renovate Boys' Toilet Rooms 107, 215A & 315A	135,000						65,000		10,000	10,000	85,000	17,000	102,000	10,200	112,200	22,440	134,640
075 2 GC 003 Building Envelope - Roofing	Roof Restoration: Restore 500 sf of SBS roofing	20,000		-	-	-	-	12,500	-	-	-	12,500	2,500	15,000	1,500	16,500	3,300	19,800
	Door Replacement: Replace stainless steel doors in Natatorium (8) and at Pool Equipment Room 125B	54,000		·			·	34,000		-	-	34,000	6,800	40,800	4,080	44,880	8,976	53,856
	Casework Replacement: Replace classroom casework with wood cabinets and PLAM countertops (52 classrooms)	1,236,000						780,000	-	-	-	780,000	156,000	936,000	93,600	1,029,600	205,920	1,235,520
	Interior Door Replacement: Replace wood classroom doors and hardware (85)	202,000			-	-	•	127,500		-		127,500	25,500	153,000	15,300	168,300	33,660	201,960
	Locker Replacement: Replace 176 double tier lockers in Boys' Locker Room 123	217,000					-	136,854	-	-	-	136,854	27,371	164,225	16,422	180,647	36,129	216,777
075 2 GC 008 Renovation	Railing Replacement: Replace railing at existing stage	5,000		K :		-	-	3,000	-	-	-	3,000	600	3,600	360	3,960	792	4,752
	Renovate area on first floor to create (2) main offices for separate schools	222,000			-	-	-	140,000	-	-	-	140,000	28,000	168,000	16,800	184,800	36,960	221,760
075 2 GC 010 Renovation	Renovate main entrance to create secure vestibule	48,000		-	-	-	-	30,000	-	-		30,000	6,000	36,000	3,600	39,600	7,920	47,520
Doors	Window Rehabilitation: Replace/Repair integral blinds and window hardware on 10 windows in Community Place and School Building	2,000		-	-	-	-	1,000	-	-	-	1,000	200	1,200	120	1,320	264	1,584
	Loading Dock - Replace dock seals and repair deterioration at concrete loading dock	8,000				-		5,000	-	-	-	5,000	1,000	6,000	600	6,600	1,320	7,920
, ,	Pool Filter Replacement - Replace the detonated pool filter system in 125B with the District standard type.	317,000		-	-		-	200,000	-	-	-	200,000	40,000	240,000	24,000	264,000	52,800	316,800
-	Replace water heaters - replace water heaters and storage tank in Pool Equipment Room 125B with high efficiency package type.	63,000							40,000			40,000	8,000	48,000	4,800	52,800	10,560	63,360
	Replace water closet flush valves - Replace manual flush valves with sensor type at all toilet rooms (55 FV)	65,000		-	-	-	-	-	41,250	-	-	41,250	8,250	49,500	4,950	54,450	10,890	65,340
_	Replace urinal flush valves - Replace manual flush valves with sensor type at all toilet rooms (15 FV)	18,000		-	-	-	-	-	11,250	-	-	11,250	2,250	13,500	1,350	14,850	2,970	17,820

Page 1 RCSD 2015 Comprehensive Facilities Assessment

RCSD Facility Name:	#075 - 625 Scio Stree	et (Freddie Thomas)	Date:	3/14/2016															
SED Building Name:	Dr. Freddie Thomas	Lrng Ctr	Gross Bldg	173,641															
SED Building Number	: 031		Area (sf): Site (acres):	10.95															
DCCD Trade Heart	- # DCCD have Coherent	Astica Nama Nama G Description	2015 \$	Vana Duiau	ula. Dulauta. 4	Dui a uitu - 2		rade breakdowr		D.C.	116	FC	Cub total	20%	d Davilland	10%	Tatalilland	20%	Tatal Dusiant
Bldg #	n# RCSD Item Category	Action Item Name & Description	Estimated Project Cost	Year Prior Completed	rity Priority 1	Priority 2	Priority 3	SITE	GC	PC	HC	EC		Contingency	Cost	Contingency	Total Hard Cost		Total Project Cost
075 3 PLMB 005	MEP - HVAC/ Plumbing	Replace lavatory faucets - Replace non metering faucet with manual metering type at rooms 102A, 102B, L110, L112	3,000		-	-	-	-	-	2,000	-	-	2,000	400	2,400	240	2,640	528	3,168
075 3 PLMB 006	MEP - HVAC/ Plumbing	Replace electric water coolers - Replace corridor water coolers throughout. (9 EWC)	29,000		-	-	-	-	-	18,000	-	-	18,000	3,600	21,600	2,160	23,760	4,752	28,512
075 3 PLMB 007	MEP - HVAC/ Plumbing	Provide clay trap - Provide clay trap in the 3rd floor Art Rm	2,000		-	-	-	-	-	1,000	-	-	1,000	200	1,200	120	1,320	264	1,584
075 3 PLMB 008	MEP - HVAC/ Plumbing	Provide bottle fillers - Provide 6 bottle fillers in location per the district. (requires replacement of electric water coolers)	14,000		-	-	-			9,000	-	-	9,000	1,800	10,800	1,080	11,880	2,376	14,256
075 4 HVAC 001	MEP - HVAC/ Plumbing	Boiler Room - Add a CO and gas detection system to the Boiler Room and tie into the Building DC system.	8,000		-	-	-		-	-	5,000	-	5,000	1,000	6,000	600	6,600	1,320	7,920
075 4 HVAC 002	MEP - HVAC/ Plumbing	Boys Locker Room - Replace the missing grilles.	1,000		-	-	-	-	-	1	750	-	750	150	900	90	990	198	1,188
075 4 HVAC 003	MEP - HVAC/ Plumbing	Home Economics Suite - Provide a general exhaust system to the Suite.	34,000		-	-		-	-		20,000	1,500	21,500	4,300	25,800	2,580	28,380	5,676	34,056
075 4 HVAC 004	MEP - HVAC/ Plumbing	Science Suite 226 & 220 - Provide a general exhaust system.	34,000		-		-		-	-	20,000	1,500	21,500	4,300	25,800	2,580	28,380	5,676	34,056
075 4 HVAC 005	MEP - HVAC/ Plumbing	Science Suite 312 & 312A - Provide a general exhaust system.	26,000		-				-	-	15,000	1,500	16,500	3,300	19,800	1,980	21,780	4,356	26,136
075 4 HVAC 006	MEP - HVAC/ Plumbing	Art Room 320 - Provide a general exhaust system.	22,000			-	-		-	-	12,500	1,500	14,000	2,800	16,800	1,680	18,480	3,696	22,176
075 4 HVAC 007	MEP - HVAC/ Plumbing	Art Suite 104 & 106 - Provide a general exhaust system.	34,000			-	-	-	-	-	20,000	1,500	21,500	4,300	25,800	2,580	28,380	5,676	34,056
075 4 HVAC 008	MEP - HVAC/ Plumbing	Art Storage 104C - Provide a Vent-A-Kiln system.	18,000		-	-	-	-	-	-	10,000	1,500	11,500	2,300	13,800	1,380	15,180	3,036	18,216
075 4 HVAC 009	MEP - HVAC/ Plumbing	Ductwork Systems - Clean all ductwork systems and associated air handling units.	158,000		-	-	-	-	-	-	100,000	-	100,000	20,000	120,000	12,000	132,000	26,400	158,400
075 4 HVAC 010	MEP - HVAC/ Plumbing	Data Closets - Provide ductless split systems to Data Closets 114, 108A, 229, 226B & 326B.	99,000			-	-	-	-	5,000	50,000	7,500	62,500	12,500	75,000	7,500	82,500	16,500	99,000
075 4 HVAC 011	MEP - HVAC/ Plumbing	Office 110 - Provide mechanical ventilation and air conditioning to the space.	20,000			-	-	-	-	-	12,500	-	12,500	2,500	15,000	1,500	16,500	3,300	19,800
075 4 HVAC 012	MEP - HVAC/ Plumbing	DDC Systems - Tie the existing cabinet heaters and unit heaters into the DDC system (Approximately 25 units).	99,000		-	-	-	-	-	-	62,500	-	62,500	12,500	75,000	7,500	82,500	16,500	99,000
075 4 HVAC 013	MEP - HVAC/ Plumbing	DDC Systems - Convert the remaining pneumatic DDC controls to electronic.	480,000		-	-	-	-	-	-	303,000	-	303,000	60,600	363,600	36,360	399,960	79,992	479,952
075 4 HVAC 014	MEP - HVAC/ Plumbing	Loading Dock - Remove the electric unit heaters and provide hot water heaters.	32,000		-	-	-	-	-	-	15,000	5,000	20,000	4,000	24,000	2,400	26,400	5,280	31,680
075 4 HVAC 015	MEP - HVAC/ Plumbing	Kitchen Hood - The kitchen hood does not properly cover the cooking equipment. Replace the hood system.	53,000		-	-	-	-	-	2,500	26,000	5,000	33,500	6,700	40,200	4,020	44,220	8,844	53,064
075 4 HVAC 016	MEP - HVAC/ Plumbing	Chiller Plant - The water cooled chiller plant is maintenance intensive and is approaching the end of it's useful life. Replace the chiller plant with air cooled systems.	1,030,000			-	-	-	-	-	600,000	50,000	650,000	130,000	780,000	78,000	858,000	171,600	1,029,600
075 4 HVAC 017	MEP - HVAC/ Plumbing	Office 119A - Provide mechanical ventilation and air conditioning to the space.	34,000		-	-	-	-	-	-	20,000	1,500	21,500	4,300	25,800	2,580	28,380	5,676	34,056
Page 2				RC	CSD 2015 Com	nprehensiv	ve Facilitie	s Assessm	ent								Prir	it date 4/!	5/2016

RCSD Facility Name: #075 - 625 Scio Street (Freddie Thomas)

SED Building Name: Dr. Freddie Thomas Lrng Ctr

SED Building Number: 031

Date: 3/14/2016

Gross Bldg Area (sf): Area (sf): Site (acres): 10.95

		2015 \$				Tr	ade breakdo	wn					20%		10%		20%	
RCSD Trade Item # RCSD Item Category	Action Item Name & Description	Estimated	Year Priority	Priority 1	Priority 2	Priority 3	SITE	GC	PC	HC	EC	Sub-total	Design / Bid	Bid Day Hard	Construction	Total Hard	Soft Cost	Total Project
Bldg #		Project Cost	Completed										Contingency	Cost	Contingency	Cost		Cost
075 4 HVAC 018 MEP - HVAC/ Plumbing	Roof Exhaust Fans - Replace original roof fans (Approximately 26 units).	371,000		-	-	-	-	-	-	195,000	39,000	234,000	46,800	280,800	28,080	308,880	61,776	370,656
075 4 HVAC 019 MEP - HVAC/ Plumbing	Boiler Room - Upgrade the boiler burner management systems.	95,000		-	-	-	-	-	-	60,000	-	60,000	12,000	72,000	7,200	79,200	15,840	95,040
075 4 HVAC 020 MEP - HVAC/ Plumbing	Main Building Air Handling Units - Refurbish and clean and the main air handling units.	348,000		-	-	-	-	-	-	200,000	20,000	220,000	44,000	264,000	26,400	290,400	58,080	348,480
075 4 HVAC 021 MEP - HVAC/ Plumbing	Heating Pumps - The building heating pumps are approaching the end of their useful life. Replace the pumps.	158,000		-	-	-			-	75,000	25,000	100,000	20,000	120,000	12,000	132,000	26,400	158,400
075 4 HVAC 022 MEP - HVAC/ Plumbing	Replace pool dehumidification unit.	396,000		-	-	-		250,000	-	-	-	250,000	50,000	300,000	30,000	330,000	66,000	396,000
075 5 ELEC 001 MEP - Electrical	Lighting - Replace gym lighting	79,000		-	-	-	<u></u>	-	-	-	50,000	50,000	10,000	60,000	6,000	66,000	13,200	79,200
075 5 ELEC 002 MEP - Electrical	Lighting - Replace pool lighting to meet the required 50FC	158,000		-	-	-	•	-	-	-	100,000	100,000	20,000	120,000	12,000	132,000	26,400	158,400
075 5 ELEC 003 MEP - Electrical	Communications - Provide wire management at intermediate data closet on second floor	8,000		-	-		-	-	-	-	5,000	5,000	1,000	6,000	600	6,600	1,320	7,920
075 5 ELEC 004 MEP - Electrical	Fire alarm - Replace strobes in all classrooms on first floor, older red lens type and mounted on ceilings, exceeding required 80"-96" mounting heights. 2nd and 3rd floors are mounted on walls.	87,000		-	-			-	-	-	55,000	55,000	11,000	66,000	6,600	72,600	14,520	87,120
075 5 ELEC 005 MEP - Electrical	Lighting - Replace all building mounted lighting at exit discharges except kindergarten wing	79,000				-	-	-	-	-	50,000	50,000	10,000	60,000	6,000	66,000	13,200	79,200
075 5 ELEC 006 MEP - Electrical	Exit/Emergency lighting - Replace all exits throughout building; add exits to music suite and locker rooms.	95,000			-	-	-	-	-	-	60,000	60,000	12,000	72,000	7,200	79,200	15,840	95,040
075 5 ELEC 007 MEP - Electrical	Lightning protection - South end at one story portion; add lightning protection.	63,000		·		-	-	-	-	-	40,000	40,000	8,000	48,000	4,800	52,800	10,560	63,360

RCSD Facility Name:#075 - 625 Scio Street (Freddie Thomas)Date:3/14/2016SED Building Name:Dr. Freddie Thomas Lrng CtrGross Bldg Area (sf):<br/>Site (acres):173,641<br/>Area (sf):<br/>Site (acres):

		( /																
		2015 \$				Tr	ade breakdo	wn					20%		10%		20%	
RCSD Trade Item # RCSD Item Category	Action Item Name & Description	Estimated	Year Priority	Priority 1	Priority 2	Priority 3	SITE	GC	PC	HC	EC	Sub-total	Design / Bid	Bid Day Hard	Construction	Total Hard	Soft Cost	Total Project
Bldg #		Project Cost	Completed										Contingency	Cost	Contingency	Cost		Cost
	SUB-TOTAL - FILTERED ITEMS ONLY						579,000	1,934,854	130,000	1,832,250	532,000	5,008,104	1,001,621	6,009,725	600,972	6,610,697	1,322,139	7,932,837
	Design / Bid Contingency						115,800	386,971	26,000	366,450	106,400	1,001,621						
	Bid Day Hard Cost						694,800	2,321,825	156,000	2,198,700	638,400	6,009,725						
	Construction Contingency						69,480	232,182	15,600	219,870	63,840	600,972						
	Total Hard Cost						764,280	2,554,007	171,600	2,418,570	702,240	6,610,697						
	Soft Cost						152,856	510,801	34,320	483,714	140,448	1,322,139						
	TOTAL PROJECT COST - FILTERED ITEMS ONLY	7,934,000		-	-	-	917,136	3,064,809	205,920	2,902,284	842,688	7,932,837						
	SUB-TOTAL - ALL ITEMS						579,000	1,934,854	130,000	1,832,250	532,000	5,008,104	1,001,621	6,009,725	600,972	6,610,697	1,322,139	7,932,837
	Design / Bid Contingency						115,800	386,971	26,000	366,450	106,400	1,001,621						
	Bid Day Hard Cost						694,800	2,321,825	156,000	2,198,700	638,400	6,009,725						
	Construction Contingency						69,480	232,182	15,600	219,870	63,840	600,972						
	Total Hard Cost						764,280	2,554,007	171,600	2,418,570	702,240	6,610,697						
	Soft Cost						152,856	510,801	34,320	483,714	140,448	1,322,139						
	TOTAL PROJECT COST - ALL ITEMS	7,934,000		-	-	-	917,136	3,064,809	205,920	2,902,284	842,688	7,932,837						

RCSE	Facility I	Name:	#061 - 18001 Main St	reet East (East HS)	Date:	3/17/2016															
SED	Building N	Name:	East High School		Gross Bldg Area (sf):	418,536															
SED	Building N	Number:	103		Site (acres):	29.03															
					2015 \$					rade breakdov						20%		10%		20%	
RCSD Bldg		ltem #	RCSD Item Category	Action Item Name & Description	Estimated Project Cost	Year Priority Completed	Priority 1	Priority 2	Priority 3	SITE	GC	PC	HC	EC	Sub-total	Contingency	Cost	Construction Contingency	Total Hard Cost	Soft Cost	Total Project Cost
061	1 SITE	E 001	Misc. Bldg. Sys Site Imp./ Acquisition	Selective Sidewalk Replacements North and West of School	407,000	2	-	407,000	-	257,075	-	-	-	-	257,075	51,415	308,490	30,849	339,339	67,868	407,207
061	1 SITE	E 002	Misc. Bldg. Sys Site Imp./ Acquisition	Replace Asphalt and Concrete Pavement at Handball courts	190,000	1	190,000	-	-	120,000	-	-	-	-	120,000	24,000	144,000	14,400	158,400	31,680	190,080
061	1 SITE	E 003	Misc. Bldg. Sys Site Imp./ Acquisition	Selective Stone Curb Replacements North Parking Lot	20,000	3	-	-	20,000	12,500	-	-	-	-	12,500	2,500	15,000	1,500	16,500	3,300	19,800
061	1 SITE	E 004	Misc. Bldg. Sys Site Imp./ Acquisition	Replace Backstop Softball Field	16,000	2	-	16,000	-	10,000		-	-	-	10,000	2,000	12,000	1,200	13,200	2,640	15,840
061	2 GC	001	Renovation	Entry vestibules: Replace stone flooring with tile; clean masonry, repair ceiling and paint, Exits 2, Center student, 3, 4, 5, 18, 20. Provide heat to Exit Vestibules (4 locations).	143,000	1	143,000	-	-	-	44,140	-	40,000	6,000	90,140	18,028	108,168	10,817	118,985	23,797	142,782
061	2 GC	002	Building Envelope - Masonry	C wing - Repair leaks in pool deck and damaged tile; Basement level repair spalling and cracks in wall, determine source of water infiltration; Repair columns below pool. Repair roof deck above pool (assumed), replace lights per DOH standards; Replace ceiling (scaffolding included). Replace pool filters - Replace light commercial sand filters with regenerative media type to meet District standard. (most other equipment in good cond). Clean the Pool ductwork systems and extend the return ductwork systems to the space.	749,000	1	749,000				323,000		50,000	100,000	473,000	94,600	567,600	56,760	624,360	124,872	749,232
061	2 GC	003	Building Envelope - Masonry	C wing - Repair leaking concrete floor at Field Equipment storage room C-140, replace floor drain, reseal floor. Repair walls and ceiling. Repair other foundation wall at basement, cracks in walls through out building.	193,000	1	193,000	V			122,000	-	-	-	122,000	24,400	146,400	14,640	161,040	32,208	193,248
061	2 GC	004	Building Envelope - Masonry	Repoint glazed Interior block joints- Cafeteria, gym, pool and hallways; replace broken units; Provide control joints at gym walls	111,000	2		111,000	-	-	70,000	-	-	-	70,000	14,000	84,000	8,400	92,400	18,480	110,880
061	2 GC	005	Renovation	D and F wings - Refinish window sills at classrooms (existing mastic is ACBM, leave in place and repair, no abatement) 89 rooms	95,000	3	-	-	95,000	-	60,000	-	-	-	60,000	12,000	72,000	7,200	79,200	15,840	95,040
061	2 GC	006	Renovation	D and F wings- Replace classroom z spline ceilings,	1,418,000	1	1,418,000	-	-	-	442,000	-	190,000	263,000	895,000	179,000	1,074,000	107,400	1,181,400	236,280	1,417,680

061 2 GC 007 Renovation Repair damaged hardwall plaster ceilings and walls, non 63,000 63,000 40,000 40,000 8,000 48,000 4,800 52,800 10,560 63,360 asbestos. IC19, D201B, D237A, A212B, A212D; misc classroom wall repairs (small areas) 130,000 130,000 66,500 21,648 129,888 061 2 GC 008 Renovation Paint plaster ceiling in Forum Room B-125 (ACBM), replace 15,500 82,000 16,400 98,400 9,840 108,240 lighting and replace seating (Approx. 210 seats) 061 2 GC 009 Renovation 5,000 5,000 3,000 3,000 600 3,600 360 3,960 792 4,752 D Wing - Replace discolored/ damaged tectum ceiling in corridors near HVAC diffusers at ends of corridors (6 locations, approximately 480 sf.) 23,760 061 2 GC 010 Renovation 24,000 24,000 15,000 15,000 3,000 18,000 1,800 19,800 3,960 Stairs: Repair damaged terrazzo treads(Approx. 100 chips), Replace missing stair railing components(Approx. 30),

Page 1 RCSD 2015 Comprehensive Facilities Assessment

Quantity 97 rooms; Assume 3 ACBM mud joints to be removed each room. Replace light fixtures in 105 Classrooms ( Some had new ceilings). Add ceiling fans to

Repoint and repair damaged glazed block(Approx. 120 If of cracks), replace missing glass panels in doors (approx. 5).

125 classrooms.

RCSD Facility Name:	#061 - 18001 Main St	reet East (East HS)	Date:	3/17/2016																
SED Building Name:	East High School		Gross Bldg Area (sf):	418,536																
SED Building Number	r: 103		Site (acres):	29.03				-	and the second state						200/		400/		200/	
RCSD Trade Item	n # RCSD Item Category	Action Item Name & Description	2015 \$ Estimated	Year F	Priority	Priority 1	Priority 2	Priority 3	rade breakdov SITE	wn GC	PC	НС	EC	Sub-total	20% Design / Bid	Bid Day Hard	10% Construction	Total Hard	20% Soft Cost	Total Project
Bldg # 061 2 GC 011	. Renovation	Replace science lab cabinetry Rooms F303, F304, F305	Project Cost 366,000	Completed	1	366,000	-	-	-	150,000	18,000	30,000	33,000	231,000	Contingency 46,200	Cost 277,200	Contingency 27,720	Cost 304,920	60,984	Cost 365,904
		Upgrade associated electric. Provide an exhaust system for Science Rooms F312, 311, 309, 307, 305, 303A and 303.	,			,				,	ŕ	ŕ	ŕ	·	,	,	·	,	·	·
061 2 GC 012	Building Envelope - Windows/ Doors	Replace window with broken seal in gym (west clearstory). Remove left over plastic and tape in clerestory area. Replace broken window in bridge, east façade. Replace misc. missing hardware and damaged screens on windows.	19,000		1	19,000	-	-	-	12,000	-	-	-	12,000	2,400	14,400	1,440	15,840	3,168	19,008
061 2 GC 013	Compliance - Asb./ Lead Abate.	D and F wing classrooms - Replace VAT and tile base with ACBM mastic at 97 classrooms.	1,866,000		1	1,866,000	-	-	-	1,177,904	-	-	-	1,177,904	235,581	1,413,485	141,348	1,554,833	310,967	1,865,800
061 2 GC 014	Renovation	Refinish wood floor and replace seating in Senior Chorus Room A115	86,000		2	-	86,000	-		54,000	-	-	-	54,000	10,800	64,800	6,480	71,280	14,256	85,536
061 2 GC 015	6 Renovation	Up to 12 Small toilet rooms and 3 elevator alcoves off of corridor: Specifically, rehabilitate single user toilet rooms B101, B103, B132B, B132C, C120D1 including new water closet and lav, piping, clean exhaust, upgrade electric. Muriatic acid clean and regrout floors and walls, replace broken tiles associated to these rooms. Rehabilitate single user toilet room C120B1 including new water closet, lav and shower, piping, exhaust, finishes, partitions and accessories.	220,000		2	-	220,000			25,000	70,000	8,000	36,000	139,000	27,800	166,800	16,680	183,480	36,696	220,176
061 2 GC 016	Misc. Bldg. Sys Toilet room renov.	Renovate 8 gang toilets; including new fixtures, piping, clean exhaust, finishes, partitions and accessories; upgrade electric . Replace the Gang Toilet Room convectors (approximately 10 locations).	711,000		1	711,000				300,000	40,000	73,000	36,000	449,000	90,000	539,000	54,000	593,000	119,000	711,000
061 2 GC 017	Program Initiatives - Ath. Fac./ Field Init.	Replace wall pads, small gym	40,000		2		40,000	-	-	25,000	-	-	-	25,000	5,000	30,000	3,000	33,000	7,000	40,000
061 2 GC 018	Field Init.	Renovate locker room suite: Approximately 12,000 sf at \$110./ sf. ACBM expected as mastic behind tile. Plumbing - Remove abandoned ceiling shower head system, Reconfigure floor drain system to be code compliant in room C120C. Replace single user shower valves and accessories in room C120D(2). More definition required. Renovate Girls locker room C110Z including floor drainage system. Replace the Locker Room HVAC systems (SAF-016 & GEF-026). Replace the Team Room unit ventilators and add exhaust/ relief systems. Provide mechanical ventilation systems to the Gym Coach Offices. Provide mechanical ventilation systems to Staff Office C110A and replace the radiation in the Locker Room.	3,474,000			3,474,000				1,377,825	107,000	579,100	129,150	2,193,075	438,615	2,631,690	263,169	2,894,859	578,972	3,473,831
061 2 GC 019	Renovation	Replace fabric awning E wing, east façade	2,000		3	-	-	2,000	-	1,500	-	-	-	1,500	300	1,800	180	1,980	396	2,376
061 2 GC 020	Renovation	Basement: Remove trash, horded items, trash in window wells. Exterior west side, remove wood storage shed.	6,000		1	6,000	-	-	-	4,000	-	-	-	4,000	1,000	5,000	,000	5,000	1,000	6,000
061 2 GC 021	Building Envelope - Masonry	Repointing and rebuilding of court yard wall (west side of pool)	48,000		3	-	-	48,000	-	30,000	-	-	-	30,000	6,000	36,000	4,000	40,000	8,000	48,000

RCSD Facility Name:	#061 - 18001 Main Street East (East HS)	Date:	3/17/2016
SED Building Name:	East High School	Gross Bldg	418,536

SED Building Number: 103		Area (sf): Site (acres):	29.03															
		2015 \$				7	Trade breakdo	own					20%		10%		20%	
RCSD Trade Item # RCSD Item Category	Action Item Name & Description	Estimated	Year Priority	Priority 1	Priority 2	Priority 3	SITE	GC	PC	нс	EC	Sub-total		Bid Day Hard		Total Hard	Soft Cost	Total Project
Bldg # 061 2 GC 022 Building Envelope - Roofing	Replace 141,965 sf of roofing at areas A, B, D, E and F, Replace four (4) original roof mounted relief hoods. Remove the abandoned Carrier condensing unit and associated air handling unit from the Area "A" roof. Replace seven (7) original roof exhaust fans. Replace the insulation on the roof mounted ductwork systems for the Main Office Suites, and wrap with Alumaguard jacketing Area "B".	Project Cost 7,380,000	Completed 2		7,380,000	·	•	4,542,880		102,500	13,500	4,658,880	931,776	Cost 5,590,656	559,066	Cost 6,149,722	1,229,944	Cost 7,379,666
061 2 GC 023 Compliance - Asb./ Lead Abate.		3,935,000	2	-	3,935,000	-	-	2,484,387	-	-	-	2,484,387	496,877	2,981,264	298,126	3,279,391	655,878	3,935,269
061 2 GC 024 Program Initiatives - Ath. Fac./ Field Init.	Grandstand - Replace broken window, repaint decorative metal trim, clean masonry of moss.	40,000	3	-	-	40,000	-	25,000	-	-	-	25,000	5,000	30,000	3,000	33,000	6,600	39,600
061 2 GC 025 Renovation	Field Building / Toilets - Repoint masonry, paint lintels and doors. Replace windows with Kalwall. Replace roof ( assumed ASBM).Interior upgrade plumbing fixtures, Clean tile and block (interior)	258,000	2	-	258,000	-		118,000	36,000	2,000	7,000	163,000	32,600	195,600	19,560	215,160	43,032	258,192
061 2 GC 026 Compliance - Asb./ Lead Abate.	Field Building - Asbestos abatement budget associated to replacing roof	25,000	2	-	25,000			16,000	-	-	-	16,000	3,200	19,200	1,920	21,120	4,224	25,344
061 3 PLMB 001 MEP - HVAC/ Plumbing	Toilet room rehabilitation - Rehabilitate small gang toilet room D131C including new fixtures, piping, exhaust, finishes, partitions and accessories (1wc,1ur,lav)	48,000	1	48,000				20,000	10,000		-	30,000	6,000	36,000	3,600	39,600	7,920	47,520
061 3 PLMB 002 MEP - HVAC/ Plumbing	Replace urinal - Replace urinal and provide sensor flush valve in room C101(4), C120L(3), C120M, D204, E105(3), F200A(5),F302(5), D346, D327(2)	95,000	1	95,000			-	10,000	50,000	-	-	60,000	12,000	72,000	7,200	79,200	15,840	95,040
061 3 PLMB 003 MEP - HVAC/ Plumbing	Replace lavatory - Replace lavatory and provide metering faucet in room C110, C120(2), F100(SS)	30,000	1	30,000	-		-	10,000	9,200	-	-	19,200	3,840	23,040	2,304	25,344	5,069	30,413
061 3 PLMB 004 MEP - HVAC/ Plumbing	Replace water closet flush valves - Replace manual flush valves with sensor type at rooms A103E, A106B,A109A1, A109B1, C101(3), C105(3), C110H(4) C110Z,C120L, C120M, D102(4), D112(2), D203(2),D204, E103, E105(2), F100(3),F102(2),F200A(2), F200(4),F212B,F215B,F300(4),F302(2),D346, D348(2), D325(3), D327(2)	67,000	1	67,000		· -	-	-	42,000	-	-	42,000	8,400	50,400	5,040	55,440	11,088	66,528
061 3 PLMB 005 MEP - HVAC/ Plumbing	Replace lavatory faucets - Replace non metering faucet with manual metering type at rooms Corridor outside B106, C101(4), C105(3), C110, D203, F200A,F212B,F215A, D346,D348(2)	13,000	1	13,000	-	-	-	-	8,000	-	-	8,000	1,600	9,600	960	10,560	2,112	12,672
061 3 PLMB 006 MEP - HVAC/ Plumbing	Replace mop sinks & renovate custodial closets - Remove and replace mop sinks at custodial closets C110, D210A. Provided ducted exhaust system. Replace wall, floor and ceiling finishes. Provide shelving and accessories.	32,000	1	32,000	-	-	-	10,000	10,000	-	-	20,000	4,000	24,000	2,400	26,400	5,280	31,680
061 3 PLMB 007 MEP - HVAC/ Plumbing	Replace sinks - Replace sinks and millwork in rooms D115,D134,D136,D137,D138, D201D, F103.	108,000	1	108,000	-	-	-	40,000	28,000	-	-	68,000	13,600	81,600	8,160	89,760	17,952	107,712
061 3 PLMB 008 MEP - HVAC/ Plumbing	Replace electric water coolers - Replace corridor water coolers -Corridor 1C4	3,000	1	3,000	-	-	-	-	2,000	-	-	2,000	400	2,400	240	2,640	528	3,168
061 3 PLMB 009 MEP - HVAC/ Plumbing	Replace trough sink - Replace 3 person porcelain trough sink with tri-fount sink in rooms E107	12,000	2	-	12,000	-	-	-	7,500	-	-	7,500	1,500	9,000	900	9,900	1,980	11,880

Page 4

RCSD F	acility Name:	#061 - 18001 Main St	treet East (East HS)	Date:	3/17/2016															
SED Bu	ilding Name:	East High School		Gross Bldg	418,536															
SED Bu	ilding Number:			Area (sf): Site (acres):	29.03															
				2015 \$					ade breakdowi						20%		10%		20%	
RCSD Bldg #	Trade Item	# RCSD Item Category	Action Item Name & Description	Estimated Project Cost	Year Priority Completed	Priority 1	Priority 2	Priority 3	SITE	GC	PC	НС	EC		Design / Bid Contingency	Bid Day Hard Cost	Construction Contingency	Total Hard Cost	Soft Cost	Total Project Cost
	3 PLMB 010	MEP - HVAC/ Plumbing	Reconfigure DF/cuspidor - Replace DF and cuspidor with EWC with bottle filler in C-Gym	6,000	1	6,000	-	-	-	-	4,000	-	-	4,000	800	4,800	480	5,280	1,056	6,336
061	3 PLMB 011	MEP - HVAC/ Plumbing	Replace drinking fountain - Replace corridor drinking fountain with electric water cooler -Corridor 1C21	3,000	1	3,000	-	-	-	-	2,000	-	-	2,000	400	2,400	240	2,640	528	3,168
061	3 PLMB 012	MEP - HVAC/ Plumbing	Replace sink faucets - Replace faucets at home ec and art room sinks in room F213, F217, F219,310(2)	4,000	1	4,000	-	-	-	-	2,500	-	-	2,500	500	3,000	300	3,300	660	3,960
061	3 PLMB 013	MEP - HVAC/ Plumbing	Reconfigure water heater and add insulation - Review use of domestic storage tank and provide piping insulation in boiler room E100. Provide high efficiency water heater if necessary. Lighting - Replace/add boiler room lighting.	87,000	1	87,000	-	-	-		30,000	-	25,000	55,000	11,000	66,000	6,600	72,600	14,520	87,120
061	3 PLMB 014	MEP - HVAC/ Plumbing	Provide emergency eyewash - provide an emergency eyewash in D wing basement chiller room.	5,000	1	5,000	-	-	-	-	3,000	-	-	3,000	600	3,600	360	3,960	792	4,752
061	3 PLMB 015	MEP - HVAC/ Plumbing	Provide bottle fillers - Provide 3 bottle fillers in location per the district. (requires replacement of electric water coolers)	7,000	1	7,000	-			-	4,500	-	-	4,500	900	5,400	540	5,940	1,188	7,128
061	4 HVAC 001	MEP - HVAC/ Plumbing	The roof mounted refrigerant piping systems are exposed to the elements. Insulate the piping and wrap with Alumaguard jacketing.	2,000	1	2,000		-		-	-	1,250	-	1,250	250	1,500	150	1,650	330	1,980
061	4 HVAC 002	MEP - HVAC/ Plumbing	Replace the HVAC systems for the Community Health Suite.	266,000	1	266,000			-	14,000	-	126,000	28,000	168,000	33,600	201,600	20,160	221,760	44,352	266,112
061	4 HVAC 003	MEP - HVAC/ Plumbing	Replace original cabinet heaters and unit heaters (approximately 21 units).	266,000	1	266,000		-	-	-	-	136,500	31,500	168,000	33,600	201,600	20,160	221,760	44,352	266,112
061	4 HVAC 004	MEP - HVAC/ Plumbing	Replace original radiation and convectors (approximately 50 units).	396,000	1	396,000	-	-	-	-	-	250,000	-	250,000	50,000	300,000	30,000	330,000	66,000	396,000
061	4 HVAC 005	MEP - HVAC/ Plumbing	Provide exhaust to Toilet Room B105A.	22,000	1	22,000	-	-	-	-	-	12,500	1,500	14,000	2,800	16,800	1,680	18,480	3,696	22,176
061	4 HVAC 006	MEP - HVAC/ Plumbing	Clean Main Office Suite ductwork systems.	8,000	1	8,000	-	-	-	-	-	5,000	-	5,000	1,000	6,000	600	6,600	1,320	7,920
061	4 HVAC 007	MEP - HVAC/ Plumbing	Replace the HVAC systems for Office Suite A100.	64,000	2		64,000	-	-	2,925	-	26,325	10,850	40,100	8,020	48,120	4,812	52,932	10,586	63,518
061	4 HVAC 008	MEP - HVAC/ Plumbing	Replace the HVAC systems for Office Suite A109.	106,000	2	-	106,000	-	-	5,600	-	50,400	11,200	67,200	13,440	80,640	8,064	88,704	17,741	106,445
061	4 HVAC 009	MEP - HVAC/ Plumbing	Clean the Music Suite ductwork systems.	4,000	1	4,000	-	-	-	-	-	2,500	-	2,500	500	3,000	300	3,300	660	3,960
061	4 HVAC 010	MEP - HVAC/ Plumbing	Replace the return grilles in Music A112.	2,000	1	2,000	-	-	-	-	-	1,500	-	1,500	300	1,800	180	1,980	396	2,376
061	4 HVAC 011	MEP - HVAC/ Plumbing	Replace the missing diffuser in Practice Room A114H.	-	1	-	-	-	-	-	-	250	-	250	50	300	30	330	66	396
061	4 HVAC 012	MEP - HVAC/ Plumbing	Provide a mechanical ventilation system to Lounge A119.	22,000	1	22,000	-	-	-	-	-	12,500	1,500	14,000	2,800	16,800	1,680	18,480	3,696	22,176
061	4 HVAC 013	MEP - HVAC/ Plumbing	Replace the HVAC systems for Forum B125 (SAF-006). Includes removal of ASBN ceiling plaster and new ceiling tiles. Alternate to this would be painting the ceiling, which is under 2 GC 008	384,000	2	-	384,000	-	-	80,000	-	112,500	50,000	242,500	48,500	291,000	29,100	320,100	64,020	384,120
061	4 HVAC 014	MEP - Electrical	Replace air handling unit SAF-007 and associated ductwork systems.	113,000	2	-	113,000	-	-	5,125	-	46,125	20,000	71,250	14,250	85,500	8,550	94,050	18,810	112,860
061	4 HVAC 015	MEP - HVAC/ Plumbing	Replace the Kitchen Suite HVAC systems.	428,000	1	428,000	-	-	-	20,800	-	208,000	41,600	270,400	54,080	324,480	32,448	356,928	71,386	428,314
061	4 HVAC 016	MEP - HVAC/ Plumbing	Replace the Faculty Dining relief systems.	36,000	1	36,000	-	-	-	-	-	20,000	3,000	23,000	4,600	27,600	2,760	30,360	6,072	36,432

RCSD 2015 Comprehensive Facilities Assessment

RCSD Facility Name: #061 - 18001 Main Street East (East HS)

Date: 3/17/2016

SED Building Name:East High SchoolGross Bldg<br/>Area (sf):418,536SED Building Number:103Site (acres):29.03

		2015\$				Ti	rade breakdo	wn					20%		10%		20%	
RCSD Trade Item # RCSD Item Category	Action Item Name & Description	Estimated	Year Priority	Priority 1	Priority 2	Priority 3	SITE	GC	PC	НС	EC	Sub-total	Design / Bid	Bid Day Hard		Total Hard		Total Project
Bldg # 061 4 HVAC 017 MEP - HVAC/ Plumbing	Replace the Cafeteria air handling units (SAF-010, 011) and associated ductwork systems.	Project Cost 956,000	Completed 1	956,000	-	-	-	58,375	-	467,000	78,375	603,750	Contingency 120,750	724,500	72,450	<b>Cost</b> 796,950	159,390	956,340
061 4 HVAC 018 MEP - HVAC/ Plumbing	Replace the HVAC systems to Student Serving B-121.	139,000	1	139,000	-	-	-	8,000	-	64,000	16,000	88,000	17,600	105,600	10,560	116,160	23,232	139,392
061 4 HVAC 019 MEP - HVAC/ Plumbing	Replace air handling unit SAF-017.	59,000	1	59,000	-	-	-	-	-	32,000	5,000	37,000	7,400	44,400	4,440	48,840	9,768	58,608
061 4 HVAC 020 MEP - HVAC/ Plumbing	Replace the exhaust system in Laundry C109 and vent the dryer to the exterior.	25,000	2	-	25,000	-	-	-	-	14,000	1,500	15,500	3,100	18,600	1,860	20,460	4,092	24,552
061 4 HVAC 021 MEP - HVAC/ Plumbing	Replace the Large Gymnasium HVAC systems.	645,000	1	645,000	-	-	-	-	-	387,275	20,000	407,275	81,455	488,730	48,873	537,603	107,521	645,124
061 4 HVAC 022 MEP - HVAC/ Plumbing	Remove four (4) window a/c units and provide ductless split systems integrated into the building DDC systems. Provide new windows where units were.	101,000	2	-	101,000	-		14,000	4,000	40,000	6,000	64,000	12,800	76,800	7,680	84,480	16,896	101,376
061 4 HVAC 023 MEP - HVAC/ Plumbing	Remove the abandoned exhaust system in Classroom E107.	3,000	3	-	-	3,000	-	-	-	1,500	500	2,000	400	2,400	240	2,640	528	3,168
061 4 HVAC 024 MEP - HVAC/ Plumbing	Insulate the heating piping in Classroom E107.	2,000	1	2,000	-	-	-	-	-	1,000	-	1,000	200	1,200	120	1,320	264	1,584
061 4 HVAC 025 MEP - HVAC/ Plumbing	Provide ductless split systems to six (6) Data Closets.	119,000	1	119,000	-	-	-	-	6,000	60,000	9,000	75,000	15,000	90,000	9,000	99,000	19,800	118,800
061 4 HVAC 026 MEP - HVAC/ Plumbing	Provide a mechanical ventilation system to the Custodial Office and replace the Toilet Room radiation.	30,000	2	-	30,000	-	1	-	-	17,500	1,500	19,000	3,800	22,800	2,280	25,080	5,016	30,096
061 4 HVAC 027 MEP - HVAC/ Plumbing	Provide ductless split systems to six (6) Computer Classrooms.	119,000	1	119,000				-	6,000	60,000	9,000	75,000	15,000	90,000	9,000	99,000	19,800	118,800
061 4 HVAC 028 MEP - HVAC/ Plumbing	The dryer in Classroom F104 is vented below adjacent windows. Provide new exhaust ductwork and terminate through the roof. Patch wall.	19,000	2		19,000	-	-	500	-	10,000	1,500	12,000	2,400	14,400	1,440	15,840	3,168	19,008
061 4 HVAC 029 MEP - HVAC/ Plumbing	Remove the portable a/c unit from Classroom F104 & D231 and provide a ductless split system.	40,000	3			40,000	-	-	2,000	20,000	3,000	25,000	5,000	30,000	3,000	33,000	6,600	39,600
061 4 HVAC 030 MEP - HVAC/ Plumbing	Remove the abandoned air handling system from Mechanical Room F106.	4,000	3		-	4,000	-	-	-	2,500	-	2,500	500	3,000	300	3,300	660	3,960
061 4 HVAC 031 MEP - HVAC/ Plumbing	Provide an exhaust system for Science F112.	26,000	2	-	26,000	-	-	-	-	15,000	1,500	16,500	3,300	19,800	1,980	21,780	4,356	26,136
061 4 HVAC 032 MEP - HVAC/ Plumbing	Replace the unit ventilators and condensing units in Classrooms F119, F121 & F123.	97,000	1	97,000	-	-	-	-	3,000	49,500	9,000	61,500	12,300	73,800	7,380	81,180	16,236	97,416
061 4 HVAC 033 MEP - HVAC/ Plumbing	Provide a relief system for the 1st Floor Area "F" Classrooms.	39,000	1	39,000	-	-	-	-	-	24,500	-	24,500	4,900	29,400	2,940	32,340	6,468	38,808
061 4 HVAC 034 MEP - HVAC/ Plumbing	Replace the exhaust fan (GEF-048) in F109.	18,000	1	18,000	-	-	-	-	-	10,000	1,500	11,500	2,300	13,800	1,380	15,180	3,036	18,216
061 4 HVAC 035 MEP - HVAC/ Plumbing	Replace the unit ventilator in F105.	22,000	1	22,000	-	-	-	-	-	12,500	1,500	14,000	2,800	16,800	1,680	18,480	3,696	22,176
061 4 HVAC 036 MEP - HVAC/ Plumbing	Provide a mechanical ventilation system to Kitchen F103A.	32,000	1	32,000	-	-	-	2,000	-	15,000	3,000	20,000	4,000	24,000	2,400	26,400	5,280	31,680
061 4 HVAC 037 MEP - HVAC/ Plumbing	Replace the missing register in Library D201.	-	1	-	-	-	-	-	-	250	-	250	50	300	30	330	66	396
061 4 HVAC 038 MEP - HVAC/ Plumbing	Provide a mechanical ventilation system to Office D242.	29,000	2	-	29,000	-	-	1,000	-	12,500	4,500	18,000	3,600	21,600	2,160	23,760	4,752	28,512
061 4 HVAC 039 MEP - HVAC/ Plumbing	Provide an exhaust system for Science Rooms F202, 204, 208A and 208.	42,000	1	42,000	-	-	-	-	-	25,000	1,500	26,500	5,300	31,800	3,180	34,980	6,996	41,976

Page 5 RCSD 2015 Comprehensive Facilities Assessment

RCSD Facility Name:	#061 - 18001 Main S	treet East (East HS)	Date:	3/17/2016															
SED Building Name:	East High School		Gross Bldg	418,536															
SED Building Number	: 103		Area (sf): Site (acres):	29.03															
RCSD Trade Iten	n # RCSD Item Category	Action Item Name & Description	2015 \$ Estimated	Year Priority	Priority 1	Priority 2	T Priority 3	rade breakdow	/n GC	PC	НС	EC	Sub-total	20% Design / Bid	Bid Day Hard	10%	Total Hard	20% Soft Cost	Total Project
Bldg #			Project Cost	Completed	Priority 1	Priority 2	•	SIIE	GC .	PC				Contingency	Cost	Contingency	Cost		Cost
061 4 HVAC 040	MEP - HVAC/ Plumbing	The range hoods in F214 and F218 exhaust below the windows on the floor above. Relocate the exhaust ductwork to terminate at the roof level.	73,000	3	-	-	73,000	-	-	-	40,000	6,000	46,000	9,200	55,200	5,520	60,720	12,144	72,864
061 4 HVAC 041	MEP - HVAC/ Plumbing	Vent the dryer in Classroom F216 to the exterior.	14,000	1	14,000	-	-	-	-	-	7,500	1,500	9,000	1,800	10,800	1,080	11,880	2,376	14,256
061 4 HVAC 042	MEP - HVAC/ Plumbing	Provide a recirculating hood for the range in Classroom F213.	5,000	2	-	5,000	-	-	-	-	1,500	1,500	3,000	600	3,600	360	3,960	792	4,752
061 4 HVAC 043	MEP - HVAC/ Plumbing	Replace the fume hoods in Classrooms F205 and F209.	57,000	2	-	57,000	-	-	-	-	30,000	6,000	36,000	7,200	43,200	4,320	47,520	9,504	57,024
061 4 HVAC 044	MEP - HVAC/ Plumbing	Replace exhaust fan GEF-039 in Custodial Closet by Stair #11.	14,000	2	-	14,000	-	-		-	7,500	1,500	9,000	1,800	10,800	1,080	11,880	2,376	14,256
061 4 HVAC 045	MEP - HVAC/ Plumbing	Provide a mechanical ventilation system to Office F317A.	22,000	1	22,000	-	-		-		12,500	1,500	14,000	2,800	16,800	1,680	18,480	3,696	22,176
061 4 HVAC 046	MEP - HVAC/ Plumbing	Provide a mechanical ventilation system to Office F315.	22,000	1	22,000	-	·	-	-		12,500	1,500	14,000	2,800	16,800	1,680	18,480	3,696	22,176
061 4 HVAC 047	MEP - HVAC/ Plumbing	Provide an exhaust system to Art F313.	22,000	1	22,000	-	-	-	-	-	12,500	1,500	14,000	2,800	16,800	1,680	18,480	3,696	22,176
061 4 HVAC 048	MEP - HVAC/ Plumbing	Replace the paint booth and add a general exhaust system to Art Room F310.	49,000	1	49,000		-	<u> </u>	-	-	25,000	6,000	31,000	6,200	37,200	3,720	40,920	8,184	49,104
061 4 HVAC 049	MEP - HVAC/ Plumbing	Provide a mechanical ventilation system to Classroom F301.	44,000	1	44,000				-	-	25,000	3,000	28,000	5,600	33,600	3,360	36,960	7,392	44,352
061 4 HVAC 050	MEP - HVAC/ Plumbing	Provide a mechanical ventilation system to Office D330A.	25,000	2	·	25,000		-	-	-	12,500	3,000	15,500	3,100	18,600	1,860	20,460	4,092	24,552
061 4 HVAC 051	MEP - HVAC/ Plumbing	Correct airflow leakage on the casing and at the VAV terminals for the air handling unit Serving the Music Suite.	8,000	1	8,000	-		-	-	-	5,000	-	5,000	1,000	6,000	600	6,600	1,320	7,920
061 4 HVAC 052	MEP - HVAC/ Plumbing	Replace the Auditorium Lobby exhaust fans GEF-002 and 003.	57,000	1	57,000	-	-	-	-	-	30,000	6,000	36,000	7,200	43,200	4,320	47,520	9,504	57,024
061 4 HVAC 053	MEP - HVAC/ Plumbing	Replace the "B" & "A" Wing chiller system with an air cooled system.	554,000	1	554,000	-	-	-	-	-	300,000	50,000	350,000	70,000	420,000	42,000	462,000	92,400	554,400
061 4 HVAC 054	MEP - HVAC/ Plumbing	Replace the "D", "E", & "F" wing chillers with air cooled systems.	887,000	1	887,000	-	-	-	-	-	500,000	60,000	560,000	112,000	672,000	67,200	739,200	147,840	887,040
061 4 HVAC 055	MEP - HVAC/ Plumbing	Replace air handling unit SAF-008 and associated exhaust fan.	95,000	1	95,000	-	-	-	-	-	50,000	10,000	60,000	12,000	72,000	7,200	79,200	15,840	95,040
061 4 HVAC 056	MEP - HVAC/ Plumbing	Replace the Small Gym HVAC Systems.	353,000	1	353,000	-	-	-	-	-	203,000	20,000	223,000	44,600	267,600	26,760	294,360	58,872	353,232
061 5 ELEC 001	MEP - Electrical	Interior Electrical Distribution - Replace remaining obsolete secondary panelboards in basement (10), Motor control centers (3) and MV substation #1 in basement.	634,000	1	634,000	-	-	-	-	-	-	400,000	400,000	80,000	480,000	48,000	528,000	105,600	633,600
061 5 ELEC 002	MEP - Electrical	Lighting - Replace HID gym lighting with LED	71,000	2	-	71,000	-	-	-	-	-	45,000	45,000	9,000	54,000	5,400	59,400	11,880	71,280
061 5 ELEC 003	MEP - Electrical	Lighting - Replace and add building mounted lighting at all exit discharges/canopies except main near security station (25).	79,000	1	79,000	-	-	-	-	-	-	50,000	50,000	10,000	60,000	6,000	66,000	13,200	79,200
061 5 ELEC 004	MEP - Electrical	Lighting - Replace/add basement/crawlspace lighting	79,000	3	-	-	79,000	-	-	-	-	50,000	50,000	10,000	60,000	6,000	66,000	13,200	79,200

RCSD 2015 Comprehensive Facilities Assessment Print date 4/5/2016 Page 6

RCSD Facility Name:	#061 - 18001 Main St	reet East (East HS)	Date:	3/17/2016															
SED Building Name:	East High School		Gross Bldg	418,536															
SED Building Number:	•		Area (sf): Site (acres):	29.03															
			2015 \$					Trade breakdo	own					20%		10%		20%	
	# RCSD Item Category	Action Item Name & Description	Estimated	Year Priority	Priority 1	Priority 2	Priority 3	SITE	GC	PC	НС	EC	Sub-total	0 ,	•	Construction	Total Hard	Soft Cost	Total Project
Bldg # 061 5 ELEC 005	MEP - Electrical	Communications - Replace building wide and paging system with dedicated speaker wiring to each classroom ( ACBM assumed on inside of units, quantity and cost not included)	<b>Project Cost</b> 478,000	Completed 1	478,000	-	-	-			-	302,000	302,000	60,400	Cost 362,400	36,240	Cost 398,640	79,728	Cost 478,368
061 5 ELEC 006	MEP - Electrical	Communications - Replace master clock and secondary clocks throughout building	404,000	1	404,000	-	-	-	-	-	-	255,000	255,000	51,000	306,000	30,600	336,600	67,320	403,920
061 5 ELEC 007	MEP - Electrical	Fire alarm - Replace fire alarm system in its entirety with newer point addressable system; add strobes to classrooms. Add exterior strobes in courtyards.	2,218,000	1	2,218,000	-	-	-		-	-	1,400,000	1,400,000	280,000	1,680,000	168,000	1,848,000	369,600	2,217,600
061 5 ELEC 008	MEP - Electrical	CO Detection - Add CO detection to all areas that are heated with gas fired units and rooms that have gas turrets.	48,000	1	48,000	-	-		•	-	-	30,000	30,000	6,000	36,000	3,600	39,600	7,920	47,520
061 5 ELEC 009	MEP - Electrical	Emergency Exits - Replace and add exits in basement/crawlspace. Replace damaged exits throughout building. Add exterior rated exit signs in courtyards.	63,000	1	63,000	-		•	-		-	40,000	40,000	8,000	48,000	4,800	52,800	10,560	63,360
061 5 ELEC 010	MEP - Electrical	Emergency Generator - Replace and upsize generator, provide and rework emergency panelboards to separate life safety and equipment. Provide 2 ATS's and locate genset to 2hr. Rated room or exterior.	673,000	1	673,000				-	-	-	425,000	425,000	85,000	510,000	51,000	561,000	112,200	673,200
061 5 ELEC 011	MEP - Electrical	Replace radio antenna (East side of building) - Demo foundation antenna and fencing. Replace with new foundation, antenna and fencing.	911,000	2	-	911,000		500,000	75,000	-	-	-	575,000	115,000	690,000	69,000	759,000	151,800	910,800
		SUB-TOTAL - FILTERED ITEMS ONLY Design / Bid Contingency						<b>899,575</b> 179,915	<b>11,906,461</b> 2,381,292	<b>504,700</b> 100,940	<b>4,701,475</b> 940,295	<b>4,213,175</b> 842,635	<b>22,225,386</b> 4,445,077	4,445,077	26,670,463	2,667,046	29,337,510	5,867,502	35,205,011
		Bid Day Hard Cost						1,079,490	14,287,753	605,640	5,641,770	5,055,810	26,670,463						
		Construction Contingency Total Hard Cost						107,949 1,187,439	1,428,775 15,716,529	60,564 666,204	564,177 6,205,947	505,581 5,561,391	2,667,046 29,337,510						
		Soft Cost						237,488	3,143,306	133,241	1,241,189	1,112,278	5,867,502						
		TOTAL PROJECT COST - FILTERED ITEMS ONLY	35,204,000		20,195,000	14,605,000	404,000	1,424,927	18,859,834	799,445	7,447,136	6,673,669	35,205,011						
		SUB-TOTAL - ALL ITEMS  Design / Bid Contingency  Bid Day Hard Cost  Construction Contingency  Total Hard Cost  Soft Cost						899,575 179,915 1,079,490 107,949 1,187,439 237,488	11,906,461 2,381,292 14,287,753 1,428,775 15,716,529 3,143,306	<b>504,700</b> 100,940 605,640 60,564 666,204 133,241	<b>4,701,475</b> 940,295 5,641,770 564,177 6,205,947 1,241,189	<b>4,213,175</b> 842,635 5,055,810 505,581 5,561,391 1,112,278	<b>22,225,386</b> 4,445,077 26,670,463 2,667,046 29,337,510 5,867,502	4,445,077	26,670,463	2,667,046	29,337,510	5,867,502	35,205,011
		TOTAL PROJECT COST - ALL ITEMS	35,204,000		20,195,000	14,605,000	404,000	1,424,927	18,859,834	799,445	7,447,136	6,673,669	35,205,011						

			1000 104 / Hexamaer	i street (Mombe 115)																	
SED Bu	uilding Na	me:	Monroe M. S.		Gross Bldg Area (sf):	279,618															7
SED Bu	uilding Nu	mber:	0-107		Site (acres):	8.10															
					2015 \$				7	Trade breakdow						20%		10%		20%	
RCSD Bldg #	Trade	Item #	RCSD Item Category	Action Item Name & Description	Estimated Project Cost	Year Priority Completed	Priority 1	Priority 2	Priority 3	SITE	GC	PC	HC	EC		Design / Bid I	Bid Day Hard Cost	Construction Contingency	Total Hard Cost	Soft Cost 1	Total Project Cost
	1 SITE	001	Misc. Bldg. Sys Site Imp./ Acquisition	Rehabilitate Asphalt Pavement at Parking Lots and Entrance Drive East of School including selective 8 ft high chain link fence replacements	218,000	Completed				137,500					137,500	27,500	165,000	16,500	181,500	36,300	217,800
066	1 SITE	002	Misc. Bldg. Sys Site Imp./ Acquisition	Perform Selective Concrete Site Wall repairs and replacements at various areas South of school	127,000		-	-	-	80,000	-	-	-	-	80,000	16,000	96,000	9,600	105,600	21,120	126,720
066	1 SITE	003	Misc. Bldg. Sys Site Imp./ Acquisition	Rehabilitate Asphalt Pavement at Parking Areas West of School and at Service drive and parking lot from Pearl Street.	86,000		-			54,000		-			54,000	10,800	64,800	6,480	71,280	14,256	85,536
066	1 SITE	004	Misc. Bldg. Sys Site Imp./ Acquisition	Selective Concrete Sidewalk and 8 ft high chain link fence replacements North of School	71,000		-	-	-	45,000	-	-	-	-	45,000	9,000	54,000	5,400	59,400	11,880	71,280
066	2 GC	001	Renovation	Rehabilitate men's and women's PE staff suites	715,000		-	-	-	-	223,680	72,140	92,000	63,500	451,320	90,264	541,584	54,158	595,742	119,148	714,891
	2 GC			Rehabilitation of exterior masonry: on-going	1,561,000		-	-	-	-	985,670		-	-	985,670	197,134	1,182,804	118,280	1,301,084	260,217	1,561,301
066	2 GC	003	Renovation	Replace vct flooring: on-going	81,000		-	-			51,200	-	-	-	51,200	10,240	61,440	6,144	67,584	13,517	81,101
066	2 GC	004	Renovation	Replace wood flooring with vct	282,000		-	-			178,000		-	-	178,000	35,600	213,600	21,360	234,960	46,992	281,952
066	2 GC	006	Renovation	Rehabilitate ceramic tile flooring in Boy's and Girl's locker room	50,000		-		-		31,500	-	-	-	31,500	6,300	37,800	3,780	41,580	8,316	49,896
066	2 GC	007	Renovation	Rehabilitate faculty toilet room 165B	45,000		-				19,440	4,000	3,500	1,500	28,440	5,688	34,128	3,413	37,541	7,508	45,049
066	2 GC	008	Renovation	Replace Stair doors, exit # 3	7,000		-				4,300	-	-	-	4,300	860	5,160	516	5,676	1,135	6,811
066	2 GC	009	Renovation	Rehabilitate Faculty dining C-11 and C-12	302,000				-		94,575	30,500	38,900	26,687	190,662	38,132	228,794	22,879	251,674	50,335	302,009
066	2 GC	010	Renovation	Rehabilitate single use toilet rooms C-3, C-8, C-7	116,000			-	-	-	53,000	6,000	10,200	4,000	73,200	14,640	87,840	8,784	96,624	19,325	115,949
066	2 GC	011	Renovation	Interior door replacement: on going - (10) doors, Sentronic opener/closer.	66,000				-	-	31,650	-	-	10,000	41,650	8,330	49,980	4,998	54,978	10,996	65,974
066	2 GC	013	Renovation	Rehabilitate classrooms 161, 160, 140, 141	980,000			-	-	-	436,800	25,500	92,700	63,700	618,700	123,740	742,440	74,244	816,684	163,337	980,021
066	2 GC	014	Building Envelope - Windows/ Doors	Replace exterior hm doors and frame.	312,000			-	-	-	196,500	-	-	500	197,000	39,400	236,400	23,640	260,040	52,008	312,048
066	2 GC	015	Renovation	Rehabilitate exterior main entry stair and ramp	40,000		-	-	-	-	25,000	-	-	-	25,000	5,000	30,000	3,000	33,000	6,600	39,600
066	2 GC	016	Renovation	Replace (6) sets of two step stoop, east side of cafeteria.	24,000		-	-	-	-	15,000	-	-	-	15,000	3,000	18,000	1,800	19,800	3,960	23,760
066	2 GC	017	Renovation	Replace ramp next to cafeteria, east side	32,000		-	-	-	-	20,000	-	-	-	20,000	4,000	24,000	2,400	26,400	5,280	31,680
066	2 GC	018	Renovation	Replace loading dock and stair at cafeteria.	48,000		-	-	-	-	30,000	-	-	-	30,000	6,000	36,000	3,600	39,600	7,920	47,520
066	2 GC		Building Envelope - Windows/ Doors	Replace over head door at Boiler room	9,000		-	-	-	-	5,000	-	-	500	5,500	1,100	6,600	660	7,260	1,452	8,712
066	2 GC	020	Building Envelope - Windows/ Doors	Replace louvers	19,000		-	-	-	-	11,780	-	-	-	11,780	2,356	14,136	1,414	15,550	3,110	18,660
066	2 GC	021	Renovation	Rehabilitate exterior concrete stoop and base of columns at $\operatorname{Exit} 4$	40,000		-	-	-	-	25,000	-	-	-	25,000	5,000	30,000	3,000	33,000	6,600	39,600
066	2 GC	022	Renovation	Retaining wall south of Exit #5: replace in it entirety	40,000		-	-	-	-	25,000	-	-	-	25,000	5,000	30,000	3,000	33,000	6,600	39,600
066	2 GC		Building Envelope - Windows/ Doors	Window replacement: all floor; some rebalancing; kalwall replacement at gym and swimming pool.	3,860,000		-	-	-	-	2,436,600	-	-	-	2,436,600	487,320	2,923,920	292,392	3,216,312	643,262	3,859,574

Page 1 RCSD 2015 Comprehensive Facilities Assessment

Date: 4/4/2016

RCSD Facility Name: #066 - 164 Alexander Street (Monroe HS)

RCSD Facility Name:	#066 - 164 Alexander	Street (Monroe HS)	Date:	4/4/2016															
SED Building Name:	Monroe M. S.		Gross Bldg	279,618															
SED Building Number:	0-107		Area (sf): Site (acres):	8.10															
			2015\$				Tr	ade breakdov	vn					20%		10%		20%	
RCSD Trade Item# Bldg#	# RCSD Item Category	Action Item Name & Description	Estimated Project Cost	Year Priority Completed	Priority 1	Priority 2	Priority 3	SITE	GC	PC	HC	EC	Sub-total	Design / Bid Contingency	Bid Day Hard Cost	Construction Contingency	Total Hard Cost	Soft Cost	Total Project Cost
	Building Envelope - Roofing	Based on the roof plan of FMP Phase 1 in progress the modified recommended estimated cost for a proposed SBS roof system is approx. 21,780 sf.	862,000		-	-	-	-	544,500	-	-	-	544,500	108,900	653,400	65,340	718,740	143,748	862,488
066 2 GC 026	Building Envelope - Masonry	Remove Chimney: Completely remove abandoned chimney and provide new flue, liner and stone cap (assumed ACM)	79,000		-	-	-	-	50,000	-	-	-	50,000	10,000	60,000	6,000	66,000	13,200	79,200
066 2 GC 027	Renovation	Elevator Modernization	150,000		-	-	-	-	95,000	-	-	-	95,000	19,000	114,000	11,400	125,400	25,080	150,480
066 2 GC 028	Renovation	Rehabilitate Custodial closet 130A	23,000		-	-	-	-	4,000	5,000	5,000	500	14,500	2,900	17,400	1,740	19,140	3,828	22,968
066 2 GC 029	Renovation	Rehabilitate 4th floor band room	1,048,000		-	-	-	-	461,700	130,051	-	70,035	661,786	132,357	794,143	79,414	873,558	174,712	1,048,269
066 2 GC 030	Renovation	Renovate passageway to exterior door Toilet room C-3. Replace fin tube.	24,000		-	-	-	-	10,000		5,000	-	15,000	3,000	18,000	1,800	19,800	3,960	23,760
066 3 PLMB 001	MEP - HVAC/ Plumbing	Bldg is currently undergoing major renovations in three phases (2015-2018). Phase 1 replaced storm leaders and roof drains and added condensate drains for chilled beams throughout. Phase 2 and 3 scope is currently being determined and is expected to renovate nearly all plumbing related fixtures and equipment.	-		-				· ·	¥.	-	-	·	-	-	-	-	-	-
066 4 HVAC 001	MEP - HVAC/ Plumbing	Bldg is currently undergoing major renovations in three phases (2015-2018). Phase 1 replaced the majority of the HVAC systems and added air conditioning systems. Phase 2 and 3 scope is currently being determined and is expected to renovate the remaining HVAC systems.	-						-	-	-	-	-	-	-	-	-	-	-
066 5 ELEC 001	MEP - Electrical	Bldg is currently undergoing major renovations in three phases (2015-2018). Phase 1: Replace entire electrical power distribution system. Phase 2 to include fire alarm, LED lighting, paging and intercom, master and secondary clock system, data system and security systems replacement in it's entirety throughout building.					-	-	-	-	-	-	_	-	-	-	-	_	-
		SUB-TOTAL - FILTERED ITEMS ONLY Design / Bid Contingency Bid Day Hard Cost Construction Contingency Total Hard Cost Soft Cost						316,500 63,300 379,800 37,980 417,780 83,556	6,064,895 1,212,979 7,277,874 727,787 8,005,661 1,601,132	273,191 54,638 327,829 32,783 360,612 72,122	247,300 49,460 296,760 29,676 326,436 65,287	240,922 48,184 289,106 28,911 318,017 63,603	<b>7,142,808</b> 1,428,562 8,571,370 857,137 9,428,507 1,885,701	1,428,562	8,571,370	857,137	9,428,507	1,885,701	11,314,208
		TOTAL PROJECT COST - FILTERED ITEMS ONLY	11,317,000			-	-	501,336	9,606,794	432,735	391,723	381,620	11,314,208						
		SUB-TOTAL - ALL ITEMS Design / Bid Contingency Bid Day Hard Cost Construction Contingency Total Hard Cost Soft Cost TOTAL PROJECT COST - ALL ITEMS	11,317,000		-	-	-	316,500 63,300 379,800 37,980 417,780 83,556 501,336	6,064,895 1,212,979 7,277,874 727,787 8,005,661 1,601,132 9,606,794	273,191 54,638 327,829 32,783 360,612 72,122 432,735	247,300 49,460 296,760 29,676 326,436 65,287 391,723	240,922 48,184 289,106 28,911 318,017 63,603 381,620	<b>7,142,808</b> 1,428,562 8,571,370 857,137 9,428,507 1,885,701 <b>11,314,208</b>	1,428,562	8,571,370	857,137	9,428,507	1,885,701	11,314,208

RCSD Facility Name: #070 - 655 Colfax Street (Edison) Date: 3/18/2016

SED Building Name: Edison Tech/OCC H. S.

SED Building Number: 111 Gross Bldg Area (sf): Site (acres): 29.32

SED Building Number: 111	Site (acres): 2015 \$	29.32			T	ado broakdou	ın.					20%		100/		20%	
RCSD Trade Item # RCSD Item Category Action Item Name & D		Year Priorit	ty Priority 1	Priority 2	Priority 3	ade breakdow SITE	GC	PC	НС	EC	Sub-total		Bid Day Hard	10% Construction	Total Hard		Total Project
Bldg # 070 1 SITE 001 Misc. Bldg. Sys Site Imp./ Refurbish irrigation s	Project Cost system - Irrigation pop up sprinkler 158,000	Completed	_	_	_	100,000	_	_	_	_	100,000	Contingency 20,000	Cost 120,000	Contingency 12,000	Cost 132,000	26,400	Cost 158,400
0 , 1.	and water ponds up in the associated					100,000					100,000	20,000	120,000	12,000	132,000	20,400	138,400
Acquisition CIP RFP) including as selective stone curb	sphalt Parking Lot (listed in 2015/2016 781,000 sphalt pavement rehabilitation, replacement, Trench Drain atch Basin Rehabilitation		-	-	-	493,000	-	-	-	-	493,000	98,600	591,600	59,160	650,760	130,152	780,912
Acquisition Street including Aspl	Access Roadway-McCrackanville 611,000 halt Pavement Rehabilitation, Stone B' high chain Link fence Replacement wement		-	-	-	386,000		-	-	-	386,000	77,200	463,200	46,320	509,520	101,904	611,424
Acquisition Pavement Rehabilita concrete Walk Repla	sphalt Parking Lot including asphalt 716,000 ation, Selective Stone Curb and acements, Trench drain replacement, tations, Chain Link Fence Replacement, te lighting repairs		-	-	-	452,000			-	-	452,000	90,400	542,400	54,240	596,640	119,328	715,968
	ent Between Ball Diamond and Tennis 79,000 in Tile and Lawn Drain Installations		-			50,000	-	-	-	-	50,000	10,000	60,000	6,000	66,000	13,200	79,200
070 1 SITE 006 Misc. Bldg. Sys Site Imp./ Selective 4 foot High Acquisition Bleachers	Chain Link Fence Replacement at 55,000		-			35,000	-	-	-	-	35,000	7,000	42,000	4,200	46,200	9,240	55,440
	Street Asphalt Parking Lots - Including 272,000 ehabilitation, and selective concrete				-	172,000	-	-	-	-	172,000	34,400	206,400	20,640	227,040	45,408	272,448
070 1 SITE 008 Misc. Bldg. Sys Site Imp./ Structural Concrete Acquisition plaza	Repairs under West Parking lot entry 11,000			-	-	-	7,000	-	-	-	7,000	1,400	8,400	840	9,240	1,848	11,088
Boy's Locker Room, G	e Locker Room toilet rooms: (382 SF)  Girls Locker Room, PE Office Toilet es, piping, exhaust, finishes, partitions ume ACM)				-	-	55,570	65,000	9,741	4,011	134,322	26,864	161,186	16,119	177,305	35,461	212,766
1D5B, 1D1A, 1D1B, F 3B30, 3B40, 3B41 ind	e Staff toilet rooms: (980 SF) 1D5A, 113, H16, 2E17, 2E20, 3A21H, 3B31, cluding new fixtures, piping, exhaust, nd accessories (assume ACM)			-	-	-	160,720	120,000	55,000	70,000	405,720	81,144	486,864	48,686	535,550	107,110	642,660
2G24, 2G25 including	e Auditoium toilet rooms: (338 SF) 188,000 g new fixtures, piping, exhaust, nd accessories (assume ACM)		-	-	-	-	48,672	40,000	20,000	10,000	118,672	23,734	142,406	14,241	156,647	31,329	187,976
1A10, 1A23, 1C10, 10 2C14, 2C15, 2E9, 2E1	e Student toilet rooms: (3615 SF) 1A8, 1,704,000 C11, 1C15, 1C16, 1D17, 1D19, 1G8, 1G9, L0, 3B76, 3B77, 3C21, 3C22 including exhaust, finishes, partitions and ACM)		-	-	-	-	520,560	340,000	180,000	35,000	1,075,560	215,112	1,290,672	129,067	1,419,739	283,948	1,703,687 9,504
070 2 GC 005 Program Initiatives - Security Provide ceilings in st Phase VI isolate access to roo	air towers and security screens to 10,000 f areas (545 sf)		-	-	-	-	6,000	-	-	-	6,000	1,200	7,200	720	7,920	1,584	9,504
070 2 GC 006 Program Initiatives - Security Provide new secured Phase VI	d entry 63,000		-	-	-	-	40,000	-	-	-	40,000	8,000	48,000	4,800	52,800	10,560	63,360
070 2 GC 007 Building Envelope - Windows/ Remove and replace Doors dual glazed aluminus	e all exterior windows (15,700 SF) with 2,232,000 m window system.		-	-	-	-	1,409,100	-	-	-	1,409,100	281,820	1,690,920	169,092	1,860,012	372,002	2,232,014

Page 1 RCSD 2015 Comprehensive Facilities Assessment

2 GC 021 Renovation

2 GC 023 Renovation

2 GC 024 Renovation

2 GC 025 Renovation

070 2 GC 022 Renovation

Provide ceiling in stair towers

Pairs.)

Removal and replacement of interior corridor doors with

HM frames and HM doors with sentronic hold opens. (15

Remove and replace a set of 4 (4'x7') Gymnasium interior

Remove and replace corridor ceilings (16,765 SF) including

Provide lever handset for classroom doors. (47 First Floor +

updating of lighting and HVAC systems.

50 Second Floor + 50 Third Floor= 147)

entry doors - HM frames with wood doors at NE corner

RCSD Facility Name: #070 - 655 Colfax Street (Edison) SED Building Name: Gross Bldg 506.618 Edison Tech/OCC H. S. Area (sf): SED Building Number: 111 29.32 Site (acres): 2015 \$ Trade breakdown 20% SITE Design / Bid Bid Day Hard Construction Total Hard Soft Cost Total Project RCSD Trade Item # RCSD Item Category **Action Item Name & Description** Estimated Year Priority Priority 1 Priority 2 Priority 3 EC Sub-total Project Cost Contingency Cost 070 2 GC 800 Building Envelope - Windows/ Removal and replacement of Overhead doors. (2 Drs. 13,000 8,000 8,000 1,600 9,600 2,112 12,672 @144 SF ea.) Doors 2 GC 009 Building Envelope - Windows/ 167,000 105,500 105,500 21,100 126,600 12,660 139,260 27,852 167,112 070 Exterior door replacement: Doors Remove existing exterior doors, frames and transoms at exterior exits; replace with aluminum frame and FRP door. (9 Prs, 10 Single) 2 GC 010 Building Envelope - Roofing Roof Replacement: (Gymnasium/Auditorium Roof 40,145 900,000 568,200 568,200 113,640 681,840 68,184 750,024 150,005 900,029 SF) Complete tear off and replacement with SBS Modified roofing. (Assume Non-ACM) 2 GC 011 Renovation Exposed rusted rebar around perimeter of basement walls 79,000 50,000 50,000 10,000 60,000 6,000 66,000 13,200 79,200 to be repaired. 2 GC 012 Renovation Expansion joint cover (South wing upper floors) -24,000 15,000 15,000 3,000 18,000 1,800 19,800 3,960 23,760 Investigate movement and repair: 7.920 2 GC 013 Renovation Cracks in basement walls to be repaired 8.000 5.000 5,000 1,000 6.000 600 6.600 1,320 070 2 GC 014 Renovation Re-inspect tendons at upper floor levels and repair as 554,000 350,000 350,000 70,000 420,000 42,000 462,000 92,400 554,400 necessary. 2 GC 015 Renovation 20,000 4,000 24,000 2,400 26,400 5,280 31,680 Basement wall water in North wing (pool/ gymnasium 32,000 20,000 wing) infiltration to be investigated and source of water infiltration to be repaired to prevent further corrosion/damage. 070 2 GC 016 Renovation Wet floor cracks in basement under North wing (pool/ 40,000 25,000 25,000 5,000 30,000 3,000 33,000 6,600 39,600 gymnasium wing) to be investigated and source of water to be fixed to prevent future damage. 2 GC 017 Renovation Standing water in basement under North wing (pool/ 24,000 15,000 15,000 3,000 18,000 1,800 19,800 3,960 23,760 gymnasium wing) to be removed and dirt basement floor dried out. Source of water infiltration to located and fixed to prevent future occurrences 070 2 GC 018 Renovation Exterior Pedestrian Bridges – Popped tendon repair or 127,000 80,000 80,000 16,000 96.000 9,600 105,600 21,120 126,720 permanent shoring to be installed, spalled concrete 2 GC 019 Renovation Replace damaged Green House Glass panels. 16,000 10,000 10,000 2,000 12,000 1,200 13,200 2,640 15,840 070 2 GC 020 Renovation 300 000 6 000 306 000 367.200 36.720 403.920 80.784 484.704 Remove and replace both directions Gymnasium Movable 485 000 61.200 partition with hard folding partitions.

3/18/2016

48,000

133,000

13,000

964,000

36.000

RCSD 2015 Comprehensive Facilities Assessment Print date 4/5/2016 Page 2

30,000

84,000

8,000

368,830

23,000

168,000

72,000

30,000

84,000

8,000

608,830

23.000

6,000

16,800

1,600

121,766

4.600

36,000

100,800

9.600

730,596

27.600

3,600

10,080

960

73,060

2.760

39,600

110,880

10.560

803,656

30.360

7,920

22,176

2,112

160,731

6.072

47,520

133,056

12,672

964,387

36.432

RCSD Facility Name:	#070 - 655 Colfax Street (Edison)	Date:	3/18/2016	
SED Building Name:	Edison Tech/OCC H. S.	Gross Bldg	506,618	

SED Building Number: 111 Area (sf): 29.32

SED Building Number. 111		Site (acres).	25.32			_							200/		100/		200/	
RCSD Trade Item # RCSD Item Category Bldg #	Action Item Name & Description	2015 \$ Estimated Project Cost	Year Priority Completed	Priority 1	Priority 2	Priority 3	rade breakdov SITE	vn GC	PC	НС	EC	Sub-total	20% Design / Bid Contingency	Bid Day Hard		Total Hard	20% Soft Cost	Total Project
070 2 GC 026 Renovation	Masonry rehabilitation: Allowance for ongoing masonry cleaning and rehabilitation (excluding parapets) of the exterior of the building.	127,000	Completed	-	-	-	-	80,000	-	-	-	80,000	16,000	96,000	9,600	Cost 105,600	21,120	Cost 126,720
070 2 GC 027 Renovation	Remove VAT flooring and replace with new underlayment and VCT (36,954 sf)	878,000		-	-	-	-	554,310	-	-	-	554,310	110,862	665,172	66,517	731,689	146,338	878,027
070 2 GC 028 Renovation	Areas in basement of significant concrete spalling to waffle slab to be repaired.	119,000		-	-	-	-	75,000	-	-	-	75,000	15,000	90,000	9,000	99,000	19,800	118,800
070 2 GC 029 Renovation	Carpet removal and replacement First Floor (1445 SF) (Assume ACM)	51,000		-	-	-	-	32,000	-	-	-	32,000	6,400	38,400	3,840	42,240	8,448	50,688
070 2 GC 030 Building Envelope - Masonry	Investigate and repair retaining walls.	79,000		-	-	-	-	50,000	-	-	-	50,000	10,000	60,000	6,000	66,000	13,200	79,200
070 2 GC 032 Renovation	Repair loading dock stair and replace handrail and handrail at ramp and stair.	10,000		-	-	-	-	6,000		-	-	6,000	1,200	7,200	720	7,920	1,584	9,504
070 2 GC 033 Building Envelope - Masonry	Repair of cracking joints and expansion joints.	32,000		-	-		-	20,000	-	-	-	20,000	4,000	24,000	2,400	26,400	5,280	31,680
070 3 PLMB 001 MEP - HVAC/ Plumbing	Toilet room rehabilitation - Rehabilitate single user toilet rooms 1C21A, 2C43, 2C44, 2C12, 2C13 including new water closet and lav, piping, exhaust, finishes, partitions and accessories	40,000		·	Ċ	-			25,000		-	25,000	5,000	30,000	3,000	33,000	6,600	39,600
070 3 PLMB 002 MEP - HVAC/ Plumbing	Replace water closet flush valves - Replace manual flush valves with sensor type at rooms 2G9(3), 2G11(2)	6,000					-	-	3,750	-	-	3,750	750	4,500	450	4,950	990	5,940
070 3 PLMB 003 MEP - HVAC/ Plumbing	Replace urinal flush valves - Replace manual flush valves with sensor type at rooms 2G11(2)	2,000			-	-	-	-	1,500	-	-	1,500	300	1,800	180	1,980	396	2,376
070 3 PLMB 004 MEP - HVAC/ Plumbing	Replace classroom sinks and bubblers - Remove and replace classroom sink with bubbler including cabinets in rooms 1C21(no 6" separation)	8,000				-	-	-	5,000	-	-	5,000	1,000	6,000	600	6,600	1,320	7,920
070 3 PLMB 005 MEP - HVAC/ Plumbing	Replace sinks - Replace sinks including cabinet in rooms 1C21, 2G12, 2E21	19,000			-	-	-	-	12,000	-	-	12,000	2,400	14,400	1,440	15,840	3,168	19,008
070 3 PLMB 006 MEP - HVAC/ Plumbing	Replace electric water coolers - Replace electric water cooler in rooms 2E23, outside 2A20	6,000		-	-	-	-	-	4,000	-	-	4,000	800	4,800	480	5,280	1,056	6,336
070 3 PLMB 007 MEP - HVAC/ Plumbing	Replace semicircular washfounts - Replace semicircular wash fount in Rooms 1A18A, 1D4, 1D4A, 1D13, 1D22, 1A6,1A7,1A16	95,000		-	-	-	-	-	60,000	-	-	60,000	12,000	72,000	7,200	79,200	15,840	95,040
070 3 PLMB 008 MEP - HVAC/ Plumbing	Replace washfount, drinking fountain and emergency eyewash - Replace washfount, drinking fountain and emergency eyewash in rooms 1A1, 1A3, 1D15,1D8, 1C1, 1C2, 1C3,1C4, 1D16,1D23, 1C12	174,000		-	-	-	-	-	110,000	-	-	110,000	22,000	132,000	13,200	145,200	29,040	174,240
070 3 PLMB 009 MEP - HVAC/ Plumbing	Replace drinking fountains - Replace drinking fountain with drinking fountain in Rooms 1D4, 1D4A, 1D13, 1D22,1A7, 1B13	14,000		-	-	-	-	-	9,000	-	-	9,000	1,800	10,800	1,080	11,880	2,376	14,256
070 3 PLMB 010 MEP - HVAC/ Plumbing	Replace drinking fountains - Replace drinking fountain with electric water cooler in Rooms outside 1A21, outside 1D17, outside 1D19, outside 1C11, outside 1C15, outside 1C17, outside 1G9, 2E38	25,000		-	-	-	-	-	16,000	-	-	16,000	3,200	19,200	1,920	21,120	4,224	25,344

Page 4

RCSD Facility Name: #070 - 655 Colfax Street (Edison) 506.618 SED Building Name: Edison Tech/OCC H. S. Gross Bldg Area (sf): 29.32 SED Building Number: 111 Site (acres): 2015 \$ 20% Trade breakdown SITE Design / Bid Bid Day Hard Construction RCSD Trade Item # RCSD Item Category **Action Item Name & Description** Estimated Year Priority Priority 1 Priority 2 Priority 3 EC Sub-total Total Hard Soft Cost Total Project Project Cost Cont Cost 3 PLMB 011 MEP - HVAC/ Plumbing Replace circular washfount - Replace circular washfount in 7,500 7,500 1,500 9,000 900 9,900 1.980 11,880 12,000 rooms 1B13 070 3 PLMB 012 MEP - HVAC/ Plumbing 8,000 1,000 6,000 600 6,600 1,320 7,920 Replace cracked storm leader in room B14, 1B12 5,000 5,000 3 PLMB 013 MEP - HVAC/ Plumbing 56.000 164.736 070 Replace column showers - Replace column showers in 165,000 48.000 104.000 124.800 12.480 137.280 27.456 20.800 rooms 1G30A and renovate finishes (6) 070 3 PLMB 014 MEP - HVAC/ Plumbing Replace Faucets - Replace faucets on existing sinks in 4.000 2.500 2,500 500 3,000 300 3,300 660 3.960 rooms 2A5(2),3A1,3A2,3A5 3 PLMB 015 MEP - HVAC/ Plumbing Replace hairwash sink - Replace hairwash sinks in rooms 16,000 10,000 10,000 2,000 12,000 1,200 13,200 2,640 15,840 3A17, 3A19 070 3 PLMB 016 MEP - HVAC/ Plumbing 8 000 5 000 6.000 6 600 1.320 7 920 Replace sump pumps - Replace simplex sump pumps in 5 000 1.000 600 unfinished area B11, 3 PLMB 017 MEP - HVAC/ Plumbing 317,000 200,000 200,000 40,000 240,000 24,000 264,000 52,800 316,800 Replace pool filter system - Replace pool filter system and all associated pumps etc. Provide ventilation and replace corroded eew and equipment in Pool Equipment Room B14 070 3 PLMB 018 MEP - HVAC/ Plumbing Provide bottle fillers - Provide 6 bottle fillers in location 14.000 9.000 9,000 1,800 10.800 1.080 11.880 2.376 14.256 per the district. (requires replacement of electric water 3 PLMB 019 MEP - HVAC/ Plumbing Note - See Arch file for gang toilet room renovations. Arch 070 completed first. 4 HVAC 001 MEP - HVAC/ Plumbing Replace Pool Dehumidifcation unit and provide new 404,000 240,000 15,000 255,000 51,000 306,000 30,600 336,600 67,320 403,920 ductwork systems to improve airflow to the Pool. 50 300 330 396 4 HVAC 002 MEP - HVAC/ Plumbing Provide exhaust grille in Toilet 1G35A. 250 250 30 66 070 4 HVAC 003 MEP - HVAC/ Plumbing Provide mechanical ventilation to the Pool Office 26,000 15,000 1,500 3,300 1,980 4,356 26,136 16.500 19.800 21.780 Clean the building ductwork systems. 070 4 HVAC 004 MEP - HVAC/ Plumbing 95.000 60.000 95.040 60.000 12.000 72.000 7.200 79.200 15.840 070 4 HVAC 005 MEP - HVAC/ Plumbing Replace the original cabinet heaters and unit heaters 418.000 214.500 49.500 264.000 52.800 316.800 31.680 348.480 69.696 418.176 (approximately 33 units). 070 4 HVAC 006 MEP - HVAC/ Plumbing Replace the original convectors (approximately 11 units). 87,000 55,000 55,000 11,000 66,000 6,600 72,600 14,520 87,120 4 HVAC 007 MEP - HVAC/ Plumbing Replace the dust collection unit for Technology 1D23 and 261,000 5,000 150,000 10,000 165,000 33,000 198,000 19,800 217,800 43,560 261,360 extend the ductwork systems to all woodworking equipment. 070 4 HVAC 008 MEP - HVAC/ Plumbing Insulate the heating piping systems in Technology 1D23. 2,000 1,500 1,500 300 1,800 180 1,980 396 2,376 070 4 HVAC 009 MEP - HVAC/ Plumbing 26,000 15,000 1,500 16,500 3,300 19,800 1,980 21,780 4,356 26,136 Replace the exhaust and make up air systems in Trash Room 1E1. 4 HVAC 010 MEP - HVAC/ Plumbing 070 Provide a general exhaust system to Metal Lab 1D16. 34.000 20.000 1.500 21,500 4,300 25.800 2.580 28.380 5,676 34.056 070 4 HVAC 011 MEP - HVAC/ Plumbing Replace exhaust fan GEF-009. 14,000 7,500 1,500 9,000 1,800 10.800 1.080 11,880 2,376 14,256 070 4 HVAC 012 MEP - HVAC/ Plumbing Replace glycol pump CEP-031. 21,000 10,000 3,000 13,000 2,600 15,600 1,560 17,160 3,432 20,592 070 4 HVAC 013 MEP - HVAC/ Plumbing Replace heating pumps CEP-040, 041, 042. 50,000 22,500 9,000 31,500 6,300 37,800 3,780 41,580 8,316 49,896 070 4 HVAC 014 MEP - HVAC/ Plumbing Replace the control valves and piping specialties for the 16,000 10,000 10,000 2,000 12,000 1,200 13,200 2,640 15,840 Basement ventilation air handling units. RCSD 2015 Comprehensive Facilities Assessment Print date 4/5/2016

3/18/2016

RCSD Facility Name: #070 - 655 Colfax Street (Edison) Date: 3/18/2016

SED Building Name: Edison Tech/OCC H. S.

SED Building Number: 111 Gross Bldg Area (sf): Site (acres): 29.32

SED Building Number: 111		Site (acres):	29.32															
RCSD Trade Item # RCSD Item Category	Action Item Name & Description	2015 \$ Estimated	Year Priority	Priority 1	Priority 2	Priority 3	rade breakdov SITE	vn GC	PC	НС	EC	Sub-total	20% Design / Bid	Bid Day Hard	10% Construction	Total Hard	20% Soft Cost	Total Project
Bldg #	Action item Name & Description	Project Cost	•	Priority 1	Priority 2	Priority 5	3115	GC	PC	пс	EC	Sub-total	Contingency	Cost	Contingency	Cost	Soft Cost	Cost
070 4 HVAC 015 MEP - HVAC/ Plumbing	Replace heating pumps P-042 & 043.	55,000		-	-	-	-	-	-	25,000	10,000	35,000	7,000	42,000	4,200	46,200	9,240	55,440
070 4 HVAC 016 MEP - HVAC/ Plumbing	Replace the elevator machine room exhaust fans and tie into the building DDC systems.	43,000		-	-	-	-	-	-	22,500	4,500	27,000	5,400	32,400	3,240	35,640	7,128	42,768
070 4 HVAC 017 MEP - HVAC/ Plumbing	Remove abandoned air handling unit from the Boiler Room.	12,000		-	-	-	-	-	-	7,500	-	7,500	1,500	9,000	900	9,900	1,980	11,880
070 4 HVAC 018 MEP - HVAC/ Plumbing	Replace chilled water pumps CEP-018 and 019.	63,000		-	-	-	-	-	-	30,000	10,000	40,000	8,000	48,000	4,800	52,800	10,560	63,360
070 4 HVAC 019 MEP - HVAC/ Plumbing	Replace condenser water pumps CEP-016 and 017.	71,000		-	-	-	-		-	35,000	10,000	45,000	9,000	54,000	5,400	59,400	11,880	71,280
070 4 HVAC 020 MEP - HVAC/ Plumbing	Replace two kitchen exhaust hoods and provide ansul systems in Food Tech Lab 2E22.	146,000		-	-	-	-		10,000	70,000	12,000	92,000	18,400	110,400	11,040	121,440	24,288	145,728
070 4 HVAC 021 MEP - HVAC/ Plumbing	Vent the dryer in Food Tech Lab 2E14 to the exterior.	13,000		-	-	-	-	-	-	7,000	1,500	8,500	1,700	10,200	1,020	11,220	2,244	13,464
070 4 HVAC 022 MEP - HVAC/ Plumbing	Replace the Electrical Closet exhaust fans and tie into the building DDC systems.	86,000		-	-	-	-	-		45,000	9,000	54,000	10,800	64,800	6,480	71,280	14,256	85,536
070 4 HVAC 023 MEP - HVAC/ Plumbing	Replace the kitchen exhaust hood and provide ansul system in Kitchen 2E25.	73,000		-	-	1	-	-	5,000	35,000	6,000	46,000	9,200	55,200	5,520	60,720	12,144	72,864
070 4 HVAC 024 MEP - HVAC/ Plumbing	Remove the Liebert systems and raised floor systems in Computer Labs 3A7, 3A8, 3A10A, 3A10 and provide ductless split systems.	111,000		-	·			-	4,000	60,000	6,000	70,000	14,000	84,000	8,400	92,400	18,480	110,880
070 4 HVAC 025 MEP - HVAC/ Plumbing	Replace the heating isolation valves in the building.	79,000		-			-	-	-	50,000	-	50,000	10,000	60,000	6,000	66,000	13,200	79,200
070 4 HVAC 026 MEP - HVAC/ Plumbing	Provide a range exhaust hood and general exhaust system to Classroom 1C21.	44,000				-	-	-	-	25,000	3,000	28,000	5,600	33,600	3,360	36,960	7,392	44,352
070 4 HVAC 027 MEP - HVAC/ Plumbing	Replace dust collection unit for Carpentry Shop 1C03.	222,000		-	-	-	-	-	5,000	125,000	10,000	140,000	28,000	168,000	16,800	184,800	36,960	221,760
070 4 HVAC 028 MEP - HVAC/ Plumbing	Replace kiln exhaust system in Art 1C01.	25,000		-	•	-	-	-	-	12,500	3,000	15,500	3,100	18,600	1,860	20,460	4,092	24,552
070 4 HVAC 029 MEP - HVAC/ Plumbing	Replace exhaust systems in Welding 1D22.	128,000		-	-	-	-	-	-	75,000	6,000	81,000	16,200	97,200	9,720	106,920	21,384	128,304
070 4 HVAC 030 MEP - HVAC/ Plumbing	Provide a general exhaust system to Classroom 1D8.	34,000			-	-	-	-	-	20,000	1,500	21,500	4,300	25,800	2,580	28,380	5,676	34,056
070 4 HVAC 031 MEP - HVAC/ Plumbing	Provide a general exhaust system to Manufacturing 1D14.	34,000		-	-	-	-	-	-	20,000	1,500	21,500	4,300	25,800	2,580	28,380	5,676	34,056
070 4 HVAC 032 MEP - HVAC/ Plumbing	Provide missing diffusers in Corridor 1B4.	1,000		-	-	-	-	-	-	750	-	750	150	900	90	990	198	1,188
070 4 HVAC 033 MEP - HVAC/ Plumbing	Replace vehicle exhaust systems in Auto Shop Suites.	86,000		-	-	-	-	-	-	45,000	9,000	54,000	10,800	64,800	6,480	71,280	14,256	85,536
070 4 HVAC 034 MEP - HVAC/ Plumbing	Provide a general exhaust system for the Auto Shop Suites.	52,000		-	-	-	-	-	-	30,000	3,000	33,000	6,600	39,600	3,960	43,560	8,712	52,272
070 4 HVAC 035 MEP - HVAC/ Plumbing	Remove the abandoned air handling unit from the Stem Area.	10,000		-	-	-	-	-	-	5,000	1,500	6,500	1,300	7,800	780	8,580	1,716	10,296
070 4 HVAC 036 MEP - HVAC/ Plumbing	Replace the HVAC systems for Stem Area 1A18.	44,000		-	-	-	-	-	-	25,000	3,000	28,000	5,600	33,600	3,360	36,960	7,392	44,352
070 4 HVAC 037 MEP - HVAC/ Plumbing	Provide a general exhaust system to Classroom 1D6.	36,000		-	-	-	-	-	-	20,000	3,000	23,000	4,600	27,600	2,760	30,360	6,072	36,432
070 4 HVAC 038 MEP - HVAC/ Plumbing	Insulate building ductwork systems.	119,000		-	-	-	-	-	-	75,000	-	75,000	15,000	90,000	9,000	99,000	19,800	118,800
070 4 HVAC 039 MEP - HVAC/ Plumbing	Replace glycol pump CEP-071.	21,000		-	-	-	-	-	-	10,000	3,000	13,000	2,600	15,600	1,560	17,160	3,432	20,592
070 4 HVAC 040 MEP - HVAC/ Plumbing	Replace exhaust fan GEF-005.	18,000		-	-	-	-	-	-	10,000	1,500	11,500	2,300	13,800	1,380	15,180	3,036	18,216

Page 5 RCSD 2015 Comprehensive Facilities Assessment

RCSD Facility Name: #070 - 655 Colfax Street (Edison)

SED Building Name: Edison Tech/OCC H. S.

SED Building Number: 111

Date: 3/18/2016

Gross Bldg Area (sf): Area (sf): Site (acres): 29.32

SED I	Building Number:	111		Site (acres):	29.32															
				2015 \$					ade breakdown						20%		10%		20%	
RCSD Bldg		RCSD Item Category	Action Item Name & Description	Estimated Project Cost	Year Priority Completed	Priority 1	Priority 2	Priority 3	SITE	GC	PC	НС	EC	Sub-total	Design / Bid E Contingency	Sid Day Hard Cost	Construction Contingency	Total Hard Cost	Soft Cost	Total Project Cost
070		MEP - HVAC/ Plumbing	Replace Air Handling Unit SAF-036 (TV Studio) and associated pump.	158,000		-	-	-	-	-	-	85,000	15,000	100,000	20,000	120,000	12,000	132,000	26,400	158,400
070	4 HVAC 042	MEP - HVAC/ Plumbing	Replace Air Handling Unit SAF-035 (Auditorium) and associated pump.	182,000		-	-	-	-	-	-	100,000	15,000	115,000	23,000	138,000	13,800	151,800	30,360	182,160
070	4 HVAC 043	MEP - HVAC/ Plumbing	Refurbish Air Handling Unit SAF-033 (Radio/ TV), replace associated return fan and pumps.	261,000		-	-	-	-	-	-	150,000	15,000	165,000	33,000	198,000	19,800	217,800	43,560	261,360
070	4 HVAC 044	MEP - HVAC/ Plumbing	Replace Air Handling Unit SAF-032 (Locker Rooms) and associated pumps.	182,000		-	-	-	-	-	-	100,000	15,000	115,000	23,000	138,000	13,800	151,800	30,360	182,160
070	4 HVAC 045	MEP - HVAC/ Plumbing	Replace Air Handling Unit SAF-028 (Cafeteria) and associated pumps.	198,000		-	-	-	-	-	-	110,000	15,000	125,000	25,000	150,000	15,000	165,000	33,000	198,000
070	4 HVAC 046	MEP - HVAC/ Plumbing	Replace Air Handling Unit SAF-027 (Kitchen) and associated pumps.	206,000		-	-	-		-	-	115,000	15,000	130,000	26,000	156,000	15,600	171,600	34,320	205,920
070	4 HVAC 047	MEP - HVAC/ Plumbing	Replace Air Handling Unit SAF-043 (Copy Area) and associated pumps.	198,000		-	-	-		-	-	110,000	15,000	125,000	25,000	150,000	15,000	165,000	33,000	198,000
070	4 HVAC 048	MEP - HVAC/ Plumbing	Replace exhaust fan GEF-043.	24,000		-	-	1	-	-	-	12,000	3,000	15,000	3,000	18,000	1,800	19,800	3,960	23,760
070	4 HVAC 049	MEP - HVAC/ Plumbing	Replace Air Handling Unit SAF-029 (Utility Area) and associated pumps.	95,000		-		-	-	-	-	44,800	15,000	59,800	11,960	71,760	7,176	78,936	15,787	94,723
070	4 HVAC 050	MEP - HVAC/ Plumbing	Refurbish Air Handling Unit SAF-025 (Faculty Dining), replace associated return fan and pumps.	238,000		-		7		-	-	150,000	-	150,000	30,000	180,000	18,000	198,000	39,600	237,600
070	4 HVAC 051	MEP - HVAC/ Plumbing	Replace exhaust fans GEF-037, 038, 034, 040, 039, 038.	143,000			-	-	-	-	-	72,000	18,000	90,000	18,000	108,000	10,800	118,800	23,760	142,560
070	4 HVAC 052	MEP - HVAC/ Plumbing	Replace the chilled water pump for SAF-021.	21,000		-	-	-	-	-	-	10,000	3,000	13,000	2,600	15,600	1,560	17,160	3,432	20,592
070	4 HVAC 053	MEP - HVAC/ Plumbing	Replace Air Handling Unit SAF-018 (Construction Area) and associated pumps.	206,000				-	-	-	-	115,000	15,000	130,000	26,000	156,000	15,600	171,600	34,320	205,920
070	4 HVAC 054	MEP - HVAC/ Plumbing	Refurbish Air Handling Unit SAF-024 (Electronics), replace associated return fan and pumps.	261,000			-	-	-	-	-	150,000	15,000	165,000	33,000	198,000	19,800	217,800	43,560	261,360
070	4 HVAC 055	MEP - HVAC/ Plumbing	Refurbish Air Handling Unit SAF-019 (Metals), replace associated return fan and pumps.	261,000			-	-	-	-	-	150,000	15,000	165,000	33,000	198,000	19,800	217,800	43,560	261,360
070	4 HVAC 056	MEP - HVAC/ Plumbing	Refurbish Air Handling Unit SAF-017 (Child Care), replace associated return fan and pumps.	261,000		-	-	-	-	-	-	150,000	15,000	165,000	33,000	198,000	19,800	217,800	43,560	261,360
070	4 HVAC 057	MEP - HVAC/ Plumbing	Refurbish Air Handling Unit SAF-020 (Administration), replace associated return fan and pumps.	261,000		-	-	-	-	-	-	150,000	15,000	165,000	33,000	198,000	19,800	217,800	43,560	261,360
070	4 HVAC 058	MEP - HVAC/ Plumbing	Refurbish Air Handling Unit SAF-015 (Cosmetology), replace associated return fan and pumps.	261,000		-	-	-	-	-	-	150,000	15,000	165,000	33,000	198,000	19,800	217,800	43,560	261,360
070	4 HVAC 059	MEP - HVAC/ Plumbing	Refurbish Air Handling Unit SAF-013 (Textiles), replace associated return fan and pumps.	261,000		-	-	-	-	-	-	150,000	15,000	165,000	33,000	198,000	19,800	217,800	43,560	261,360
070	4 HVAC 060	MEP - HVAC/ Plumbing	Refurbish Air Handling Unit SAF-009 (Power Labs), replace associated return fan and pumps.	261,000		-	-	-	-	-	-	150,000	15,000	165,000	33,000	198,000	19,800	217,800	43,560	261,360
070	4 HVAC 061	MEP - HVAC/ Plumbing	Refurbish Air Handling Unit SAF-010 (Power Labs), replace associated return fan and pumps.	261,000		-	-	-	-	-	-	150,000	15,000	165,000	33,000	198,000	19,800	217,800	43,560	261,360
070	4 HVAC 062	MEP - HVAC/ Plumbing	Refurbish Air Handling Unit SAF-012 (Metals), replace associated return fan and pumps.	261,000		-	-	-	-	-	-	150,000	15,000	165,000	33,000	198,000	19,800	217,800	43,560	261,360

Page 6 RCSD 2015 Comprehensive Facilities Assessment

RCSD Facility Name: #070 - 655 Colfax Street (Edison) Date: 3/18/2016

SED Building Name: Edison Tech/OCC H. S.

SED Building Number: 111 Gross Bldg Area (sf): Site (acres): 29.32

SED Building Number: 111		Site (acres):	29.32															
RCSD Trade Item # RCSD Item Category Actio	ion Item Name & Description	2015 \$ Estimated	Voor Brievity	Deiovity 1	Deionity 2		rade breakdowi SITE	GC GC	PC	НС	EC	Sub-total	20% Design / Bid	Bid Day Hard	10%	Total Hard	20% Soft Cost	Total Project
Bldg #	ion item Name & Description	Project Cost	Year Priority Completed	Priority 1	Priority 2	Priority 3	SITE	GC	PC	пс	EC	Sub-total	Contingency	Cost	Contingency	Cost	SOIL COST	Cost
070 4 HVAC 063 MEP - HVAC/ Plumbing Rep	place Air Handling Unit SAF-008 (Auto Repair) and ociated pumps.	235,000	·	-	-	-	-	-	-	133,600	15,000	148,600	29,720	178,320	17,832	196,152	39,230	235,382
	place Air Handling Unit SAF-011 (Auto Body) and ociated pumps.	154,000		-	-	-	-	-	-	82,000	15,000	97,000	19,400	116,400	11,640	128,040	25,608	153,648
	olace exhaust fans GEF-027, 026, 024, 025, 029, 033, 030, 1, 028.	214,000		-	-	-	-	-	-	108,000	27,000	135,000	27,000	162,000	16,200	178,200	35,640	213,840
070 5 ELEC 001 MEP - Electrical Site	e electric - Replace/add various site pole lighting	396,000		-	-	-	250,000		-	-	-	250,000	50,000	300,000	30,000	330,000	66,000	396,000
seco thro cent	erior electrical distribution - Replace remaining obsolete condary panelboards (175) in classrooms and closets oughout building, replace obsolete motor control aters (6) and MDP switchgear. Revise feeder for fire mp to be ahead of service in parallel with service	3,643,000		-	-				-	-	2,300,000	2,300,000	460,000	2,760,000	276,000	3,036,000	607,200	3,643,200
	hting - replace all building mounted lighting at canopies, ding dock and exit discharges (25) with LED type	111,000		-	-		-	-	-	-	70,000	70,000	14,000	84,000	8,400	92,400	18,480	110,880
070 5 ELEC 004 MEP - Electrical Ligh	hting - Replace pool lighting	158,000		-	-		-	-	-	-	100,000	100,000	20,000	120,000	12,000	132,000	26,400	158,400
070 5 ELEC 005 MEP - Electrical Ligh	hting - Replace corridor lighting (part of GC item)	-		-	À.	-	-	-	-	-	-	-	-	-	-	-	-	-
root	hting - Replace HID classroom lighting in the following ms: 1A1, 1A2, 1A3, 1C1, 1C2 and 1C3 with LED; spaces ve high ceilings.	95,000						-	-	-	60,000	60,000	12,000	72,000	7,200	79,200	15,840	95,040
toile	hting - Replace lighting in the team rooms and adjoining let rooms off locker rooms; locker rooms renovated in 14 (part of GC cost)	-				-	-	-	-	-	-	-	-	-	-	-	-	-
	hting - Replace lighting in shop/machine rooms with keted LED lighting (8 rooms)	55,000				-	-	-	-	-	35,000	35,000	7,000	42,000	4,200	46,200	9,240	55,440
	ling fans - Add ceiling fans in the following rooms: 1A1, 2, 1A3, 1C1, 1C2 and 1C3	19,000		·	-	-	-	-	-	12,000	-	12,000	2,400	14,400	1,440	15,840	3,168	19,008
	mmunications - Replace paging and intercom system to commodate different schools in building	570,000		-	-	-	-	-	-	-	360,000	360,000	72,000	432,000	43,200	475,200	95,040	570,240
	mmunications - Replace secondary and master clock tem with wireless	483,000		-	-	-	-	-	-	-	305,000	305,000	61,000	366,000	36,600	402,600	80,520	483,120
pan stro	e alarm - Replace all existing remaining devices and NAC nels except in 2nd and 3rd floor B areas, add/replace obes to classrooms and various toilet rooms. FACP olaced in 2014 and 2nd/3rd floor area B renovated in 14.	2,614,000		-	-	-	-	-	-	-	1,650,000	1,650,000	330,000	1,980,000	198,000	2,178,000	435,600	2,613,600
	ergency/exits - Replace all exits in building; except ent renovated spaces in A and C wing 2nd/3rd floor.	317,000		-	-	-	-	-	-	-	200,000	200,000	40,000	240,000	24,000	264,000	52,800	316,800
	ergeny/exits - Add select exit discharge lighting at each to emergency at exterior.	79,000		-	-	-	-	-	-	-	50,000	50,000	10,000	60,000	6,000	66,000	13,200	79,200
	d CO detection for gas fired units and rooms with gas rets; connect to FACP	32,000		-	-	-	-	-	-	-	20,000	20,000	4,000	24,000	2,400	26,400	5,280	31,680
	ovide data cable/wire management at all CER DIDF (8) sets, including DMDF (1)	71,000		-	-	-	-	-	-	-	45,000	45,000	9,000	54,000	5,400	59,400	11,880	71,280

Page 7 RCSD 2015 Comprehensive Facilities Assessment

RCSD Facility Name: #070 - 655 Colfax Street (Edison)

Date: 3/18/2016

SED Building Name: Edison Tech/OCC H. S.

SED Building Number: 111 Site (acres): 29.32

		(																
		2015 \$				Tr	rade breakdo	wn					20%		10%		20%	i e
RCSD Trade Item # RCSD Item Category	Action Item Name & Description	Estimated	Year Priority	Priority 1	Priority 2	Priority 3	SITE	GC	PC	HC	EC	Sub-total	Design / Bid	Bid Day Hard	Construction	Total Hard	Soft Cost	Total Project
Bldg #		Project Cost	Completed										Contingency	Cost	Contingency	Cost		Cost
070 5 ELEC 017 MEP - Electrical	Replace all electrical devices and lighting in pool cholorine storage room in basement	12,000		-	-	-	-	-	-	-	7,500	7,500	1,500	9,000	900	9,900	1,980	11,880
070 5 ELEC 018 MEP - Electrical	Emergeny power - Repair leak in generator room, replace existing pullbox where water is coming from.	24,000		-	-	-	-	-	-	-	15,000	15,000	3,000	18,000	1,800	19,800	3,960	23,760
070 5 ELEC 019 MEP - Electrical	Lighting - Replace existing temporary lighting in section of basement nearest pool filter area with new LED; add additional fixtures	28,000		-	-	-	-	-	-	-	17,500	17,500	3,500	21,000	2,100	23,100	4,620	27,720
	SUB-TOTAL - FILTERED ITEMS ONLY Design / Bid Contingency						<b>1,938,000</b> 387,600	<b>5,386,462</b> 1,077,292	<b>927,250</b> 185,450	<b>4,998,641</b> 999,728	<b>5,993,511</b> 1,198,702	<b>19,243,864</b> 3,848,773	3,848,773	23,092,637	2,309,264	25,401,900	5,080,380	30,482,281
	Bid Day Hard Cost						2,325,600	6,463,754	1,112,700	5,998,369	7,192,213	23,092,637						
	Construction Contingency						232 560	6/16 375	111 270	500 837	710 221	2 300 264						



RCSD Facility Name:	#069 - 480 Broadway (Scho	ol W/O Walls)	Date:	3/18/2016															
SED Building Name:	School W/O Walls		Gross Bldg	52,680															
SED Building Number:	121		Area (sf): Site (acres):	3.52															
RCSD Trade Item#	RCSD Item Category	Action Item Name & Description	2015 \$ Estimated Project Cost	Year Completed Priority	Priority 1	Priority 2	Priority 3	rade breakdow SITE	rn GC	PC	нс	EC	Sub-total	20% Design / Bid	Bid Day Hard	10% Construction	Total Hard	20% Soft Cost	Total Project
Bldg # 069 1 SITE 001	Misc. Bldg. Sys Site Imp./ Acquisition	Rehabilitate North Parking Lot including Guide Railing Replacement	317,000			-	-	200,000	-	-	-	-	200,000	40,000	240,000	Contingency 24,000	264,000	53,000	317,000
069 1 SITE 002	Misc. Bldg. Sys Site Imp./ Acquisition	Rehabilitate West and South Asphalt Parking Lots including Service Area	246,000		-	-	-	155,000	-	-	-	-	155,000	31,000	186,000	19,000	205,000	41,000	246,000
069 1 SITE 003	Misc. Bldg. Sys Site Imp./ Acquisition	Select Concrete Walk Replacement	17,000		-	-	-	11,000	-	-	-	-	11,000	2,000	13,000	1,000	15,000	3,000	17,000
069 1 SITE 004	Misc. Bldg. Sys Site Imp./ Acquisition	Selective Catch Basin and Manhole Rehabilitation at Parking lots and Service Area	24,000		-	-	-	15,000	-	-	-	-	15,000	3,000	18,000	2,000	20,000	4,000	24,000
069 2 GC 001	Building Envelope - Windows/ Doors	Windows are not sealing correctly and leaking-full replacement is recommended, include new blinds	214,000		-	-	-	•	135,000	-	-	-	135,000	27,000	162,000	16,000	178,000	36,000	214,000
069 2 GC 002	Building Envelope - Windows/ Doors	The following exterior doors should be replaced: 109, C-1, V-3, V-2, C-8. They are not closing properly.	48,000		-	-	-	1	30,000	-	-	-	30,000	6,000	36,000	4,000	40,000	8,000	48,000
069 2 GC 003	Building Envelope - Masonry	Remediate Vermin problem (ants & mice), tuck-point?	79,000		-	-			50,000	-	-	-	50,000	10,000	60,000	6,000	66,000	13,000	79,000
069 2 GC 004	Building Envelope - Roofing	Replace entire roof	1,193,000	1	1193,000	•	-	-	753,000	-	-	-	753,000	151,000	904,000	90,000	994,000	199,000	1193,000
069 2 GC 005	Building Envelope - Roofing	Provide awning above door C-8. This is to prevent snow & ice from falling in front of the door.	16,000	1	16,000	7/	-		10,000	-	-	-	10,000	2,000	12,000	1,000	13,000	3,000	16,000
069 2 GC 006	Renovation	Replace ceiling tiles (damaged from smoke from fire) in the following rooms: 115, 119, 120, 121, 123, 125, 126	25,000				V. 7	-	16,000	-	-	-	16,000	3,000	19,000	2,000	20,000	4,000	25,000
069 2 GC 007	Renovation	Renovate Main Office, copy room and Principal's office	355,000		R		•	·	157,000	11,000	22,000	34,000	224,000	45,000	269,000	27,000	295,000	59,000	355,000
069 2 GC 008	Renovation	Renovate staff lounge	24,000		-	7.	-	-	15,000	-	-	-	15,000	3,000	18,000	2,000	20,000	4,000	24,000
069 2 GC 009	Renovation	Replace remaining blackboards with Marker boards (assume 7 new boards)	13,000		-	-		-	8,000	-	-	-	8,000	2,000	10,000	1,000	11,000	2,000	13,000
069 2 GC 010	Renovation	Renovate/enlarge student bathrooms	158,000		-		-	-	50,000	25,000	10,000	15,000	100,000	20,000	120,000	12,000	132,000	26,000	158,000
069 2 GC 011		Provide Gymnasium (assume36'x52' teaching space-50'x70' overall size)	-			-	-	-	-	-	-	-	-	-	-	-	-	-	-
069 2 GC 012		Add suite of offices, bathroom storage area and conference room for special services			-	-	-	-	-	-	-	-	-	-	-	-	-	-	-
069 2 GC 013	Renovation	Renovate in the LGI to add computer work stations to create a "cyber lounge"	-		-	-	-	-	-	-	-	-	-	-	-	-	-	-	-
069 2 GC 014		Provide electronic exterior display sign near curb			-	-	-	-	-	-	-	-	-	-	-	-	-	-	-
069 2 GC 015		Add additional Art room include (2) Toilet rooms			-	-	-	-	-	-	-	-	-	-	-	-	-	-	-
069 2 GC 016		Add exterior equipment storage for lawn mower & snow removal equipment			-	-	-	-	-	-	-	-	-	-	-	-	-	-	-
069 2 GC 017		Add Interior storage for classroom supplies and equipment	-		-	-	-	-	-	-	-	-	-	-	-	-	-	-	-
069 2 GC 018	Renovation	Create a dedicated recycling center	-		-	-	-	-	-	-	-	-	-	-	-	-	-	-	-
069 2 GC 019	Renovation	Replace foyer furniture and display board	-		-	-	-	-	-	-	-	-	-	-	-	-	-	-	-
069 2 GC 020	Renovation	Provide new copier (FFE item)	-		-	-	-	-	-	-	-	-	-	-	-	-	-	-	-
069 3 PLMB 001	MEP - HVAC/ Plumbing	Replace water closet flush valves - Replace manual flush valves with sensor type at rooms 112(4),113,114(2),121(2),130A,109	13,000		-	-	-	-	-	8,250	-	-	8,250	1,650	9,900	990	10,890	2,178	13,068
069 3 PLMB 002	MEP - HVAC/ Plumbing	Replace lavatory faucets - Replace non metering faucet with manual metering type at rooms 112(3),113,114	4,000		-	-	-	-	-	2,500	-	-	2,500	500	3,000	300	3,300	660	3,960

RCSD Facility Name:	#069 - 480 Broadway (Sch	nool W/O Walls)	Date:	3/18/2016															
SED Building Name:	School W/O Walls		Gross Bldg	52,680															
SED Building Number:	121		Area (sf): Site (acres):	3.52															
RCSD Trade Item#	RCSD Item Category	Action Item Name & Description	2015 \$	Voor Completed Driggitu	Driovity 1	Driority 2		Trade breakd SITE	own GC	PC	нс	EC	Sub-total	20%	Rid Day Hard	10% Construction	Total Hard	20% Soft Cost	Total Project
Bldg #				Year Completed Priority	Priority 1	Priority 2	Priority 3	SHE	GC			EC		Contingency	Cost	Contingency	Cost		Cost
069 3 PLMB 003	MEP - HVAC/ Plumbing	Provide bottle fillers - Provide 2 bottle fillers in location per the district. (requires replacement of electric water coolers)	5,000		-	-	-	-	-	3,000	-	-	3,000	600	3,600	360	3,960	792	4,752
069 3 PLMB 004	MEP - HVAC/ Plumbing	Provide sinks - Provide two additional sinks with clay trap in Art Room 110 as requested by teacher	32,000		-	-	-	-	-	20,000	-	-	20,000	4,000	24,000	2,400	26,400	5,280	31,680
069 3 PLMB 005	MEP - HVAC/ Plumbing	Misc repairs - Provide sink trap and emergency shower head in Science 115	2,000		-	-	-	-	-	1,000	-	-	1,000	200	1,200	120	1,320	264	1,584
069 3 PLMB 006	MEP - HVAC/ Plumbing	Provide mop basin - Provide a mop basin and associated piping in the receiving/yard storage area as requested by staff	16,000		-	-	-	-		10,000	-	-	10,000	2,000	12,000	1,200	13,200	2,640	15,840
069 3 PLMB 007	MEP - HVAC/ Plumbing	Replace roof drain domes - replace all plastic roof drain domes with CI lockable (10)	8,000		-	-	-			5,000	-	-	5,000	1,000	6,000	600	6,600	1,320	7,920
069 3 PLMB 008	MEP - HVAC/ Plumbing	Replace domestic booster pump - Replace 1997 domestic duplex booster pump in the basement	63,000		-	-	-			40,000	-	-	40,000	8,000	48,000	4,800	52,800	10,560	63,360
069 3 PLMB 009	MEP - HVAC/ Plumbing	Replace water heaters - replace 2004 water heaters in Mech Equip room B-9 with high efficiency package type.	48,000		-	-	-	-		30,000	-	-	30,000	6,000	36,000	3,600	39,600	7,920	47,520
069 3 PLMB 010	MEP - HVAC/ Plumbing	Extend roof vents - extend all roof vents to min 18" above roof. (10)	2,000		-		·	-	-	1,500	-	-	1,500	300	1,800	180	1,980	396	2,376
069 3 PLMB 011	MEP - HVAC/ Plumbing	Replace sump pumps - Replace all duplex sump pumps in the basement (3 locations)	24,000		·		4	-	-	15,000	-	-	15,000	3,000	18,000	1,800	19,800	3,960	23,760
069 3 PLMB 012	MEP - HVAC/ Plumbing	Provide vent - Provide vent for the basement acid basin	6,000						2,000	2,000	-	-	4,000	800	4,800	480	5,280	1,056	6,336
069 3 PLMB 013	Renovation	Add Emergency shower in Custodial area	-		-		1	-	-	-	-	-	-	-	-	-	-	-	-
069 4 HVAC 001	MEP - HVAC/ Plumbing	Replace two (2) electric unit heaters.	21,000			-	-	-	-	-	10,000	3,000	13,000	2,600	15,600	1,560	17,160	3,432	20,592
069 4 HVAC 002	MEP - HVAC/ Plumbing	Ductwork Systems - Clean the Basement ductwork systems and the Toilet Room exhaust systems.	6,000		-		-	-	-	-	3,500	-	3,500	700	4,200	420	4,620	924	5,544
069 4 HVAC 003	MEP - HVAC/ Plumbing	Ductwork Distribution Systems - The distribution systems in Classrooms 119, 120, 127 & 131 are limited. Add additional diffusers to these Classrooms.	32,000	V			-	-	-	-	20,000	-	20,000	4,000	24,000	2,400	26,400	5,280	31,680
069 4 HVAC 004	MEP - HVAC/ Plumbing	DDC Systems - Tie the electric cabinet heaters into the DDC system (approximately 5 units).	16,000		-	-	-	-	-	-	10,000	-	10,000	2,000	12,000	1,200	13,200	2,640	15,840
069 4 HVAC 005	MEP - HVAC/ Plumbing	Faculty Lounge Range - Provide an exhaust hood and ansul system for the range.	25,000		-	-	-	-	-	1,500	12,500	1,500	15,500	3,100	18,600	1,860	20,460	4,092	24,552
069 4 HVAC 006	MEP - HVAC/ Plumbing	Art Room - Provide a general exhaust system to the space.	25,000		-	-	-	-	2,000	-	12,500	1,500	16,000	3,200	19,200	1,920	21,120	4,224	25,344
069 4 HVAC 007	MEP - HVAC/ Plumbing	Tractor Storage - The tractor is stored in the Receiving area. Provide mechanical ventilation systems to the space and add gas detection systems.	42,000		-	-	-	-	-	-	25,000	1,500	26,500	5,300	31,800	3,180	34,980	6,996	41,976
069 4 HVAC 008	MEP - HVAC/ Plumbing	Staging Area 139 - Extend the adjacent ductwork systems to provide ventilation to the space.	8,000		-	-	-	-	-	-	5,000	-	5,000	1,000	6,000	600	6,600	1,320	7,920
069 4 HVAC 009	MEP - HVAC/ Plumbing	Roof exhaust fans - Replace aged roof exhaust fans, approximately 12 units.	171,000		-	-	-	-	-	-	90,000	18,000	108,000	21,600	129,600	12,960	142,560	28,512	171,072
069 4 HVAC 010	MEP - HVAC/ Plumbing	Relief Hoods - Replace the generator relief hood.	6,000		-	-	-	-	-	-	4,000	-	4,000	800	4,800	480	5,280	1,056	6,336
069 5 ELEC 001	MEP - Electrical	Site lighting - add site lighting to parking lots	79,000		-	-	-	50,000	-	-	-	-	50,000	10,000	60,000	6,000	66,000	13,200	79,200
069 5 ELEC 002	MEP - Electrical	Interior electrical distribution - Replace remaining obsolete secondary panels and sub MDP distribution sections	87,000		-	-	-	-	-	-	-	55,000	55,000	11,000	66,000	6,600	72,600	14,520	87,120

RCSD Facility Name:	#069 - 480 Broadway (Scho	ol W/O Walls)	Date:	3/18/2016															
SED Building Name:	School W/O Walls		Gross Bldg	52,680															
SED Building Number:	121		Area (sf): Site (acres):	3.52															
SED Building Number:	121			3.52															
1			2015 \$					rade breakdo						20%		10%		20%	
RCSD Trade Item # Bldg #	RCSD Item Category	Action Item Name & Description	Estimated Project Cost Ye	ear Completed Priority	Priority 1	Priority 2	Priority 3	SITE	GC	PC	НС	EC	Sub-total	Design / Bid Contingency	Bid Day Hard Cost	Construction	Total Hard Cost	Soft Cost	Total Project Cost
069 5 ELEC 003	MEP - Electrical	Lighting - Replace and add building mounted lighting with LED	20,000		-	-	-	-	-	-	-	12,500	12,500	2,500	15,000	1,500	16,500	3,300	19,800
069 5 ELEC 004	MEP - Electrical	Communications - Replace master clock and all secondary clocks with new wireless GPS system	48,000		-	-	-	-	-	-	-	30,000	30,000	6,000	36,000	3,600	39,600	7,920	47,520
069 5 ELEC 005	MEP - Electrical	Security - Replace analog cameras with IP digital (16)	51,000		-	-	-	-	-	-	-	32,000	32,000	6,400	38,400	3,840	42,240	8,448	50,688
069 5 ELEC 006	MEP - Electrical	Emergency lighting - Add exit discharge lighting to emergency	12,000		-	-	-	-	-	-	-	7,500	7,500	1,500	9,000	900	9,900	1,980	11,880
069 5 ELEC 007	MEP - Electrical	Add CO detection to fire alarm; note this is in every room.	32,000		-	-	-	·	-	-	-	20,000	20,000	4,000	24,000	2,400	26,400	5,280	31,680
069 5 ELEC 008	Renovation	Provide electronic display board inside main entrance	-		-	-	-	A		-	-	-	-	-	-	-	-	-	-
069 5 ELEC 009	Program Initiatives - Security Phase VI	Add Card reader, security camera to Exit #4	3,000		-	-		-	2,000	-	-	-	2,000	,000	2,000	,000	3,000	1,000	3,000
		SUB-TOTAL - FILTERED ITEMS ONLY						431,000	1,229,578	175,941	224,883	231,074	2,292,475	458,495	2,750,970	275,097	3,026,067	605,213	3,631,280
		Design / Bid Contingency						86,200	245,916 1,475,493	35,188	44,977	46,215	458,495						
		Bid Day Hard Cost  Construction Contingency						517,200 51,720	1,475,493	211,130 21,113	269,859 26,986	277,289 27,729	2,750,970 275,097						
		Total Hard Cost						568,920	1,623,042	232,242	296,845	305,017	3,026,067						
		Soft Cost						113,784	324,608	46,448	59,369	61,003	605,213						
		TOTAL PROJECT COST - FILTERED ITEMS ONLY	3,636,000		1,209,000	-	-	682,704	1,947,651	278,691	356,214	366,021	3,631,280						
		SUB-TOTAL - ALL ITEMS Design / Bid Contingency Bid Day Hard Cost Construction Contingency Total Hard Cost Soft Cost			1			431,000 86,200 517,200 51,720 568,920 113,784	1,229,578 245,916 1,475,493 147,549 1,623,042 324,608	175,941 35,188 211,130 21,113 232,242 46,448	224,883 44,977 269,859 26,986 296,845 59,369	231,074 46,215 277,289 27,729 305,017 61,003	<b>2,292,475</b> 458,495 2,750,970 275,097 3,026,067 605,213	458,495	2,750,970	275,097	3,026,067	605,213	3,631,280
		TOTAL PROJECT COST - ALL ITEMS	3,636,000		1,209,000	-	-	682,704	1,947,651	278,691	356,214	366,021	3,631,280						

## MARTIN B. ANDERSON SCHOOL NO.1

### **Proposed Addition & Reconstruction**

The key objective is to modernize School Building No. 1 by replacing building systems that have reached the end of their useful life in coordination with additions and alterations to accommodate a 2 Strand Pre-K through 6th program for the rolocation of School 15. This project includes the elimination of modular classrooms, and the removal and replacement of the existing wood floor structure with a non-combustible floor structure is also desired.

### **Major Scope Line Items:**

•	New addition	\$	3,380,000
•	(Remove modular classrooms and construct 13,000 sf one story addition) Infrastructure modernization and alterations (Window replacement, masonry rehab, haz-mat abatement,	\$	11,922,000
	Interior Alterations, M/E/P rehab, technology upgrades)		
•	Site Improvements	\$	1,200,000
	(Reconstruct roadway, parking, drop off, sidewalks and playfields)		
•	Furniture and Equipment	\$	1,000,000
	(Kitchen equipment, cafeteria, library, office and classroom furniture)	_	
•	Soft Costs	\$	3,498,000
	(A/E fees, CM fees, surveys, testing, legal, administrative and program costs)		

### TOTAL PROBABLE CONSTRUCTION BUDGET

\$ 21,000,000

For general comparison, the 'Traditional MCA Approach' preliminary calculation summary page has been provided to the right (see Vol. 3 Supplementary Appendix for supporting detail back-up). The RCSD has requested SED to allow as eligible scope consistent with the preferred Test Fit concepts under an Extended MCA for complete Projects in a single Phase, rather than the multiple Phases that would be required in the Traditional Approach.

			CAPA	ACITY CALCULA	ATION				Page 1	of 3
School District / B		Rochester	City School Di	strict			_ Da		2016	
Project Control N Building		nderson Scho	nol No. 1			Project Tyne	New Building	oject Manage x	Add/Alt	: x
Grade Levels	Pre K - 6	iderson sene	.01140. 1	Site Size		Usable Acres		e Variance	Yes	No
District Aid Ratio				-						
Architect / Engine		SWBR Arc	hitects				Phone #	585-232-	8300	
SD / BOCES Contr	act						Phone #			
			<b>BAU Summa</b>	ry	Existing	<b>.</b>	New Pro	ojected Enro	llment	
			Grades	PK (	5	GUT REHAB	565 Gr	. to	5 yrs =	
			C:-  E-		J		60			
			Special Ed				60			
Calculation of Bui	ilding Aid Usir	ng Cost Intex	for				Monroe Coun	ty		
Regional Cost Fac	tor						1.0	<del></del>		
		_				Dec-15	7a a			
Gr. Gr.		_	Existing Elem Existing Seco	entary BAU X		11,252	Building Cost   Building Cost	L		
01.		+	_	ial Education I	BAU X	33,756	_	L		
	ļ	<b>-</b>					<b>-</b>	ı		
	Subtotal Co	ntract Allowa	ince for Alterat	tions				[		
		_	Cuinting Class	amtom (DALL V		2.250	Time: dentel Coe	* Indo		
Gr. Gr.		-	Existing Seco	entary BAU X		2,250	Incidental Cos Incidental Cos	L		
		-	_	ial Education I	BAU X	8,439	_	L		
	Subtotal Inc	— idental Allov	ance for Alter	ations		-	-	[		
		llowance for								
			7.11.01.01.15					L		
PK - 6 Gr.	56	55	New Element			11,252	Building Cost	L	(	5,357,380
Gr.		50	New Seconda	,	ı v	33,756	Building Cost	L		2,025,360
		50	New Special	Education BAL	JX	33,/50	Building Cost	index		2,025,360
	Subtotal Co	ntract Allowa	ance for New S	pace		GUT REHAB		[	{	3,382,740
PK - 6 Gr.	56	55	New Element	arv BAU X		2,250	Incidental Cos	t Index		1,271,250
Gr.		Ť	New Seconda	•			Incidental Cos	L		-,-:-,
	6	50	New Special	Education BAL	J X	8,439	Incidental Cos	t Index		506,340
	Subtotal Inc	idental Allov	ance for New	Space		GUT REHAB		[	-	1,777,590
	Total Cost A	llowance for	New Space			GUT REHAB		[	10	0,160,330
			New	GUT REHAB			Exi	isting		
	Estimate		Allowance	over (un	der)	Estimate		Allowance	over (ui	nder)
Construction	16,291,90		8,382,740	(7,90	9,160)		_			
Incidental	5,698,40	_	1,777,590		0,810)		_			
Total	21,990,30	0	10,160,330	(11,82	9,970)					
							Total MCA	ſ	1(	0,160,330
							. Star Wort	Ĺ	10	5,200,330
Droliminary Local	Cost lies assu	mac current	000/ Building /	\id Datio\					1.	


## MARTIN B. ANDERSON NO.1

	(	CAPACITY CALC	ULATION		Page 2 of 3
School District / BOC		ochester City S			
Building	Martin B. An	derson School I	No. 1		
Existing Elementary	y Spaces:				
<u>Use or</u> Subject	No. of Rooms	Size (Sq.Ft.)	Maximum Calculation		Capacity <u>Calculated</u>
Pre-K to 6th over	2	770	28.5 Sq.Ft. =		54
550 Sq.Ft.)	4	780	27 max.		108
	1	771			27
	1	775 767			27 26
	1	775			27
	1	627			22
			0	Tatal Friedran	
New Elementary Sp	aces:		Grand	Total - Existing:	291
Use or Subject	No. of Rooms	Size (Sq.Ft.)	Maximum <u>Calculation</u>	Minimum <u>Sq.Ft.</u>	Capacity <u>Calculated</u>
Pre-K to 6th (minimum 900 Sq.Ft.) Pre-K & K;	4	921	28.5 Sq. 27 ma		108
770 Sq.Ft., Gr. 1 - 6	2	829			54
	Tota	I - New Space	s (without "Other Spa	ces, if needed")	162
Other Spaces, if ne		·		,	
Auditorium	Multi	3557	70 Sq.Ft.	<u>4,200</u>	50
Cafeteria <u>or</u> Gym	Café	2035	max. 60 70 Sq.Ft., max. 27	<u>1,872</u>	29
Teachers' Conf. Room	Lounge	811	70 Sq.Ft., max. 11	<u>770</u>	11
Library	Library	1732	70 Sq.Ft., max. 27	1,900	24
			Total - Other Spa	aces, if needed:	114
	Crono	Total Naw C	paces <u>plus</u> Other Spa	noos if noodod:	276

	CAP	ACITY CALCULATION		Page 3 of 3
School District / BC Building	OCES Rocho Martin B. Anders	ester City School Distric	t	
Special Education	n Classrooms			
Existing Spaces:				
Teacher- Student	No. of <u>Rooms</u>	Size (Sq.Ft.)		Capacity <u>Calculated</u>
<u>Ratio</u> 15:1	2	771 766		15 30
12:1 12:1:1 12:1+3:1 8:1:1 6:1				
New Spaces:		Total Exist	ing - Special Education	45
Teacher- Student <u>Ratio</u>	No. of <u>Rooms</u>	Size (Sq.Ft.)	Minimum <u>Size</u>	Capacity <u>Calculated</u>
15:1	1	813	770 Sq.Ft.	15
			770 Sq.Ft.	
12:1			770 Sq.Ft.	
12:1:1			900 Sq.Ft.	
12:1+3:1			550 Sq.Ft.	
8:1:1 6:1		Total N	450 Sq.Ft. lew - Special Education	

(New resource rooms have no capacity but must be a minimum of 300 Sq.Ft.)

# MARTIN B. ANDERSON SCHOOL NO.1



REHABILITATION	Quantity	Unit	Cost / Unit	Sub-Total	REMARKS
Infrastructure - Exterior Envelope					
Roofing - remove and replace (assume asbestos)	0	sf	36	-	
Roofing - resurfacing	0	sf	12	-	includes removing gravel, new flashing
Roofing - protect during constr'n, patch & rehab to maintain warranty	36923	sf	3	110,769	
Exterior Windows				-	
Exterior Windows - Historic Aluminum w/ Dual Glazed	13810	sf	75	1,035,750	with insect screens
Provide security screens	60	sf	24	1,440	Basement windows only
Replace stone window sills	500	If	60	30,000	
- Pick one - Exterior Doors				-	
FRP doors and Aluminum frames - 6'x7'	2	ea	6,700	13,400	includes hardware
Aluminum - Exterior Doors with transom 6' x 7' w/ transom	3	ea	8,000	24,000	includes hardware
Exterior Walls - Masonry rehabilitation (Minor)	17864	sf	3.00	53,592	
Exterior Parapets - Masonry rehabilitation (Moderate)	1334	sf	75.00	100,050	
Chimney - Demolish & Lower	1	LS	51,500.00	51,500	
Exterior Steps Rehabilitation	1	LS	15,000	15,000	
Louver & Grille Replacement	300	sf	50	15,000	
Exterior - other				-	
Exterior - masonry cleaning, Brick, Stone	17864	sf	3.00	53,592	SureKlean
Exterior - chemical		sf	4.00	-	
Man Lift	25	per/day	700.00	17,500	
Interior Alterations				,000	
Light	795	sf	50.00	39,750	
Moderate	5208	sf	70.00	364,560	
Heavy	1229		90.00	110,610	
Structural	26274	sf	130.00	3,415,620	
Premium to provide terrazzo flooring at corridor	6567	sf	42	275,814	
Stage Rigging & Curtains - Elementary School	1	LS	115,000	115,000	
Elevator Rehabilitation	1	LS	115,000	115,000	
Infrastructure - Asbestos Abatement (moderate)	44815	sf	10	448,150	
Infrastructure - Plumbing	1	LS	492,300	492,300	
Infrastructure - Sprinklers		LS	227,000	227,000	
Infrastructure - HVAC	1	LS	1.944.563	1,944,563	
Infrastructure - Electrical		LS	972.282	972,282	
Infrastructure - DWT	_	LS	172,850	172,850	
	-		172,030	172,030	
Sub-total Sub-total				10,215,091	
Rehabilitation Contingency			20%	2,043,018	
REHABILITATION SUB-TOTAL				12,258,109	
ADDITION COSTS	Quantity	Unit	Cost / Unit	Sub-Total	REMARKS
Kitchen Addition	629		500.00	314.500	
Classroom Addition	10763		225.00	2,421,675	
Impacts to existing building due to addition		LS	150,000.00	150,000	
passa sa assassa pananng aac to addition	-		130,003.00	130,000	
Sub-total Sub-total				2,886,175	
Addition Contingency			20%	577,235	
ADDITION SUB-TOTAL			20%	3,463,410	
ADDITION SOD TOTAL				15.721.519	1

BUILDING DEMOLITION COSTS	Quantity	Unit	Cost / Unit	Sub-Total	REMARKS
Demolish Modular classroom structure	2	ea	15,000.00	30,000	
Remove associated utilities	2	ea	4,000.00	8,000	
Site Restoration	2	ea	1,500.00	3,000	
Sub-total Sub-total				41,000	
Building Demolition Contingency			20%	8,200.00	
BUILDING DEMOLITION SUB-TOTAL				49,200	
TOTAL BUILDING DEMOLITION COSTS				49,200	

K COSTS		
JISITION	Quantity	Unit

SITE ACQUISITION	Quantity	Unit	Cost / Unit	Sub-Total	REMARKS
Site Purchase w/ residential building	0	ea		-	
Site Purchase - vacant lot	0	ea		-	
Site Demo & Site Prep	0	acre	130,000.00	-	
Sub-total				-	
Site Acquisition Contingency			20%	0	
SITE ACQUISITION SUB-TOTAL				-	
SITE WORK	Quantity	Unit	Cost / Unit	Sub-Total	REMARKS
Parking Area Rehabilitation	1	ls	410,000	410,000	
Parking Area Expansion		SY		-	
Bus Loop		LS	400,000	-	
Demolish Playground		EA	10,000	-	
Construct playground incl/ resilient surface	1	EA	200,000	200,000	
Sidewalk Rehabilitation	1	ls	100,000	100,000	
New Sidewalks	3300	sf	12	39,600	
Playfield Rehabilitation	1	LS	250,000	250,000	minor rehab - no underdrainage
Replace perimeter chain link fence		lf	47	-	6' high w/ fabric
Sub-total				999,600	
Site Work Contingency			20%	199,920	
SITE WORK SUB-TOTAL				1,199,520	

FURNITURE & EQUIPMENT ALLOWANCE	Quantity	Unit	Cost / Unit	Sub-Total	REMARKS	
Furniture	1	LS	600,000	600,000		
Kitchen Equipment	1	LS	300,000	300,000		
Sub-total				900,000		
Furniture & Equipment Contingency			20%	180,000		
FURNITURE & EQUIPMENT SUB-TOTAL				1,080,000		
TOTAL FURNITURE & EQUIPMENT COSTS	•	•	•	1.080.000		

SUB-TOTAL BUILDING + BUILDING DEMO + SITE WORK SOFT COSTS FURNITURE & EQUIPMENT ALLOWANCE 16,970,239 3,394,048 1,080,000

GRAND TOTAL 21,444,287

137

### **Proposed Addition & Reconstruction**

The key objective is to modernize School Building No. 2 by replacing building systems that have reached the end of their useful life in coordination with additions and alterations to accommodate a 3 Strand Pre-K through 6th program. This project includes the elimination of modular classrooms.

### **Major Scope Line Items:**

New addition	\$ 3,576,000
<ul> <li>(Remove modular classrooms and construct 13,755 sf two story addition)</li> <li>Infrastructure modernization and alterations</li> <li>(Window replacement, roof replacement, masonry rehab, haz-mat abatement,</li> </ul>	\$ 20,414,000
Interior Alterations, M/E/P rehab, technology upgrades)	
Site Improvements	\$ 1,000,000
(Reconstruct parking, drop off, sidewalks and playfields)	
Furniture and Equipment	\$ 1,000,000
(Kitchen equipment, cafeteria, library, office and classroom furniture)	
• Soft Costs	\$ 5,010,000
(A/E fees, CM fees, surveys, testing, legal, administrative and program costs)	

### TOTAL PROBABLE CONSTRUCTION BUDGET

\$ 31,000,000

For general comparison, the 'Traditional MCA Approach' preliminary calculation summary page has been provided to the right (see Vol. 3 Supplementary Appendix for supporting detail back-up). The RCSD has requested SED to allow as eligible scope consistent with the preferred Test Fit concepts under an Extended MCA for complete Projects in a single Phase, rather than the multiple Phases that would be required in the Traditional Approach.

			CAPACI	TY CALCULATIO	N			Page 1 of
School District / BOCES Project Control Number		Rochester City School District				Date <u>3/8</u> /	/2016	
							Project Manag	
uilding	Clara Barton	School No.	2			•	New Building x	Add/Alt x
rade Levels	Pre K - 6			Site Size		Usable Acres	Site Variance	Yes No
istrict Aid Ratio								
rchitect / Engine		SWBR Arc	SWBR Architects				Phone # 585-232-	-8300
D / BOCES Contr	act						Phone #	
			BAU Summary		Evicting		New Projected Enro	llmont
			Grades Pi	( 6	Existing	GUT REHAB	844 Gr. to	5 yrs =
			Grades 11	$\vdash$		GOT KETIAD	544 G1.	J y13
			Special Ed				135	
			opecia. La			J	155	
alculation of Bui	ilding Aid Usin	g Cost Intex	for				Monroe County	
egional Cost Fac	tor						1.0	
						Dec-15		
Gr.		_	Existing Elemen	tary BAU X		11,252	Building Cost Index	
Gr.		_	Existing Seconda	ary BAU X			Building Cost Index	
			Existing Special	Education BAU	X	33,756	Building Cost Index	
	Subtotal Con	tract Allowa	ance for Alteration	is				
		7	Estation Elemen	ham. BALL V		2.250	1	
Gr.		-	Existing Elemen	-		2,250	Incidental Cost Index Incidental Cost Index	
Gr.		-	Existing Secondaries  Existing Special	-	×	8,439	Incidental Cost Index	
		_	Existing Special	Ludeation BAO	Λ.	0,433	incidental cost macx	
	Subtotal Incid	dental Allov	vance for Alteratio	ons				
	Total Cost All	lowance for	Alterations					
K - 6 Gr.	844	4	New Elementar	BAU X		11,252	Building Cost Index	9,496,6
Gr.			New Secondary	BAU X			Building Cost Index	
	13!	5	New Special Edu	ication BAU X		33,756	Building Cost Index	4,557,0
	Subtotal Con	tract Allowa	ance for New Spac	е		GUT REHAB		14,053,7
⟨ - 6 Gr.	844	4	New Elementary	BAU X		2,250	Incidental Cost Index	1,899,0
Gr.		1	New Secondary			, , , , ,	Incidental Cost Index	, , , , , ,
	13!	5	New Special Edu			8,439	Incidental Cost Index	1,139,2
	Subtotal Incidental Allowance for New Space Gr				GUT REHAB		3,038,2	
	Total Cost Allowance for New Space				GUT REHAB		17,092,0	
			New <b>G</b>	UT REHAB			Existing	
			Allowance	over (under)		Estimate	Allowance	over (under)
	Estimate		Allowalice					(/
onstruction	Estimate 24,050,300	<u> </u>	14,053,748	(9,996,552	(1)			
onstruction acidental				(9,996,552				
cidental	24,050,300 7,010,100	<u> </u>	14,053,748 3,038,265	(9,996,552 (3,971,835	<u>s)</u>			
	24,050,300	<u> </u>	14,053,748	(9,996,552	<u>s)</u>			
cidental	24,050,300 7,010,100	<u> </u>	14,053,748 3,038,265	(9,996,552 (3,971,835	<u>s)</u>		Total MCA	17,092,0

## CLARA BARTON SCHOOL NO.2

	C	APACITY CALC	ULATION		Page 2 of 3	
School District / BO	CES R	ochester City S	chool District			
Building	Clara Barton	School No. 2				
Existing Elementa	ry Spaces:					
Use or Subject	No. of Rooms	Size (Sq.Ft.)	Maximum <u>Calculation</u>		Capacity <u>Calculated</u>	
Pre-K to 6th	3	900	28.5 Sq.Ft. =		81	
over 550 Sq.Ft.)	7	910	27 max.		189	
	12	915			324	
	1	830 835			<u>27</u> 27	
	1	905			27	
			Crond	Total Eviating	675	
New Elementary S	Grand Total - Existing: New Elementary Spaces:					
Use or Subject	No. of Rooms	Size (Sq.Ft.)	Maximum <u>Calculation</u>	Minimum <u>Sq.Ft.</u>	Capacity <u>Calculated</u>	
Pre-K to 6th			28.5 Sq			
(minimum 900 Sq.Ft.)			. 27 max. -			
Pre-K & K; 770 Sq.Ft.,						
Gr. 1 - 6	1	845			27	
	Total	- New Spaces	s (without "Other Spa	ces, if needed")	27	
Other Spaces, if n	eeded:					
Auditorium	Multi	3933	70 Sq.Ft. max. 60	<u>4,200</u>	60	
Cafeteria <u>or</u> Gym	Café	3025	70 Sq.Ft., max. 27	<u>1,872</u>	27	
Teachers' Conf. Room	Lounge	475	70 Sq.Ft., max. 11	<u>770</u>	6	
Library	Library	1840	70 Sq.Ft., max. 27	1,900	26	
	Total - Other Spaces, if needed:					
	Grand	Total - New Si	paces plus Other Spa	aces. if needed:	146	

	CA	PACITY CALCULATION		Page 3 of 3
School District / BOCES Building	S Rocl	hester City School Distric hool No. 2	t	
Special Education CI	<u>assrooms</u>			
Existing Spaces:				
Teacher- Student <u>Ratio</u>	No. of <u>Rooms</u>	Size (Sq.Ft.)		Capacity <u>Calculated</u>
15:1	1	770 790		30 15
12:1 12:1:1 12:1+3:1 8:1:1 6:1				
New Spaces:		Total Existi	ing - Special Education	45
Teacher- Student <u>Ratio</u>	No. of Rooms	Size (Sq.Ft.)	Minimum <u>Size</u>	Capacity <u>Calculated</u>
15:1	2	845 1000	770 Sq.Ft.	60
12:1			770 Sq.Ft.	
12:1:1			770 Sq.Ft.	
12:1+3:1			900 Sq.Ft.	
8:1:1			550 Sq.Ft.	
6:1			450 Sq.Ft.	
		Total No	ew - Special Education	90

(New resource rooms have no capacity but must be a minimum of 300 Sq.Ft.)



EHABILITATION	Quantity	Unit	Cost / Unit	Sub-Total	REMARKS
nfrastructure - Exterior Envelope					
Roofing - remove and replace (assume asbestos)	51687		36	1,872,362	
Roofing - resurfacing xterior Windows		sf	12	-	includes removing gravel, new flashing
Exterior Windows - Aluminum	1	LS	1,400,000	1,400,000	with screens
Replace stone window sills		lf	60	-	
Pick one - Exterior Doors FRP doors and Aluminum frames - 6'x7'		ea	6,700	40.200	includes hardware
Aluminum - Exterior Doors with transom 6' x 7' w/ 3' transom		ea	8,000	48,000	includes hardware includes hardware
Exterior Walls - Masonry rehabilitation (Minor / Moderate / Severe)		sf	5	390,965	middes nardware
Exterior Parapets - Masonry rehabilitation (Minor / Moderate / Severe)		sf		-	
Chimney - Demolish & Lower		LS	50,000	-	
Exterior Steps Rehabilitation Skylight Replacement		LS sf	100	-	
Sloped glazing system		sf	72	-	
Louver & Grille Replacement		sf	50	27,600	
xterior - other				-	
Exterior - masonry cleaning, Brick, Stone		SQ	3.00	105,000	SureKlean
Exterior - chemical Man Lift		per/day	4.00 700.00	17,500	
nterior Alterations	23	per/uay	700.00	17,300	
Light	14330	sf	30.00	429,900	
Moderate			60.00	2,850,780	
Heavy			80.00	592,560	
Structural reconstruction work. Other	208		120.00	24,960	
tructural reconstruction work - Other oundation Rehabilitation & Damproofing	-	sf sf	40 10	-	
Varming Kitchen Modernization (excl MEP & equip)	1	LS	150,000	150,000	
remium to provide terrazzo flooring at corridor	5750		42		second floor only
tage Rigging & Curtains - Elementary School	1	LS	115,000	115,000	
levator Rehabilitation		LS	115,000	115,000	
nfrastructure - Asbestos Abatement		LS	781,930	781,930	
nfrastructure - Plumbing nfrastructure - HVAC		LS LS	625,544 3,518,685	625,544 3,518,685	
nfrastructure - HVAC		LS	1,954,825	1,954,825	
nfrastructure - Technology IT		LS	312,772	312,772	
ub-total				15,615,083	
ehabilitation Contingency			20%	3,123,017	
EHABILITATION SUB-TOTAL  IDDITION COSTS	Quantity	Unit	Cost / Unit	18,738,099 Sub-Total	REMARKS
itchen Addition	Quantity	sf	500.00	- Jub-10tai	REWARKS
lassroom Addition	13,755	sf	260.00	3,576,300	
mpacts to existing building due to addition		LS	450,000.00	450,000	
ub-total				4,026,300	
ddition Contingency DDITION SUB-TOTAL			20%	805,260 4,831,560	
OTAL BUILDING COSTS	+	+	-	23,569,659	
				.,,	
UILDING DEMOLITION COSTS	Quantity	Unit	Cost / Unit	Sub-Total	REMARKS
emolish Modular classroom structure		ea	15,000.00	15,000	
emove associated utilities		ea	4,000.00	4,000	
ite Restoration	1	ea	1,500.00	1,500	
ub-total				20,500	
uilding Demolition Contingency			20%	4,100.00	
UILDING DEMOLITION SUB-TOTAL				24,600	
OTAL BUILDING DEMOLITION COSTS				24,600	
ITE WORK COSTS					
ITE ACQUISITION	Quantity	Unit	Cost / Unit	Sub-Total	REMARKS
ite Purchase w/ residential building		ea	200.7 0.110	-	
ite Purchase - vacant lot		ea		-	
ite Demo & Site Prep	0	acre	130,000.00	-	
of seed					
ub-total ite Acquisition Contingency	-	-	20%	- 0	
ITE ACQUISITION SUB-TOTAL			20%	-	
ITE WORK	Quantity	Unit	Cost / Unit	Sub-Total	REMARKS
arking Area Rehabilitation - Per BCS		LS	205,000	205,000	
arking Area Expansion		SY		-	
emolish Playground		EA	10,000	-	
ehabilitate asphalt play area idewalk Rehabilitation - Per BCS		LS LS	50,000 40,000	50,000 40,000	
lew Sidewalks	1	sf	40,000	40,000	
layfield Rehabilitation		LS	150,000	-	
elective chain link fence replacement		LS	70,000		4' and 8' high
itework - Allowance	1	LS	470,000	470,000	
of seed				00	
ub-total ite Work Contingency			20%	835,000 167,000	
ITE WORK SUB-TOTAL			20%	1,002,000	
OTAL SITE WORK COSTS			+	1,002,000	+
				,,-00	
URNITURE & EQUIPMENT ALLOWANCE	Quantity	Unit		Sub-Total	REMARKS
urniture		LS	800,000	633,333	
itchen Equipment	1	LS	200,000	200,000	
ub total	-	-		022.22	
ub-total		-	20%	833,333 166,667	
urniture & Equipment Contingency		1	20%	100,007	l .
urniture & Equipment Contingency URNITURE & EQUIPMENT SUB-TOTAL				1,000.000	
urniture & Equipment Contingency URNITURE & EQUIPMENT SUB-TOTAL OTAL FURNITURE & EQUIPMENT COSTS				1,000,000 1,000,000	
JRNITURE & EQUIPMENT SUB-TOTAL					

30,515,511

141

GRAND TOTAL

## GEORGE MATHER FORBES SCHOOL NO.4

### **Proposed Addition & Reconstruction**

The key objective is to modernize School Building No. 4 by replacing building systems that have reached the end of their useful life in coordination with additions and alterations to accommodate a 2 Strand Pre-K through 6th program. This project includes the selective demolition of inaccessible building areas.

### **Major Scope Line Items:**

•	New addition	\$ 2,453,000
	(Remove 7,726 sf of existing building and construct 9,435 sf three story addition)	
•	nfrastructure modernization and alterations	\$ 18,795,000
	(Roof restoration, masonry rehab, haz-mat abatement,	
	Interior Alterations, M/E/P rehab, technology upgrades)	
•	Site Improvements	\$ 1,200,000
	(Reconstruct loading dock, parking, and sidewalks)	
•	Furniture and Equipment	\$ 1,000,000
	(Kitchen equipment, cafeteria, library, office and classroom furniture)	
•	Soft Costs	\$ 4,552,000
	(A/E fees, CM fees, surveys, testing, legal, administrative and program costs)	

#### TOTAL PROBABLE CONSTRUCTION BUDGET


\$ 28,000,000

		CAF	PACITY CALCULATIO	N				Page 1	of 3
School District / E	ROCES	Rochester City School D	istrict			Date	3/8/20	116	
Project Control N		Hoeriester City Serioor E	notifiet.			_	ct Manager		
Building		her Forbes School No. 4			Project Type	New Building	Х	Add/Alt	X
Grade Levels	Pre K - 6		Site Size		Usable Acres	Site \	/ariance	Yes	No
District Aid Ratio			_		_				
Architect / Engine		SWBR Architects				Phone #	585-232-83	300	
SD / BOCES Contr	ract					Phone #			
		Grades	<u> </u>	Existing	GUT REHAB	New Projection 599 Gr.	to	5 yrs =	
		Grades	PK 6		GOT KEHAB	399 01.	⊢ا <sup>ن</sup>		-
		Special Ed			+	75			
					_		Ш Ь		<u></u>
Calculation of Bui	ilding Aid Usin	ng Cost Intex for				Monroe County			
Regional Cost Fac	ctor					1.0	•		
					Dec-15				
Gr.			mentary BAU X		11,252	Building Cost Inc			
Gr.		_	ondary BAU X			Building Cost Inc			
		Existing Spe	cial Education BAU	Х	33,756	Building Cost Inc	ex		
	Cubtatal Car	ntract Allowance for Altera	***						
	Subtotal Col	itract Allowance for Aitera	ations						
Gr.		Evisting Fler	mentary BAU X		2 250	Incidental Cost II	ndev		
Gr.			ondary BAU X		2,230	Incidental Cost II			
G		_	cial Education BAU	Χ	8,439	Incidental Cost II			
						J	_		
	Subtotal Inci	dental Allowance for Alte	rations						
	Total Cost Al	llowance for Alterations							
PK - 6 Gr.	59	Now Flomor	ntary BAU X		11,252	Building Cost Inc	lov	-	5,739,948
Gr.	59	New Second	•		11,252	Building Cost Inc			0,739,940
	7		Education BAU X		33.756	Building Cost Inc			2,531,700
						]			, ,
	Subtotal Cor	ntract Allowance for New	Space		GUT REHAB			g	9,271,648
PK - 6 Gr.	59	9 New Elemer	ntary BAU X		2,250	Incidental Cost II	ndex	1	L,347,750
Gr.		New Second			,	Incidental Cost I	ndex		
	7	75 New Special	Education BAU X		8,439	Incidental Cost I	ndex		632,925
	Subtotal Inci	idental Allowance for New	/ Space		GUT REHAB			1	L,980,675
	Total Cost Al	llowance for New Space			GUT REHAB		_	11	1,252,323
									, - ,-
		New	GUT REHAB			Existi	ng		
	Estimate	Allowance	over (under)		Estimate	Alle	owance	over (ur	nder)
Construction	21,561,400	, ,	, , ,	,					
ncidental	6,752,300								
Total	28,313,700	11,252,323	(17,061,37	7)					
						Total MCA	_	4.4	1 252 221
						Total MCA		1,	1,252,323
Preliminary Local	Cost (ie: assu	mes current 98% Building	Aid Ratio)					17	7,286,423

# GEORGE MATHER FORBES SCHOOL NO.4

		CAPACITY C	ALCULATION		Page 2 of 3
School District / BO	ICES R	ochester City S	chool District		
Building		ner Forbes Scho			
Eviation Flamouts	0				
Existing Elementa	iry Spaces:				
Use or	No. of	Size	Maximum		Capacity
Subject	Rooms	(Sq.Ft.)	Calculation		Calculated
Pre-K to					FO
6th over	2	760	28.5 Sq.Ft. =		52
550					26
Sq.Ft.)	11	745 >770	27 max.		297
			Grand	Total - Existing:	375
New Elementary S	paces:				
Use or	No. of	Size	Maximum	Minimum	Capacity
<u>Subject</u>	Rooms	(Sq.Ft.)	<u>Calculation</u>	<u>Sq.Ft.</u>	Calculated
Pre-K to 6th	2	900	28.5 Sq	.Ft. =	54
(minimum			27 m	ax.	
900 Sq.Ft.) Pre-K & K;					
770 Sq.Ft.,					
Gr. 1 - 6	2	820			54
	Tota	al - New Space	s (without "Other Spa	ces, if needed")	108
Other Spaces, if n	eeded:				
Auditorium	Multi	4020	70 Sq.Ft.	4,200	57
Auditorium	IVIUILI	4020	тах. 60	4,200	- 57
Cafeteria <u>or</u>	Café	2870	70 Sq.Ft.,	<u>1,872</u>	27
Gym			max. 27		
Teachers'	Lounge	635	70 Sq.Ft.,	<u>770</u>	9
Conf. Room			max. 11		<del></del>
Library	Library	1645	70 Sq.Ft.,	<u>1,900</u>	23
•			max. 27	<del></del>	
			Total - Other Sp	aces, if needed:	116
	Grand	d Total - Now 9	Spaces <u>plus</u> Other Sp	aces if needed:	224
	Grand	a iolai-ivew S	грасез <u>рниз</u> Оппет ЗР	aces, ii lieeueu.	224

	CA	APACITY CALCULATION		Page 3 of 3
School District /		ester City School Distric	t	
Building	George Mather i	Forbes School No. 4		
Special Educati	ion Classrooms			
Existing Spaces	s:			
Teacher- Student <u>Ratio</u>	No. of <u>Rooms</u>	Size (Sq.Ft.)		Capacity <u>Calculated</u>
15:1	1	780 720		15 15
12:1 12:1:1				
12:1+3:1 8:1:1 6:1				
		Total Exist	ing - Special Education	30
New Spaces:				
Teacher- Student <u>Ratio</u>	No. of Rooms	Size (Sq.Ft.)	Minimum <u>Size</u>	Capacity <u>Calculated</u>
15:1	<u>1</u> 2	820 800	770 Sq.Ft.	15 30
12:1			770 Sq.Ft.	
12:1:1			770 Sq.Ft.	
12:1+3:1			900 Sq.Ft.	
8:1:1			550 Sq.Ft.	
6:1			450 Sq.Ft.	
		Total N	lew - Special Education	45



REHABILITATION	Quantity	Unit	Cost / Unit	Sub-Total	REMARKS
nfrastructure - Exterior Envelope					
Roofing - partial roof replacement		LS	312,500	312,500	
Roofing - protect & resurfacing	22000	sf	12	264,000	
xterior Windows				-	
Exterior Windows - Historic Aluminum w/ Dual Glazed		sf	41	-	with screens
Replace stone window sills		lf	60	-	
xterior Doors				-	
FRP doors and Aluminum frames - 6'x7'			6,700		includes hardware
Exterior Walls - Masonry rehabilitation (Moderate)	61,288	sf	6	367,728	
Exterior Parapets - Masonry rehabilitation (Moderate)	1100	sf	75	82,500	
Chimney - Demolish & Lower	1	LS	51,500	51,500	
Exterior Steps Rehabilitation		LS	25,000	25,000	
Skylight Replacement		sf	100	-	
		sf	72		
Sloped glazing system				-	
Louver & Grille Replacement		sf	50	-	
xterior - other				-	
Exterior - masonry cleaning, Brick, Stone	25000		3.00		SureKlean
Man Lift	25	per/day	700.00	17,500	
terior Alterations					
Light	13391	sf	50.00	669,550	
Moderate	21193	sf	70.00	1,483,510	
Heavy	15454	sf	90.00	1,390,860	
Structural	660		130.00	85,800	
lisc rehabilitation allowance		LS	1,500,000	1,500,000	
oundation Rehabilitation & Damproofing		LS	150,000	150,000	
		LS			
/arming Kitchen Modernization (excl MEP & equip)			175,000	175,000	
remium to provide terrazzo flooring at corridor		LS	250,000	250,000	
age Rigging & Curtains - Elementary School		LS	115,000	115,000	
evator Rehabilitation		LS	175,000	175,000	
elective Building Demolition	1	LS	400,000	400,000	
frastructure - Asbestos Abatement	1	LS	612,880	612,880	
nfrastructure - Plumbing	1	LS	575,550	575,550	
nfrastructure - HVAC	1	LS	3,453,300	3,453,300	
nfrastructure - Electrical	1	LS	1,726,650	1,726,650	
nfrastructure - DWT		LS	306,960	306,960	
modificate 544			300,300	300,300	
ub-total			1	14,265,788	
tehabilitation Contingency			20%	2,853,158	
REHABILITATION SUB-TOTAL			20/6	17,118,946	
	0 17	11. 1	0 1 (11 11		DES AS DIVE
	Quantity	Unit	Cost / Unit	Sub-Total	REMARKS
Citchen Addition		sf	500.00		
Classroom Addition	9,435	sf	325.00	3,066,375	
mpacts to existing building due to addition	1	LS	350,000.00	350,000	
ı I			330,000.00		
			330,000.00		
ub-total			330,000.00	3,416,375	
ub-total ddition Contingency			20%	3,416,375 683,275	
ddition Contingency				683,275	
ddition Contingency DDITION SUB-TOTAL				683,275 4,099,650	
ddition Contingency DDITION SUB-TOTAL				683,275	
ddition Contingency DDITION SUB-TOTAL OTAL BUILDING COSTS	Quantity	Unit	20%	683,275 4,099,650 <b>21,218,596</b>	REMARKS
ddition Contingency DDITION SUB-TOTAL OTAL BUILDING COSTS  UILDING DEMOLITION COSTS	Quantity	Unit	20%	683,275 4,099,650	REMARKS
ddition Contingency DDITION SUB-TOTAL  OTAL BUILDING COSTS  UILDING DEMOLITION COSTS  emolish Modular classroom structure	Quantity	ea	20% Cost / Unit 15,000.00	683,275 4,099,650 <b>21,218,596</b>	REMARKS
ddition Contingency DDITION SUB-TOTAL  DTAL BUILDING COSTS  UILDING DEMOLITION COSTS  emolish Modular classroom structure emove associated utilities	Quantity	ea ea	20%  Cost / Unit 15,000.00 4,000.00	683,275 4,099,650 <b>21,218,596</b> Sub-Total	REMARKS
ddition Contingency DDITION SUB-TOTAL  DTAL BUILDING COSTS  UILDING DEMOLITION COSTS  emolish Modular classroom structure emove associated utilities	Quantity	ea	20% Cost / Unit 15,000.00	683,275 4,099,650 <b>21,218,596</b>	REMARKS
ddition Contingency DDITION SUB-TOTAL  OTAL BUILDING COSTS  UILDING DEMOLITION COSTS  emolish Modular classroom structure emove associated utilities tte Restoration	Quantity	ea ea	20%  Cost / Unit 15,000.00 4,000.00	683,275 4,099,650 <b>21,218,596</b> Sub-Total	REMARKS
ddition Contingency DDITION SUB-TOTAL  OTAL BUILDING COSTS  UILDING DEMOLITION COSTS  emolish Modular classroom structure emove associated utilities ite Restoration  ub-total	Quantity	ea ea	20%  Cost / Unit 15,000.00 4,000.00 1,500.00	683,275 4,099,650 <b>21,218,596</b> Sub-Total	REMARKS
ddition Contingency DDITION SUB-TOTAL  OTAL BUILDING COSTS  UILDING DEMOLITION COSTS  emolish Modular classroom structure emove associated utilities ite Restoration  ub-total uilding Demolition Contingency	Quantity	ea ea	20%  Cost / Unit 15,000.00 4,000.00	683,275 4,099,650 <b>21,218,596</b> Sub-Total	REMARKS
ddition Contingency DDITION SUB-TOTAL  OTAL BUILDING COSTS  UILDING DEMOLITION COSTS  emolish Modular classroom structure emove associated utilities ite Restoration  ub-total uilding Demolition Contingency	Quantity	ea ea	20%  Cost / Unit 15,000.00 4,000.00 1,500.00	683,275 4,099,650 <b>21,218,596</b> Sub-Total	REMARKS
ddition Contingency DDITION SUB-TOTAL  OTAL BUILDING COSTS  UILDING DEMOLITION COSTS  emolish Modular classroom structure emove associated utilities te Restoration  ub-total uilding Demolition Contingency UILDING DEMOLITION SUB-TOTAL	Quantity	ea ea	20%  Cost / Unit 15,000.00 4,000.00 1,500.00	683,275 4,099,650 <b>21,218,596</b> Sub-Total	REMARKS
ddition Contingency DDITION SUB-TOTAL  OTAL BUILDING COSTS  UILDING DEMOLITION COSTS  emolish Modular classroom structure emove associated utilities te Restoration  ub-total uilding Demolition Contingency UILDING DEMOLITION SUB-TOTAL	Quantity	ea ea	20%  Cost / Unit 15,000.00 4,000.00 1,500.00	683,275 4,099,650 <b>21,218,596</b> Sub-Total - - - -	REMARKS
ddition Contingency DDITION SUB-TOTAL  OTAL BUILDING COSTS  unclined by the continue of the co	Quantity	ea ea	20%  Cost / Unit 15,000.00 4,000.00 1,500.00	683,275 4,099,650 <b>21,218,596</b> Sub-Total - - - -	REMARKS
ddition Contingency DDITION SUB-TOTAL  OTAL BUILDING COSTS  UILDING DEMOLITION COSTS  emolish Modular classroom structure emove associated utilities ite Restoration  ub-total uilding Demolition Contingency UILDING DEMOLITION SUB-TOTAL  OTAL BUILDING DEMOLITION COSTS		ea ea ea	20%  Cost / Unit 15,000.00 4,000.00 1,500.00	683,275 4,099,650 21,218,596 Sub-Total	REMARKS
Addition Contingency DDITION SUB-TOTAL  OTAL BUILDING COSTS  UILLDING DEMOLITION COSTS  Demolish Modular classroom structure DEMOLITION COSTS  DEMOLITION COSTS  UILDING DEMOLITION COSTS  UILDING DEMOLITION SUB-TOTAL  OTAL BUILDING DEMOLITION COSTS  UITE WORK COSTS  TIE WORK COSTS	Quantity	ea ea ea	20%  Cost / Unit 15,000.00 4,000.00 1,500.00	683,275 4,099,650 <b>21,218,596</b> Sub-Total - - - -	
ddition Contingency DDITION SUB-TOTAL  OTAL BUILDING COSTS  unclined bemolition COSTS  emolish Modular classroom structure emove associated utilities ite Restoration  ub-total uilding Demolition Contingency UILDING DEMOLITION SUB-TOTAL  OTAL BUILDING DEMOLITION COSTS  ITE WORK COSTS  ITE WORK COSTS  ITE ACQUISITION Ite Purchase w/ residential building	Quantity 0	ea ea ea Unit	20%    Cost / Unit	683,275 4,099,650 21,218,596 Sub-Total - - - - - - - - - - - - - - - - - - -	
ddition Contingency DDITION SUB-TOTAL  DTAL BUILDING COSTS  UILDING DEMOLITION COSTS  emolish Modular classroom structure emove associated utilities te Restoration  ub-total uilding Demolition Contingency UILDING DEMOLITION SUB-TOTAL DTAL BUILDING DEMOLITION COSTS  TE WORK COSTS  TE ACQUISTION te Purchase w/ residential building te Purchase w/ residential building	Quantity 0	ea ea ea Unit ea ea	20%  Cost / Unit 15,000.00 4,000.00 1,500.00  20%  Cost / Unit 75,000.00	683,275 4,099,650 21,218,596 Sub-Total Sub-Total	
ddition Contingency DDITION SUB-TOTAL  DTAL BUILDING COSTS  UILDING DEMOLITION COSTS  emolish Modular classroom structure emove associated utilities te Restoration  ub-total uilding Demolition Contingency UILDING DEMOLITION SUB-TOTAL DTAL BUILDING DEMOLITION COSTS  TE WORK COSTS  TE ACQUISTION te Purchase w/ residential building te Purchase w/ residential building	Quantity 0	ea ea ea Unit	20%    Cost / Unit	683,275 4,099,650 21,218,596 Sub-Total - - - - - - - - - - - - - - - - - - -	
ddition Contingency DDITION SUB-TOTAL  DTAL BUILDING COSTS  emolish Modular classroom structure emove associated utilities te Restoration  uib-total uilding Demolition Contingency UILDING DEMOLITION SUB-TOTAL  DTAL BUILDING DEMOLITION SUB-TOTAL  DTAL BUILDING DEMOLITION COSTS  TE WORK COSTS  TE ACQUISITION te Purchase w/ residential building te Purchase - vacant lot te Demo & Site Prep	Quantity 0	ea ea ea Unit ea ea	20%  Cost / Unit 15,000.00 4,000.00 1,500.00  20%  Cost / Unit 75,000.00	683,275 4,099,650 21,218,596 Sub-Total - - - - - - - - - - - - - - - - - - -	
ddition Contingency DDITION SUB-TOTAL  OTAL BUILDING COSTS  UILDING DEMOLITION COSTS  emolish Modular classroom structure emove associated utilities the Restoration  ub-total uilding Demolition Contingency UILDING DEMOLITION SUB-TOTAL  OTAL BUILDING DEMOLITION COSTS  ITE WORK COSTS  ITE WORK COSTS  ITE ACQUISITION the Purchase w/ residential building the Purchase - vacant lot the Demo & Site Prep  ub-total	Quantity 0	ea ea ea Unit ea ea	20%  Cost / Unit 15,000.00 4,000.00 1,500.00  20%  Cost / Unit 75,000.00 130,000.00	683,275 4,099,650 21,218,596 Sub-Total	
ddition Contingency DDITION SUB-TOTAL  DTAL BUILDING COSTS  UILDING DEMOLITION COSTS  emolish Modular classroom structure emove associated utilities te Restoration  ub-total uilding Demolition Contingency UILDING DEMOLITION SUB-TOTAL  DTAL BUILDING DEMOLITION COSTS  TE WORK COSTS  TE WORK COSTS  TE ACQUISITION te Purchase w/ residential building te Purchase w/ residential building te Demo & Site Prep  ub-total  ub-total	Quantity 0	ea ea ea Unit ea ea	20%  Cost / Unit 15,000.00 4,000.00 1,500.00  20%  Cost / Unit 75,000.00	683,275 4,099,650 21,218,596  Sub-Total	
ddition Contingency DDITION SUB-TOTAL  OTAL BUILDING COSTS  UILDING DEMOLITION COSTS  emolish Modular classroom structure  emove associated utilities  ite Restoration  ub-total  uilding Demolition Contingency  UILDING DEMOLITION SUB-TOTAL  OTAL BUILDING DEMOLITION COSTS  ITE WORK COSTS  ITE WORK COSTS  ITE ACQUISITION  ite Purchase w/ residential building  ite Purchase - vacant lot  ite Demo & Site Prep  ub-total  ub-total  uite Acquisition Contingency  ITE ACQUISITION SUB-TOTAL	Quantity 0 2 0.5	ea ea ea Unit ea ea	20%  Cost / Unit 15,000.00 4,000.00 1,500.00  20%  Cost / Unit 75,000.00 130,000.00	683,275 4,099,650 21,218,596  Sub-Total	REMARKS
ddition Contingency DDITION SUB-TOTAL  OTAL BUILDING COSTS  UILLING DEMOLITION COSTS  emolish Modular classroom structure  emove associated utilities  tie Restoration  ub-total  uilding Demolition Contingency  UILLING DEMOLITION SUB-TOTAL  OTAL BUILDING DEMOLITION COSTS  ITE WORK COSTS  TE ACQUISITION  te Purchase w/ residential building  te Purchase - vacant lot  te Demo & Site Prep  ub-total  ub-total  ub-total  te Acquisition Contingency  TE ACQUISITION SUB-TOTAL	Quantity 0	ea ea ea Unit ea ea	20%  Cost / Unit 15,000.00 4,000.00 1,500.00  20%  Cost / Unit 75,000.00 130,000.00	683,275 4,099,650 21,218,596  Sub-Total	
ddition Contingency DDITION SUB-TOTAL  OTAL BUILDING COSTS  UILDING DEMOLITION COSTS  emolish Modular classroom structure emove associated utilities the Restoration  ub-total uilding Demolition Contingency UILDING DEMOLITION SUB-TOTAL  OTAL BUILDING DEMOLITION COSTS  ITE WORK COSTS  ITE WORK COSTS  ITE ACQUISITION the Purchase w/ residential building the Purchase - vacant lot the Demo & Site Prep  ub-total the Acquisition Contingency ITE ACQUISITION SUB-TOTAL  TE ACQUISITION SUB-TOTAL  TE ACQUISITION SUB-TOTAL	Quantity  0 2 0.5	ea ea ea Unit ea ea acre	20%  Cost / Unit  15,000.00  4,000.00  1,500.00  20%  Cost / Unit  75,000.00  130,000.00  20%  Cost / Unit	683,275 4,099,650 21,218,596  Sub-Total	REMARKS
ddition Contingency DDITION SUB-TOTAL  DTAL BUILDING COSTS  Benoish Modular classroom structure emove associated utilities the Restoration  Jub-total Juliding Demolition Contingency JULIDING DEMOLITION SUB-TOTAL DTAL BUILDING DEMOLITION SUB-TOTAL DTAL BUILDING DEMOLITION COSTS  TE WORK COSTS  TE ACQUISTION  The Purchase W/ residential building The Purchase w/ residential buildin	Quantity  0 2 0.5  Quantity  1	ea ea ea Unit ea ea acre Unit LS	20%  Cost / Unit 15,000.00 4,000.00 1,500.00  20%  Cost / Unit 75,000.00 130,000.00  20%  Cost / Unit 190,000	683,275 4,099,650 21,218,596  Sub-Total	REMARKS
ddition Contingency DDITION SUB-TOTAL  OTAL BUILDING COSTS  UILLING DEMOLITION COSTS  emolish Modular classroom structure  emove associated utilities  tie Restoration  ub-total  uilding Demolition Contingency  UILLDING DEMOLITION SUB-TOTAL  OTAL BUILDING DEMOLITION COSTS  ITE WORK COSTS  TE ACQUISITION  te Purchase - vacant lot  te Demo & Site Prep  ub-total  ub-total  ute Acquisition Contingency  TE ACQUISITION SUB-TOTAL  TE WORK COSTS	Quantity 0 2 0.5  Quantity	ea ea ea  Unit ea ea acre  Unit LS LS	20%    Cost / Unit	683,275 4,099,650 21,218,596  Sub-Total	REMARKS
ddition Contingency DDITION SUB-TOTAL  OTAL BUILDING COSTS  UILLING DEMOLITION COSTS  emolish Modular classroom structure  emove associated utilities  tie Restoration  ub-total  uilding Demolition Contingency  UILLDING DEMOLITION SUB-TOTAL  OTAL BUILDING DEMOLITION COSTS  ITE WORK COSTS  TE ACQUISITION  te Purchase - vacant lot  te Demo & Site Prep  ub-total  ub-total  ute Acquisition Contingency  TE ACQUISITION SUB-TOTAL  TE WORK COSTS	Quantity 0 2 0.5  Quantity	ea ea ea Unit ea ea acre Unit LS	20%  Cost / Unit 15,000.00 4,000.00 1,500.00  20%  Cost / Unit 75,000.00 130,000.00  20%  Cost / Unit 190,000	683,275 4,099,650 21,218,596  Sub-Total	REMARKS
ddition Contingency DDITION SUB-TOTAL  OTAL BUILDING COSTS  UILDING DEMOLITION COSTS  emolish Modular classroom structure emove associated utilities the Restoration  ub-total uilding Demolition Contingency UILDING DEMOLITION SUB-TOTAL  OTAL BUILDING DEMOLITION SUB-TOTAL  OTAL BUILDING DEMOLITION COSTS  ITE WORK COSTS  ITE WORK COSTS  ITE PURCHASE - vacant lot the Purchase - vacant lot the Demo & Site Prep  ub-total the Acquisition Contingency ITE ACQUISITION THE ACQUISITION THE ACQUISITION THE PURCHASE - Vacant lot THE WORK SUB-TOTAL TE WORK THE WORK SUB-TOTAL THE THE WORK	Quantity 0 2 0.5  Quantity	ea ea ea  Unit ea ea acre  Unit LS LS	20%    Cost / Unit	683,275 4,099,650 21,218,596  Sub-Total	REMARKS
ddition Contingency DDITION SUB-TOTAL  OTAL BUILDING COSTS  UILDING DEMOLITION COSTS emolish Modular classroom structure emove associated utilities the Restoration  ub-total uilding Demolition Contingency UILDING DEMOLITION SUB-TOTAL  OTAL BUILDING DEMOLITION COSTS  ITE WORK COSTS  TE ACQUISITION the Purchase - vacant lot the Demo & Site Prep  ub-total  ub-total  ub-total  the Acquisition Contingency UITE ACQUISITION SUB-TOTAL  TE WORK across - vacant lot the Demo & Site Prep  ub-total  ub-total  the Acquisition Contingency ITE ACQUISITION SUB-TOTAL  TE WORK Across - vacant lot the Acquisition Contingency ITE ACQUISITION SUB-TOTAL  TE WORK Arking Area Rehabilitation arking Area Expansion the Work Allowance  ub-total	Quantity 0 2 0.5  Quantity	ea ea ea  Unit ea ea acre  Unit LS LS	20%    Cost / Unit   15,000.00   4,000.00   1,500.00     20%    Cost / Unit   75,000.00   130,000.00   130,000.00   300,000	683,275 4,099,650 21,218,596  Sub-Total	REMARKS
ddition Contingency DDITION SUB-TOTAL  OTAL BUILDING COSTS  unclined bemoulting classroom structure emove associated utilities ite Restoration  ub-total uilding Demolition Contingency UILDING DEMOLITION SUB-TOTAL  OTAL BUILDING DEMOLITION SUB-TOTAL  OTAL BUILDING DEMOLITION COSTS  ITE WORK COSTS  ITE WORK COSTS  ITE ACQUISITION  Ite Purchase w/ residential building ite Purchase w/ residential building ite Demo & Site Prep  ub-total ite Acquisition Contingency ITE ACQUISITION SUB-TOTAL ITE WORK  arking Area Rehabilitation arking Area Expansion ite Work Allowance  ub-total ite Work Allowance	Quantity 0 2 0.5  Quantity	ea ea ea  Unit ea ea acre  Unit LS LS	20%    Cost / Unit	683,275 4,099,650 21,218,596  Sub-Total	REMARKS
Addition Contingency DDITION SUB-TOTAL  OTAL BUILDING COSTS  IUILDING DEMOLITION COSTS  IDEMOLITION SUB-TOTAL  OTAL BUILDING DEMOLITION COSTS  IDEMOLITION SUB-TOTAL  OTAL BUILDING DEMOLITION COSTS  ITE WORK COSTS  ITE WORK COSTS  ITE CACQUISITION  Ite Purchase w/ residential building  Ite Purchase v/ residential building  Ite Demo & Site Prep  Ub-total  Ub-total  Ub-total  IDEMOLITION SUB-TOTAL	Quantity 0 2 0.5  Quantity	ea ea ea  Unit ea ea acre  Unit LS LS	20%    Cost / Unit   15,000.00   4,000.00   1,500.00     20%    Cost / Unit   75,000.00   130,000.00   130,000.00   300,000	683,275 4,099,650 21,218,596  Sub-Total	REMARKS

SUB-TOTAL BUILDING + BUILDING DEMO + SITE WORK SOFT COSTS FURNITURE & EQUIPMENT ALLOWANCE 22,424,596 4,484,919 1,080,000

GRAND TOTAL 27,989,515

145

### **Proposed Addition & Reconstruction**

The key objective is to modernize School Building No. 6 by replacing building systems that have reached the end of their useful life in coordination with additions and alterations to accommodate a 3 Strand Pre-K through 6th program for the relocation of School 22. This project includes the elimination of modular classrooms.

### **Major Scope Line Items:**

•	New addition	\$ 3,864,000
	(Remove modular classrooms and construct 14,865 sf addition)	
•	Infrastructure modernization and alterations	\$ 16,376,000
	(Window replacement, roof replacement, masonry rehab, haz-mat abatement,	
	Interior Alterations, M/E/P rehab, technology upgrades)	
•	Site Improvements	\$ 850,000
	(Reconstruct parking, drop off, sidewalks and playfields)	
•	Furniture and Equipment	\$ 1,150,000
	(Kitchen equipment, cafeteria, library, office and classroom furniture)	
•	Soft Costs	\$ 4,400,000
	(A/E fees, CM fees, surveys, testing, legal, administrative and program costs)	

#### TOTAL PROBABLE CONSTRUCTION BUDGET


\$ 27,000,000

			CAPACI	TY CALCULATION	١				Page	1 of
School District / E	POCES.	Rochester City	Cchool Distr	ict				Date 3/8	/2016	
Project Control N		Rochester City	/ SCHOOL DIST	ict			-	Project Mana		
Building		rskjold School N	0. 6			Project Type				Alt x
Grade Levels	Pre K - 6	,		Site Size		Usable Acres		Site Variance	Yes	No
District Aid Ratio						_			L	
Architect / Engine	eer	SWBR Archite	cts				Phone #	585-232	2-8300	
SD / BOCES Contr							Phone #			
			U Summary		Existing	7		Projected Enr		
		Gr	ades PI	( 6		GUT REHAB	817	Gr. to	5 yrs	=
		22	ecial Ed			-	60			
		Sβ	eciai Eu			_	60	Ш	Ш	
Calculation of Bui	ilding Aid Usir	ng Cost Intex for					Monroe Co	untv		
Regional Cost Fac	-	0					1.0			
o .						Dec-15				
Gr.		Exi	isting Elemen	tary BAU X		11,252	Building Cos	st Index		
Gr.		Exi	isting Second	ary BAU X			Building Cos			
		Exi	isting Special	Education BAU	X	33,756	Building Cos	st Index		
	Subtotal Co	ntract Allowance	for Alteration	ns						
Gr.		T Evi	isting Elemen	tan, BALL V		2.250	Incidental C	act Inday		
Gr.	-		isting Second			2,230	Incidental C			
			-	Education BAU	X	8,439	Incidental C			
			В сресси			3,100	]			
	Subtotal Inc	idental Allowanc	e for Alteration	ons						
	Total Cost A	llowance for Alte	erations							
PK - 6 Gr.	81	Ne	w Elementar	v BAU X		11.252	Building Cos	st Index		9,192,88
Gr.			w Secondary				Building Cos			-,,
	6			ucation BAU X		33,756	Building Cos			2,025,36
		_					•			
	Subtotal Co	ntract Allowance	for New Spa	ce		GUT REHAB				11,218,24
PK - 6 Gr.	81	I7 Ne	w Elementar	y BAU X		2,250	Incidental C	ost Index		1,838,25
Gr.		Ne	w Secondary	BAU X			Incidental C	ost Index		
<u> </u>	6	Ne Ne	w Special Edi	ucation BAU X		8,439	Incidental C	ost Index		506,34
	Subtotal Inc	idental Allowanc	e for New Spa	ace		GUT REHAB				2,344,59
	Total Cost A	llowance for Nev	v Space			GUT REHAB				13,562,83
		Ne	w G	UT REHAB			<u>_</u>	Existing		
	Estimate		owance	over (under)	_	Estimate		Allowance	over	(under)
Construction	21,169,20		1,218,244	(9,950,956	•					
ncidental	6,403,80		2,344,590	(4,059,210	_					
Total	27,573,00	0 13	3,562,834	(14,010,166	)					
							Total MCA			13,562,83
Preliminary Local	Cost (ie: assu	mes current 98%	6 Building Aid	Ratio)	<del>-</del>		<del></del>			14,281,42

# DAG HAMMARSKJOLD SCHOOL NO.6

		CAPACITY C	ALCULATION		Page 2 of 3
School District / BO Building		ochester City So skjold School N			
Existing Elementa	ry Spaces:				
llan av	No. of	Size	Maximum		Compoitu
<u>Use or</u> <u>Subject</u>	Rooms	(Sq.Ft.)	<u>Calculation</u>		Capacity <u>Calculated</u>
Pre-K to 6th over	18	>770	28.5 Sq.Ft. =		486
550 Sq.Ft.)			27 max.		
			Grand	Total - Existing:	486
New Elementary S	paces:		Grand	Total - Existing.	400
Use or Subject	No. of Rooms	Size (Sq.Ft.)	Maximum Calculation	Minimum <u>Sq.Ft.</u>	Capacity Calculated
Pre-K to 6th (minimum 900 Sq.Ft.) Pre-K & K;		<u> </u>	28.5 Sq 27 m		
770 Sq.Ft., Gr. 1 - 6	14	821			378
<i>57.</i> 1 <i>6</i>	1	820			27
	Tota	al - New Space	s (without "Other Spa	nces, if needed")	405
Other Spaces, if no	eeded:				
Auditorium	Multi	5170	70 Sq.Ft. max. 60	<u>4,200</u>	60
Cafeteria <u>or</u> Gym	Café	2599	70 Sq.Ft., max. 27	<u>1,872</u>	27
Teachers' Conf. Room	Lounge	662	70 Sq.Ft., max. 11	<u>770</u>	9
Library	Library	1456	70 Sq.Ft., max. 27	<u>1,900</u>	20
			Total - Other Sp	aces, if needed:	116
	Grand	d Total - New S	paces <u>plus</u> Other Sp	aces, if needed:	521

	CA	PACITY CALCULATION		Page 3 of 3
School District / B		ester City School Distric	rt	
Building	Dag Hammarskjo	old School No. 6		
Special Education	on Classrooms			
Existing Spaces	:			
Teacher-				
Student <u>Ratio</u>	No. of <u>Rooms</u>	Size (Sq.Ft.)		Capacity <u>Calculated</u>
15:1	1	868		15 15
		780		15
12:1				
12:1:1				
12:1+3:1 8:1:1				
6:1				
		Total Exist	ing - Special Education	30
New Spaces:				
Teacher- Student <u>Ratio</u>	No. of <u>Rooms</u>	Size (Sq.Ft.)	Minimum <u>Size</u>	Capacity <u>Calculated</u>
15:1	2	821	770 Sq.Ft.	30
12:1			770 Sq.Ft.	
12:1:1			770 Sq.Ft.	
12:1+3:1			900 Sq.Ft.	
8:1:1			550 Sq.Ft.	
6:1	1	465	450 Sq.Ft.	6
		Total N		



REHABILITATION	Quantity	Unit	Cost / Unit	Sub-Total	REMARKS
Infrastructure - Exterior Envelope					
Roofing - remove and replace (assume asbestos	38042	sf	36	1,378,071	
Roofing - resurfacing		sf	12	-	includes removing gravel, new flashing
Exterior Windows				-	
Exterior Windows - Aluminum	1	ls	850,000	850,000	with screens (Add 20% for anodized)
Exterior Windows - Historic Aluminum w/ Dual Glazed	ı	sf	41	-	with screens (Add 20% for anodized)
Exterior Doors				-	
FRP doors and Aluminum frames - 6'x7'	6	ea	6,700	40,200	includes hardware(Add 20% for anodized)
Aluminum - Exterior Doors with transom 6' x 7' w/ 3' transom	6	ea	8,000	48,000	includes hardware(Add 20% for anodized)
Exterior Walls - Masonry rehabilitation (Minor / Moderate / Severe	65,977	sf	5	329,885	
Louver & Grille Replacemen	360	sf	50	18,000	
Exterior - other				-	
Exterior - masonry cleaning, Brick, Stone	30000	SQ	3.00	90,000	SureKlean
Exterior - chemica	I	sf	4.00	-	
Man Lif	25	per/day	700.00	17,500	
nterior Alterations					
Ligh	15128	sf	20.00	302,560	
Moderate	30339	sf	50.00	1,516,950	
Heavy	14455	sf	70.00	1,011,850	
Structura	761	sf	110.00	83,710	
Structural reconstruction work - Other		sf	40	-	
Warming Kitchen Modernization (excl MEP & equip)	1	LS	95,000	95,000	
Premium to provide terrazzo flooring at corridor	2500	sf	42	105,000	2nd floor corridor
Stage Rigging & Curtains - Elementary School		LS	115,000	115,000	
Elevator Rehabilitation	1	LS	115,000	115,000	
nfrastructure - Asbestos Abatement	1	LS	527,816	527,816	
nfrastructure - Plumbing	1	LS	434,357	434,357	6.5
nfrastructure - HVAC	1	LS	2,606,138	2,606,138	39.5
nfrastructure - Electrical		LS	1,344,788	1,344,788	20.:
nfrastructure - Technology IT	1	LS	231,657	231,657	
Sub-total				11,261,481	
Rehabilitation Contingency			20%	2,252,296	
REHABILITATION SUB-TOTAL				13,513,777	204.8
ADDITION COSTS	Quantity	Unit	Cost / Unit	Sub-Total	REMARKS
Kitchen Addition		sf	500.00	-	
Classroom Addition	20,514	sf	260.00	5,333,640	
mpacts to existing building due to addition	1	LS	350,000.00	350,000	
<u> </u>					
Sub-total				5,683,640	
Addition Contingency			20%	1,136,728	
ADDITION SUB-TOTAL				6,820,368	
TOTAL BUILDING COSTS				20,334,145	
NULL DINC DEMOLITION COSTS	0	11-24	C-+ /11-2	Cb. Takal	DENANDIC
BUILDING DEMOLITION COSTS	Quantity	Unit	Cost / Unit	Sub-Total	REMARKS

BUILDING DEMOLITION COSTS	Quantity	Unit	Cost / Unit	Sub-Total	REMARKS
Demolish Modular classroom structure		1 ea	15,000.00	15,000	
Remove associated utilities		1 ea	4,000.00	4,000	
Site Restoration		1 ea	1,500.00	1,500	
Sub-total				20,500	
Building Demolition Contingency			20%	4,100.00	
BUILDING DEMOLITION SUB-TOTAL				24,600	
TOTAL BUILDING DEMOLITION COSTS				24 600	

SITE ACQUISITION	Quantity	Unit	Cost / Unit	Sub-Total	REMARKS
Site Purchase w/ residential building	0	ea		-	
Site Purchase - vacant lot	0	ea		-	
Site Demo & Site Prep	0	acre	130,000.00	-	
Sub-total				-	
Site Acquisition Contingency			20%	0	
SITE ACQUISITION SUB-TOTAL				-	
SITE WORK	Quantity	Unit	Cost / Unit	Sub-Total	REMARKS
Parking Area Rehabilitation	48000	sf	6	288,000	
Parking Area Expansion		SY		-	
Demolish Playground		EA	10,000	-	
Replace playground resilient surface	8100	sf	16	129,600	
Sidewalk Rehabilitation	5800	sf	8	46,400	
New Sidewalks		sf	5	-	
Playfield Rehabilitation		LS	150,000	-	
Replace perimeter chain link fence		lf	47	-	12' high w/ fabric
Sitework Allowance	1	ls	250,000	250,000	
Sub-total				714,000	
Site Work Contingency			20%	142800	
SITE WORK SUB-TOTAL				856,800	

FURNITURE & EQUIPMENT ALLOWANCE	Quantity	Unit	Cost / Unit	Sub-Total	REMARKS
Furniture	1	LS	800,000	800,000	
Kitchen Equipment	1	LS	200,000	200,000	
Sub-total				1,000,000	
Furniture & Equipment Contingency			20%	200,000	
FURNITURE & EQUIPMENT SUB-TOTAL				1,200,000	

SUB-TOTAL BUILDING + BUILDING DEMO + SITE WORK
21,215,545
20%
4,243,109
FURNITURE & EQUIPMENT ALLOWANCE
21,210,545
1,200,000

149 GRAND TOTAL 26,658,654

## VIRGIL I. GRISSOM SCHOOL NO.7

### **Proposed Addition & Reconstruction**

The key objective is to modernize School Building No. 7 by replacing building systems that have reached the end of their useful life in coordination with additions and alterations to accommodate a 3 Strand Pre-K through 6th program. This project includes the elimination of spray on asbestos containing fire-proofing and modular classrooms.

### **Major Scope Line Items:**

•	New addition	\$	2,841,300
	(Remove modular classrooms and construct 10,930 sf addition)	Φ.	15 00 4 000
•	Infrastructure modernization and alterations	\$ 1	15,034,000
	(Window replacement, roof replacement, masonry rehab, haz-mat abatement,		
	Interior Alterations, M/E/P rehab, technology upgrades) Site Improvements	\$	1,000,000
	(Reconstruct parking, drop off, sidewalks and playfields)	Ψ	1,000,000
•	Furniture and Equipment	\$	1,000,000
	(Kitchen equipment, cafeteria, library, office and classroom furniture)		
•	Soft Costs	\$	3,780,000
	(A/E fees, CM fees, surveys, testing, legal, administrative and program costs)		

#### TOTAL PROBABLE CONSTRUCTION BUDGET

\$ 24,000,000

			CAPACIT	Y CALCULATIO	N				Page 1	of 3
School District / E	BOCES	Rocheste	r City School Distric	ct			Date	3/8/	/2016	
Project Control N	lumber						Proj	ect Manag	er	
Building	Virgil I. Griss	som School N	No. 7			_ ′ ′ ′ ′	New Building	Х	Add/Alt	
Grade Levels	Pre K - 6			Site Size		Usable Acres	Site	Variance	Yes	No
District Aid Ratio Architect / Engine		SWBR Ard	hitects				Phone #	585-232-	-8300	
SD / BOCES Contr		0115117111					Phone #	503 232		
			BAU Summary		Existing		New Proj	ected Enro	ollment	
			Grades PK	6		GUT REHAB	798 Gr.	to	5 yrs =	
				1   1						
			Special Ed			]	75			
Calculation of Bui	ilding Aid Usir	ng Cost Intex	for				Monroe County			
Regional Cost Fac	•	J					1.0	_		
_						Dec-15				
Gr.			Existing Element	•		11,252	Building Cost In			
Gr.			Existing Seconda				Building Cost In			
			Existing Special E	ducation BAU	X	33,756	Building Cost In	dex		
	Subtotal Co.	atract Allow	ance for Alteration							
	Subtotal Co	ntract Allow	ance for Afteration	5						
Gr.		_	Existing Element	arv BAU X		2.250	Incidental Cost	Index		
Gr.			Existing Seconda			2,230	Incidental Cost			
			Existing Special E		X	8,439	Incidental Cost			
	Cultantal Inc	:-!								
	Subtotal inc	identai Allov	vance for Alteratio	ns						
	Total Cost A	llowance for	Alterations							
PK - 6 Gr.	79	98	New Elementary	BAU X		11.252	Building Cost In	dex		8,979,096
Gr.			New Secondary I			, -	Building Cost In			-,,
		75	New Special Edu			33,756	_			2,531,700
		<del></del>					_			
	Subtotal Co	ntract Allow	ance for New Space	е		GUT REHAB			1	1,510,796
PK - 6 Gr.	79	98	New Elementary	BAU X		2,250	Incidental Cost	Index		1,795,500
Gr.			New Secondary I	BAU X			Incidental Cost	Index		
		75	New Special Edu	cation BAU X		8,439	Incidental Cost	Index		632,925
	Subtotal Inc	idental Allov	vance for New Spa	ce		GUT REHAB				2,428,425
	Total Cost A	llowance for	· New Space			GUT REHAB			1:	3,939,221
									,	
			New GU	IT REHAB			Exist			
	Estimate	_	Allowance	over (under)	_	Estimate	Al	lowance	over (u	nder)
Construction	17,875,30		11,510,796	(6,364,504						
Incidental	5,769,40		2,428,425	(3,340,975	=					
Total	23,644,70	0	13,939,221	(9,705,479	))					
							Total MCA		1:	3,939,221
							TOTAL IVICA		1.	2,335,441
5 1: :	10		OOO/ Duilding Aid I	- · · ·						0.004.363

# VIRGIL I. GRISSOM SCHOOL NO.7

		CAPACITY CA	ALCULATION		Page 2 of 3
School District / BOCE Building		ochester City So om School No. 7			
Existing Elementary	Spaces:				
Use or Subject	No. of Rooms	Size (Sq.Ft.)	Maximum Calculation		Capacity Calculated
Pre-K to 6th over	22	>770	28.5 Sq.Ft. =		594
550 Sq.Ft.)			27 max.		
New Flowerten Con			Grand	Total - Existing:	594
New Elementary Spa					
Use or Subject	No. of Rooms	Size (Sq.Ft.)	Maximum <u>Calculation</u>	Minimum <u>Sq.Ft.</u>	Capacity <u>Calculated</u>
Pre-K to 6th (minimum 900 Sq.Ft.) Pre-K & K; 770 Sq.Ft.,			28.5 Sc 27 m		
Gr. 1 - 6	1	820 845			54 27
	Tota	al - New Space	s (without "Other Spa	aces, if needed")	81
Other Spaces, if need	ded:				
Auditorium	Multi	5419	70 Sq.Ft. max. 60	4,200	60
Cafeteria <u>or</u> Gym	Gym	4857	70 Sq.Ft., max. 27	<u>1,872</u>	27
Teachers' Conf. Room	Lounge	659	70 Sq.Ft., max. 11	<u>770</u>	9
Library	Library	2210	70 Sq.Ft., max. 27	<u>1,900</u>	27
			Total - Other Sp	aces, if needed:	123
	Grand	d Total - New S	paces <u>plus</u> Other Sp	aces, if needed:	204

	CA	APACITY CALCULATION		Page 3 of 3
School District /		ester City School Distric	t	
Building	Virgil I. Grissom	School No. 7		
Special Educati	ion Classrooms			
Existing Spaces	s:			
Teacher- Student	No. of	Size		Capacity
Ratio	Rooms	(Sq.Ft.)		Calculate
15:1	1	740		15
	1	852		15
40:4				
12:1 12:1:1				
12:1+3:1				
8:1:1				
6:1				
		Total Exist	ing - Special Education	30
New Spaces:				
Teacher-				
Student <u>Ratio</u>	No. of <u>Rooms</u>	Size (Sq.Ft.)	Minimum <u>Size</u>	Capacity <u>Calculate</u>
15:1	1	790	770 Sq.Ft.	15
	1	845		15
	1	968		15
12:1			770 Sq.Ft.	
12:1:1			770 Sq.Ft.	
12:1+3:1			900 Sq.Ft.	
8:1:1			550 Sq.Ft.	
			550 Sq.Ft. 450 Sq.Ft.	



EHABILITATION	Quantity	Unit	Cost / Unit	Sub-Total	REMARKS
frastructure - Exterior Envelope	,		,		
Roofing - remove and replace (assume asbestos	29397	sf	36	1,064,906	
Roofing - resurfacing	0	sf	12	-	includes removing gravel, new flashing
xterior Windows				-	
Exterior Windows - Aluminum	6485	sf	50	324,250	with screens
Provide security screen:	1782	sf	29	51,678	
xterior Doors				-	
FRP doors and Aluminum frames - 6'x7'	6	ea	8,040	48,240	includes hardware
FRP doors and aluminum frames - 3'x7'	2	ea	4,485	8,970	incluudes hardware(Add 20% for anodized)
Exterior Walls - Masonry rehabilitation (Minor / Moderate / Severe	68,202	sf	3	170,505	
Exterior Parapets - Masonry rehabilitation (Minor / Moderate / Severe	0	sf		-	
Chimney - Demolish & Lower	0	LS	50,000	-	
Exterior Steps Rehabilitation	1	LS	6,000	6,000	
Skylight Replacement		sf	100	-	
Sloped glazing system		sf	72	-	
Louver & Grille Replacement		sf	50	-	with HVAC
xterior - other				-	
Exterior - masonry cleaning, Brick, Stone	10000	sf	3.00	30,000	SureKlean
Man Lif	10	per/day	700.00	7,000	
nterior Alterations					
Light	18902	sf	20.00	378,040	
Moderate	7104	sf	50.00	355,180	
Heav	33818	sf	70.00	2,367,288	
Structura	2307	sf	110.00	253,770	
tage Rigging & Curtains - Elementary School	1	LS	250,000	250,000	
evator Rehabilitation	1	LS	115,000	115,000	
frastructure - Asbestos Abatement	1	LS	1,100,000	1,100,000	
frastructure - Replace fireproofing	68,202	sf	6	409,212	
frastructure - Plumbing	1	LS	666,000	666,000	
frastructure - Sprinkler System	0	LS		-	
frastructure - HVAC	1	LS	2,757,000	2,757,000	
frastructure - Electrical	1	LS	1,133,000	1,133,000	
frastructure - Technology	1	LS	272,808	272,808	
ub-total				11,768,847	
ehabilitation Contingency			20%	2,353,769	
EHABILITATION SUB-TOTAL				14,122,617	
DDITION COSTS	Quantity	Unit	Cost / Unit	Sub-Total	REMARKS
itchen Addition		sf	500.00	-	
lassroom Addition on top of 2 story portion	9,730	sf	275.00	2,675,750	
npacts to existing building due to addition	1	LS	500,000.00	500,000	
-					
ub-total				3,175,750	
ddition Contingency			20%	635,150	
DDITION SUB-TOTAL				3,810,900	
OTAL BUILDING COSTS		•		17,933,517	
UILDING DEMOLITION COSTS	Quantity	Unit	Cost / Unit	Sub-Total	REMARKS
emolish Modular classroom structure	1	ea	15,000.00	15,000	
emove associated utilities	1	ea	4,000.00	4,000	
ite Restoration		ea	1,500.00	1,500	
ub-total				20,500	
uilding Demolition Contingency			20%		
UILDING DEMOLITION SUB-TOTAL	1			24,600	

SITE ACQUISITION	Quantity	Unit	Cost / Unit	Sub-Total	REMARKS
Site Purchase w/ residential building	0	ea		-	
Site Purchase - vacant lot	0	ea		-	
Site Demo & Site Prep	0	acre	130,000.00	-	
Sub-total				-	
Site Acquisition Contingency			20%	0	
SITE ACQUISITION SUB-TOTAL				-	
SITE WORK	Quantity	Unit	Cost / Unit	Sub-Total	REMARKS
Parking Area Rehabilitation	24170	sf	4	96,680	
Parking Area Expansion	8000	sf	6	48,000	
Demolish Playground		EA	10,000	-	
Construct playground incl/ resilient surface	1	EA	200,000	200,000	
Sidewalk Rehabilitation	4500	sf	2	9,000	
New Sidewalks	1400	sf	5	7,000	
Playfield Rehabilitation	1	LS	150,000	150,000	
Construct bus unloading area - Kislingbury	1	LS	150,000	150,000	
Replace perimeter ornamental fence	50	lf	50	2,500	
Sub-total				663,180	
Site Work Contingency			20%	132,636	
SITE WORK SUB-TOTAL				795,816	
TOTAL SITE WORK COSTS				795,816	•

FURNITURE & EQUIPMENT ALLOWANCE	Quantity	Unit	Cost / Unit	Sub-Total	REMARKS
Furniture	1	LS	800,000	800,000	
Kitchen Equipment	1	LS	150,000	150,000	
Sub-total				950,000	
Furniture & Equipment Contingency			20%	190,000	
FURNITURE & EQUIPMENT SUB-TOTAL				1,140,000	
TOTAL FURNISHED A FOLLOWING COORS				4 4 4 4 4 4 4 4 4 4 4 4 4 4 4 4 4 4 4 4	

 SUB-TOTAL BUILDING PBUILDING DEMO+SITE WORK
 18,753,933
 240.6

 SOFT COSTS
 20%
 3,750,787

 FURNITURE & EQUIPMENT ALLOWANCE
 1,140,000

GRAND TOTAL 23,644,719

## DR. WALTER COOPER ACADEMY SCHOOL NO.10

### **Proposed Addition & Reconstruction**

The key objective is to modernize School Building No. 37 by replacing building systems that have reached the end of their useful life in coordination with additions and alterations to accommodate a 2 Strand Pre-K through 6th program. This project includes the elimination of modular classrooms, and the removal and replacement of the existing wood floor and roof structure with a non-combustible floor and roof structure is also desired.

### **Major Scope Line Items:**

•	New addition	\$ 6,288,000
	(Remove modular classrooms and construct 24,200 sf addition)	
•	Infrastructure modernization and alterations	\$ 14,312,000
	(Window replacement, roof replacement, masonry rehab, haz-mat abatement,	
	Interior Alterations, M/E/P rehab, technology upgrades)	
•	Site Improvements	\$ 1,000,000
	(Reconstruct, parking, drop off, sidewalks, playground and playfields)	
•	Furniture and Equipment	\$ 1,000,000
	(Kitchen equipment, cafeteria, library, office and classroom furniture)	
•	Soft Costs	\$ 4,400,000
	(A/E fees, CM fees, surveys, testing, legal, administrative and program costs)	

#### TOTAL PROBABLE CONSTRUCTION BUDGET

\$ 27,000,000

			CAPACI	TY CALCULATION	V				Page 1	of 3
School District / B		Rocheste	r City School Distr	ict			_ Date		/2016	
Project Control N								ect Manag		
Building		. Cooper Ac	ademy School No.			_ ′ ′ ′ ′	New Building	Х	Add/A	
Grade Levels	Pre K - 6			Site Size		_Usable Acres	Site	Variance	Yes	No
District Aid Ratio Architect / Engine		SWBR Are	chitacts				Phone #	585-232	8300	
SD / BOCES Contr		3WBICAL	Lintects				Phone #	303-232	-8300	
			BAU Summary		Existing		New Proj	ected Enro	llmont	
			Grades Pl	K 6	Existing	GUT REHAB	564 Gr.	to	5 yrs =	
			diades	H H		- GOT KEITAB	304 01.		J y13 -	
			Special Ed				60			
Calculation of Bui	ilding Aid Heir	og Cost Intox	for		•		Monroe County	,		•
Regional Cost Fac	-	ig Cost ilite	101				1.0	_		
ricgional cost i ac						Dec-15	1.0			
Gr.			Existing Elemen	tary BAU X			Building Cost In	dex		
Gr.			Existing Second	•		, -	Building Cost In			
				Education BAU	Χ	33,756	Building Cost In			
	<u> </u>						_			
	Subtotal Co	ntract Allow	ance for Alteratio	ns						
Gr.		_	Existing Elemen	tany BALL V		2 250	Incidental Cost	Indov		
Gr.			Existing Second			2,230	Incidental Cost			
		-		Education BAU	X	8,439	Incidental Cost			
						3, 133		acx		
	Subtotal Inc	idental Allov	wance for Alteration	ons						
	Total Cost A	llowance fo	r Alterations							
PK - 6 Gr.	56	64	New Elementar	v BAU X		11.252	Building Cost In	dex		6,346,128
Gr.			New Secondary			11,232	Building Cost In			0,0 .0,120
	(	60	New Special Ed			33,756				2,025,360
			·							
	Subtotal Co	ntract Allow	ance for New Spa	ce		GUT REHAB				8,371,488
PK - 6 Gr.	56	64	New Elementar	y BAU X		2,250	Incidental Cost	Index		1,269,000
Gr.			New Secondary	BAU X			Incidental Cost	Index		
	(	60	New Special Ed	ucation BAU X		8,439	Incidental Cost	Index		506,340
	Subtotal Inc	idental Allov	wance for New Sp	ace		GUT REHAB				1,775,340
	Total Cost A	llowance fo	r New Space			GUT REHAB			1	0,146,828
				UT REHAB			Exis			
	Estimate		Allowance	over (under)	<del></del>	Estimate	AI	lowance	over (ι	inder)
Construction	21,138,70		8,371,488	(12,767,212						
Incidental	6,427,70	_	1,775,340	(4,652,360	=					
Total	27,566,40	0	10,146,828	(17,419,572	2)					
							Total MCA		1	0,146,828
							I JULIA IVICA			0,140,020
Darlinging and Level	C+ /:		. 000/ D:ldi a. A:d	D-+:-\						7 (22 500

# DR. WALTER COOPER ACADEMY SCHOOL NO. 10

		CAPACITY C	ALCULATION		Page 2 of 3
School District / BO	CES R	ochester City So	chool District		
Building	Dr. Walter S.	Cooper Acader	ny School No. 10		
Existing Elementa	ry Spaces:				
Use or Subject	No. of Rooms	Size (Sq.Ft.)	Maximum Calculation		Capacity <u>Calculated</u>
Pre-K to 6th over	9	>770	28.5 Sq.Ft. =		243
550 Sq.Ft.)	1	745	27 max.		26
	1	739			25
			Grand	Total - Existing:	294
New Elementary S	Spaces:				
Use or Subject	No. of Rooms	Size (Sq.Ft.)	Maximum Calculation	Minimum <u>Sq.Ft.</u>	Capacity Calculated
Pre-K to 6th (minimum			28.5 Sq 27 m		
900 Sq.Ft.) Pre-K & K; 770 Sq.Ft.,					
Gr. 1 - 6	5	820			135
Other Spaces, if n		al - New Space	s (without "Other Spa	aces, if needed")	135
Auditorium	Multi	3099	70 Sq.Ft.	4,200	44
Cafeteria <u>or</u> Gym	Gym	1872	max. 60 70 Sq.Ft., max. 27	<u>1,872</u>	54
Teachers' Conf. Room	Lounge	713	70 Sq.Ft., max. 11	<u>770</u>	10
Library	Library	2400	70 Sq.Ft., max. 27	<u>1,900</u>	27
			Total - Other Sp	aces, if needed:	135
	Grand	d Total - New S	paces <u>plus</u> Other Sp	aces, if needed:	270

	CA	PACITY CALCULATION		Page 3 of 3
School District / Building		ester City School Distric		
		pper Academy School N	0. 10	
Special Educati	on Classrooms			
Existing Spaces	s:			
Teacher- Student	No. of	Size		Capacity
Ratio	Rooms	(Sq.Ft.)		Calculated
15:1	1	777		15
	1	796		15
12:1				
12:1:1				
12:1+3:1				
8:1:1				
6:1				
		Total Exist	ing - Special Education	30
New Spaces:				
Teacher-				
Student <u>Ratio</u>	No. of <u>Rooms</u>	Size <u>(Sq.Ft.)</u>	Minimum <u>Size</u>	Capacity <u>Calculated</u>
15:1	1	819 820	770 Sq.Ft.	15 15
12:1			770 Sq.Ft.	
12:1:1			770 Sq.Ft.	
12:1+3:1			900 Sq.Ft.	
8:1:1			550 Sq.Ft.	
6:1			450 Sq.Ft.	
		Total N	ew - Special Education	30

# DR. WALTER COOPER ACADEMY SCHOOL NO.10



EHABILITATION	Quantity	Unit	Cost / Unit	Sub-Total	REMARKS
nfrastructure - Exterior Envelope	,				
Roofing - remove and replace (assume asbestos)	38000	sf	36	1,376,550	
Roofing - resurfacing		sf	12	-	includes removing gravel, new flashing
xterior Windows				-	
Exterior Windows - Historic Aluminum w/ Dual Glazed	1	ls	550,000	550,000	with screens
Replace stone window sills		lf	60	-	
xterior Doors				-	
FRP doors and Aluminum frames	1	ls	85,000	85,000	includes hardware
Exterior Walls - Masonry rehabilitation (Minor / Moderate / Severe)	47,543	sf	3	142,629	
Exterior Parapets - Masonry rehabilitation (Minor / Moderate / Severe)	900	sf	75	67,500	
Chimney - Demolish & Lower	1	LS	51,500	51,500	
Exterior Steps Rehabilitation	1	LS	15,000	15,000	
Skylight Replacement		sf	100	-	
Sloped glazing system		sf	72	-	
Louver & Grille Replacement	300	sf	50	15,000	
xterior - other				-	
Scaffold Tube Steel, 1-5 Story		sf	4.00	-	
Exterior - masonry cleaning, Brick, Stone	15000	SQ	3.00	45,000	SureKlean
Exterior - chemical		sf	4.00	-	
Man Lift	25	per/day	700.00	17,500	
nterior Alterations					
Light	2111	sf	50.00	105,550	
Moderate	0	sf	70.00	-	
Heavy	0	sf	90.00	-	
Structural	22538	sf	130.00	2,929,940	
tructural reconstruction work - Other		sf	40	-	
oundation Rehabilitation & Damproofing		sf	10	-	
Varming Kitchen Modernization (excl MEP & equip)	1	LS	125,000	125,000	
remium to provide terrazzo flooring at corridor	3000	sf	42	126,000	
tage Rigging & Curtains - Elementary School	1	LS	115,000	115,000	
levator Rehabilitation		LS	115,000	-	
nfrastructure - Asbestos Abatement	1	LS	380,344	380,344	
nfrastructure - Plumbing & Fire Protection	1	LS	186,372	186,372	
nfrastructure - HVAC	1	LS	1,118,231	1,118,231	
nfrastructure - Electrical	1	LS	559,116	559,116	
nfrastrucure - DWT	1	LS	198,797	198,797	
ub-total				8,210,029	
ehabilitation Contingency			20%	1,642,006	
EHABILITATION SUB-TOTAL				9,852,035	
DDITION COSTS	Quantity	Unit	Cost / Unit	Sub-Total	REMARKS
itchen Addition		sf	500.00	-	
lassroom Addition	39,215	sf	225.00	8,823,375	
npacts to existing building due to addition		LS	150,000.00	150,000	
	_		,	,	
ub-total				8,973,375	
ddition Contingency			20%	1794675	
DDITION SUB-TOTAL				10,768,050	
			20%		

BUILDING DEMOLITION COSTS	Quantity	Unit	Cost / Unit	Sub-Total	REMARKS
Demolish Modular classroom structure	3	ea	15,000.00	45,000	
Remove associated utilities	3	ea	4,000.00	12,000	
Site Restoration	3	ea	1,500.00	4,500	
Demolish western portion of school building	1	LS	200,000.00	200,000	
Sub-total				261,500	
Building Demolition Contingency			20%	52,300.00	
BUILDING DEMOLITION SUB-TOTAL				313,800	
TOTAL BUILDING DEMOLITION COSTS				313,800	

SITE ACQUISITION	Quantity	Unit	Cost / Unit	Sub-Total	REMARKS
Site Purchase w/ residential building	0	ea		-	
Site Purchase - vacant lot	0	ea		-	
Site Demo & Site Prep	0	acre	130,000.00	-	
Sub-total				-	
Site Acquisition Contingency			20%	0	
SITE ACQUISITION SUB-TOTAL				-	
SITE WORK	Quantity	Unit	Cost / Unit	Sub-Total	REMARKS
Parking Area Rehabilitation	1	LS	250,000	250,000	
Parking Area Expansion	1	LS	250,000	250,000	
Sitework allowance	1	LS	350,000	350,000	
Construct playground incl/ resilient surface		EA	200,000	-	
Sidewalk Rehabilitation		sf	2	-	
New Sidewalks		sf	5	-	
Playfield Rehabilitation		LS	150,000	-	
Replace perimeter chain link fence		lf	47	-	12' high w/ fabric
Sub-total				850,000	
Site Work Contingency			20%	170000	
SITE WORK SUB-TOTAL				1,020,000	

FURNITURE & EQUIPMENT ALLOWANCE	Quantity	Unit	Cost / Unit	Sub-Total	REMARKS
Furniture	1	LS	600,000	600,000	
Kitchen Equipment	1	LS	300,000	300,000	
Sub-total				900,000	
Furniture & Equipment Contingency			20%	180,000	
FURNITURE & EQUIPMENT SUB-TOTAL				1,080,000	

SUB-TOTAL BUILDING + BUILDING DEMO + SITE WORK

SOFT COSTS

1,080,000

1,080,000

GRAND TOTAL 27,424,662

### JOHN WALTON SPENCER NO.16

### **Proposed Addition & Reconstruction**

The key objective is to modernize School Building No. 16 by replacing building systems that have reached the end of their useful life in coordination with additions and alterations to accommodate a 3 Strand Pre-K through 6th program. This project includes the elimination of modular classrooms and the removal and replacement of the existing wood floor and roof structure with a non-combustible floor and roof structure, is also desired.

### **Major Scope Line Items:**

•	New addition	\$	5,079,000
•	(Remove modular classrooms and construct 14,400 sf addition) Infrastructure modernization and alterations	\$	23,274,000
	(Window replacement, roof replacement, masonry rehab, haz-mat abatement, Interior Alterations, M/E/P rehab, technology upgrades)	\$	938,000
•	Site Improvements (Reconstruct, parking, drop off, sidewalks, playground and playfields)	\$	1,380,000
•	Furniture and Equipment (Kitchen equipment, cafeteria, library, office and classroom furniture) Soft Costs	Ф	5,862,000
-	(A/E fees, CM fees, surveys, testing, legal, administrative and program costs)	φ	5,002,000

#### TOTAL PROBABLE CONSTRUCTION BUDGET

\$ 36,553,000

(ADMINISTRATIVE DECISION TO REVISE BUDGET - SEE VOLUME 1)

			CAPACI	ry calculatio	N				Page 1	L of 3
School District / E	BOCES	Rochester City Sci	nool Distri	ct			_	Date 3/8	/2016	
Project Control N							_	Project Mana		
Building		Spencer School No.	16			Project Type	New Buildi	_	Add/Al	
Grade Levels	Pre K - 6			Site Size		_Usable Acres		Site Variance	Yes	No
District Aid Ratio										
Architect / Engine		SWBR Architects					Phone # Phone #	585-232	2-8300	
SD / BOCES Contr	ract						Phone #			
		DALLS	ummary		Existing		New	Projected Enr	allmont	
		Grade		6	LAISTING	GUT REHAB	753	· · · —	5 yrs =	
		Grade	′ <u> </u>	HH		- COT METIAD	733			-
		Specia	l Ed 🗀			1	90			
		5,550				_				L
Calculation of Bui	ilding Aid Usin	g Cost Intex for					Monroe Co	ounty		
Regional Cost Fac	ctor						1.0	<u> </u>		
						Dec-15				
Gr.		Existin	g Element	ary BAU X		11,252	Building Co	st Index		
Gr.		Existin	g Seconda	ry BAU X			Building Co			
		Existir	g Special I	Education BAU	X	33,756	Building Co	st Index		
	Subtotal Con	ntract Allowance for	Alteration	ıs						
							1		-	
Gr.			_	ary BAU X		2,250	Incidental (			
Gr.				ary BAU X	V	0.420	Incidental (			
		EXISTI	g Special i	Education BAU	X	8,439	Incidental (	Lost index		
	Subtotal Inci	dental Allowance fo	r Alteratio	ons						
	Total Cost Al	llowance for Alterat	ons							
PK - 6 Gr.	75	7 No 5		. DALL V		11 252	]n:lal:	at Inday		0 473 75
PK - 6 Gr. Gr.	/5		lementary econdary			11,252	Building Co Building Co			8,472,75
G1.	9			ication BAU X		33 756	Building Co			3,038,04
		ivew 5	peciai Lac	ication bao x		33,730	Dunaing Co	ost macx		3,030,04
	Subtotal Con	ntract Allowance for	New Spac	e		GUT REHAB			1	1,510,79
PK - 6 Gr.	75	3 Now F	lementary	, BALL Y		2 250	Incidental (	Cost Index		1,694,25
Gr.	/3		econdary			2,230	Incidental (			1,034,23
	9			ication BAU X		8,439	Incidental (			759,51
						,	1			,
	Subtotal inci	dental Allowance fo	r ivew Spa	ice		GUT REHAB				2,453,76
	Total Cost Al	llowance for New Sp	ace			GUT REHAB			1	.3,964,55
		New	Gl	JT REHAB				Existing		
	Estimate	Allowa	nce	over (under)		Estimate		Allowance	over (u	ınder)
Construction	29,583,700	11,51	0,796	(18,072,904	4)		-			
Incidental	6,968,800	2,45	3,760	(4,515,040	<u>)</u>		_		_	
Total	36,552,500	13,96	4,556	(22,587,94	4)		<u> </u>			
							Total MCA		1	.3,964,55

# JOHN WALTON SPENCER SCHOOL NO.16

		CAPACI	TY CALCULATION		Page 2 of 3
School District / BO	CES R	ochester City S	chool District		
Building	<del>-</del>	Spencer Schoo			
Existing Elementa	ry Spaces:				
Use or Subject	No. of Rooms	Size (Sq.Ft.)	Maximum Calculation		Capacity Calculated
Pre-K to 6th over	18	>770	28.5 Sq.Ft. =		486
550 Sq.Ft.)	1	755	27 max.		26
	1	745			26
				Grand Total - Existing:	538
New Elementary S	paces:				
Use or Subject	No. of Rooms	Size (Sq.Ft.)	Maximum Calculation	Minimum <u>Sg.Ft.</u>	Capacity <u>Calculated</u>
Pre-K to 6th				28.5 Sq.Ft. =	
(minimum 900 Sq.Ft.)				27 max.	
Pre-K & K; 770 Sq.Ft.,					
Gr. 1 - 6	2	825			54
	2	850			54
		Total - Nev	v Spaces (without	"Other Spaces, if needed")	108
Other Spaces, if ne	eeded:				
Auditorium	Aud	3042	70 Sq.Ft.	4,200	43
Cafeteria <u>or</u>	Café	3014	max. 60 70 Sq.Ft.,	<u>1,872</u>	27
Gym			max. 27		
Teachers' Conf. Room	Lounge	732	70 Sq.Ft., max. 11	<u>770</u>	10
Library	Library	2073	70 Sq.Ft., max. 27	<u>1,900</u>	27
				Othor Change If we ded	407
				- Other Spaces, if needed:	107
		Grand Total	<ul> <li>New Spaces <u>plu</u></li> </ul>	s Other Spaces, if needed:	215

	CA	PACITY CALCULATION		Page 3 of 3
School District / I		ester City School Distric	et	
Building	John Walton Spe	ncer School No. 16		
Special Education	on Classrooms			
Existing Spaces	s:			
Teacher-				
Student <u>Ratio</u>	No. of <u>Rooms</u>	Size <u>(Sq.Ft.)</u>		Capacity <u>Calculated</u>
<u>rtatio</u>	<u>ittoomo</u>	<u>(oqii ii)</u>		<u> </u>
15:1	1	778		15
	<u>1</u>	657 760		15 15
	1	777		15
12:1				
12:1:1 12:1+3:1				
8:1:1		<del></del>		
6:1				
		Total Exist	ing - Special Education	60
New Spaces:				
Teacher-				
Student	No. of	Size		Capacity
<u>Ratio</u>	Rooms	(Sq.Ft.)	Minimum <u>Size</u>	Calculated
15:1	1	850	770 Sq.Ft.	15
	1	1066		15
12:1			770 Sq.Ft.	
12:1:1			770 Sq.Ft.	
12:1+3:1			900 Sq.Ft.	
8:1:1			550 Sq.Ft.	
6:1			450 Sq.Ft.	
		Total N	lew - Special Education	30



REHABILITATION	Quantity	Unit	Cost / Unit	Sub-Total	REMARKS
Infrastructure - Exterior Envelope					
Roofing	48725	sf	36	1,765,063	
Exterior Windows	1	LS	716,880	716,880	
Exterior Doors	1	LS	120,510	120,510	
Exterior Walls	1	LS	217,330	217,330	
Exterior Parapets	1	LS	208,060	208,060	
Chimney - Demolish & Lower	1	LS	40,376	40,376	
Exterior Steps	1	LS	104,030	104,030	
Skylight Replacement	1	LS	39,243	39,243	
Louver & Grille Replacement	1	LS	28,943	28,943	
Exterior - other	0	LS		-	
Interior Alterations					
Light	13668	sf	50.00	683,400	
Moderate	20393	sf	70.00	1,427,510	
Heavy	23584	sf	90.00	2,122,560	
Structural	See below	sf			Structural rehabilitation costs incl below
Wood Floor Structure replacement	1	LS	1,759,080	1,759,080	
Column Rehabilitation	1	LS	29,014	29,014	
Foundation Rehabilitation & Damproofing	1	LS	116,390	116,390	
Demolish Balcony	1	LS	41,200	41,200	
Kitchen Modernization (excl MEP & equip)	1	LS	97,850	97,850	
Stage Rigging & Curtains	1	LS	291,645	291,645	
Elevator Rehabilitation	1	LS	118,450	118,450	
Infrastructure - Asbestos Abatement	1	LS	515,000	515,000	
Infrastructure - Plumbing	1	LS	2,176,777	2,176,777	
Infrastructure - HVAC	1	LS	3,948,195	3,948,195	
Infrastructure - Electrical	1	LS	2,823,256	2,823,256	
Sub-total				19,390,762	
Rehabilitation Contingency			20%	-,,-	
REHABILITATION SUB-TOTAL				23,268,914	
ADDITION COSTS	Quantity	Unit	Cost / Unit	Sub-Total	REMARKS
Kitchen Addition	578		500.00	289,000	
Classroom Addition over 1 story portion	12792		275.00	3,517,800	
Structure mods for 2nd story addition	1	LS	425,390.00	425,390	
Sub-total				4,232,190	
Addition Contingency			20%	,	
ADDITION SUB-TOTAL				5,078,628	

BUILDING DEMOLITION COSTS	Quantity	Unit	Cost / Unit	Sub-Total	REMARKS
Demolish Modular classroom structure	1	LS	15,000.00	15,000	
Remove associated utilities	1	LS	4,000.00	4,000	
Site Restoration	1	LS	1,500.00	1,500	
Sub-total				20,500	
Building Demolition Contingency			20%	4,100	
BUILDING DEMOLITION SUB-TOTAL				24,600	
TOTAL BUILDING DEMOLITION COSTS				24 600	

SITE	WORK	COSTS

GRAND TOTAL - OPTION 3

SITE WORK COSTS					
SITE ACQUISITION	Quantity	Unit	Cost / Unit	Sub-Total	REMARKS
Site Purchase w/ residential building	C				
Site Purchase - vacant lot	C				
Site Demo & Site Prep	C				
Sub-total Sub-total		-		-	
Site Acquisition Contingency			20%	-	
SITE ACQUISITION SUB-TOTAL				-	
SITE WORK	Quantity	Unit	Cost / Unit	Sub-Total	REMARKS
Parking Area Rehabilitation	1	LS	230,000	230,000	
Parking Area Expansion	1	LS	145,000	145,000	
Demolish Playground	C	EA	10,300	-	Existing Playground to remain
Construct playground incl/ resilient surface	C	EA	206,000	-	Existing Playground to remain
Sidewalk Rehabilitation	1	LS	90,000	90,000	
New Sidewalks	1	LS	30,900	30,900	
Playfield Rehabilitation	1	LS	200,000	200,000	
Replace perimeter chain link fence	1	LS	86,005	86,005	
Sub-total				781,905	
Site Work Contingency			20%	156,381	
SITE WORK SUB-TOTAL				938,286	
SITE WORK SUB-TOTAL TOTAL SITE WORK COSTS				938,286 <b>938.286</b>	

FURNITURE & EQUIPMENT ALLOWANCE	Quantity	Unit	Cost / Unit	Sub-Total	REMARKS
Furniture	1	LS	800,000	800,000	
Kitchen Equipment	1	LS	350,000	350,000	
Sub-total				1,150,000	
Furniture & Equipment Contingency			20%	230,000	
FURNITURE & EQUIPMENT SUB-TOTAL				1,380,000	
·	•	•	•		

36,552,514

SUB-TOTAL BUILDING + BUILDING DEMO + SITE WORK

SOFT COSTS

20%

5,862,086

FURNITURE & EQUIPMENT ALLOWANCE

1,380,000

### **Proposed Addition & Reconstruction**

The key objective is to modernize School Building No. 30 by replacing building systems that have reached the end of their useful life in coordination with additions and alterations to accommodate a 3 Strand Pre-K through 6th program. This project includes the elimination of modular classrooms.

### **Major Scope Line Items:**

•	New addition	\$ 2,295,000
•	(Remove modular classrooms and construct 8,830 sf two story addition) Infrastructure modernization and alterations (Window replacement, roof restoration, masonry rehab, haz-mat abatement,	\$ 3,805,000
	Interior Alterations, M/E/P rehab, technology upgrades)	
•	Site Improvements	\$ 1,200,000
	(Reconstruct parking, drop off, sidewalks and playfields)	
•	Furniture and Equipment	\$ 1,150,000
	(Kitchen equipment, cafeteria, library, office and classroom furniture)	
•	Soft Costs	\$ 3,750,000
	(A/E fees, CM fees, surveys, testing, legal, administrative and program costs)	

#### TOTAL PROBABLE CONSTRUCTION BUDGET


\$ 23,000,000

			CAPAC	ITY CALCULATIO	V				Page 1	of 3
School District / B	BOCES	Rocheste	r City School Dist	rict			Date	3/8/	/2016	
Project Control N								ect Manag		
Building	Flower City	School No. 5	4			_ ′ ′ ′ ′ ′ ′ ′ ′ ′ ′ ′ ′ ′ ′ ′ ′ ′ ′ ′	New Building	Х	Add/Alt	
Grade Levels	Pre K - 6			Site Size		_Usable Acres	Site	Variance	Yes	No
District Aid Ratio Architect / Engine		SWBR Arc	chitacts				Phone #	585-232-	8300	
SD / BOCES Contr		SWERTAIN	intects				Phone #	303 232	0300	
			BAU Summary		Evicting		New Proj	ected Enro	llmont	
				К 6	Existing	GUT REHAB	770 Gr.	to	5 yrs =	
			diddes			- GOT KETIAB	770 01.	=	- 3 yı 3 -	
			Special Ed				75			
Calculation of Bui	ilding Aid Hsir	ng Cost Intex	for				Monroe County			
Regional Cost Fac	-	ig Cost intex	. 101				1.0	-		
riegional cost i de						Dec-15	2.0			
Gr.			Existing Elemen	ntary BAU X			Building Cost In	dex		
Gr.			Existing Second	lary BAU X			Building Cost In			
			Existing Specia	Education BAU	X	33,756	Building Cost In	dex		
							_			
	Subtotal Co	ntract Allow	ance for Alteratio	ons						
Gr.		$\neg$	Existing Elemen	ntany BALL V		2 250	Incidental Cost	Indov		
Gr.			Existing Second			2,250	Incidental Cost			
				Education BAU	X	8,439	Incidental Cost			
						3,100	]			
	Subtotal Inc	idental Allov	vance for Alterat	ions						
	Total Cost A	llowance for	r Alterations							
PK - 6 Gr.	77	70	New Elementa	rv BAU X		11.252	Building Cost In	dex		8,664,040
Gr.		<del>-</del>	New Secondary				Building Cost In			-,,
	7	75		ucation BAU X		33,756	_			2,531,700
		<del>_</del>					_			
	Subtotal Co	ntract Allow	ance for New Spa	ice		GUT REHAB			1	1,195,740
PK - 6 Gr.	77	70	New Elementa	ry BAU X		2,250	Incidental Cost	Index		1,732,500
Gr.			New Secondary	BAU X			Incidental Cost	Index		
	7	75	New Special Ed	ucation BAU X		8,439	Incidental Cost	Index		632,925
	Subtotal Inc	idental Allov	vance for New Sp	ace		GUT REHAB				2,365,425
	Total Cost A	llowance for	r New Space			GUT REHAB			1	3,561,165
				IUT REHAB			Exist			
	Estimate	_	Allowance	over (under)	<del></del>	Estimate	AI	lowance	over (u	nder)
Construction	19,050,50		11,195,740	(7,854,760						
Incidental	6,400,10	_	2,365,425	(4,034,675	=		<u> </u>			
Total	25,450,60	D	13,561,165	(11,889,435	5)					
							Total MCA		1:	3,561,165
							i otal iviCA			J,JU1,1U3
Dueliusia en el esel	0 . /:		000/ Duilding Aid	15 )						2 1 ( 0 ( ) (

# FLOWER CITY SCHOOL NO.54

		CAPACITY CA	ALCULATION		Page 2 of 3
School District / BOCE	S R	ochester City So	chool District		
Building	Flower City S				
Existing Elementary	Snaces:				
LXISting Liementary	<u>opaces.</u>				
Use or	No. of	Size	Maximum		Capacity
<u>Subject</u>	Rooms	(Sq.Ft.)	Calculation		Calculated
Pre-K to	40	. 770	00.5.0 54		486
6th over	18	>770	28.5 Sq.Ft. =		
550 Sq.Ft.)			27 max.		
- 1					
			Grand	Total - Existing:	486
			Grand	Total - Existing.	400
New Elementary Spa	ices:				
Use or Subject	No. of Rooms	Size (Sq.Ft.)	Maximum <u>Calculation</u>	Minimum <u>Sq.Ft.</u>	Capacity <u>Calculated</u>
Pre-K to 6th			28.5 Sq	.Ft. =	
(minimum			27 m	ax.	
900 Sq.Ft.) Pre-K & K;					
Pre-K & K; 770 Sq.Ft.,					
Pre-K & K;	6	800			162
Pre-K & K; 770 Sq.Ft.,			s (without "Other Spa	ces, if needed")	162 162
Pre-K & K; 770 Sq.Ft.,	Tota		s (without "Other Spa	ces, if needed")	
Pre-K & K; 770 Sq.Ft., Gr. 1 - 6  Other Spaces, if need	Tota	al - New Space			162
Pre-K & K; 770 Sq.Ft., Gr. 1 - 6  Other Spaces, if need	Tota		s (without "Other Spa 70 Sq.Ft. max. 60	ces, if needed") 4,200	
Pre-K & K; 770 Sq.Ft., Gr. 1 - 6  Other Spaces, if need Auditorium  Cafeteria or	Tota	al - New Space	70 Sq.Ft. max. 60 70 Sq.Ft.,		162
Pre-K & K; 770 Sq.Ft., Gr. 1 - 6  Other Spaces, if need	Tota ded: Multi	4330	70 Sq.Ft. max. 60	4,200	<b>162</b>
Pre-K & K; 770 Sq.Ft., Gr. 1 - 6  Other Spaces, if need Auditorium  Cafeteria or Gym  Teachers'	Tota ded: Multi	4330	70 Sq.Ft. max. 60 70 Sq.Ft., max. 27 70 Sq.Ft.,	4,200	<b>162</b>
Pre-K & K; 770 Sq.Ft., Gr. 1 - 6  Other Spaces, if need Auditorium  Cafeteria or Gym	Tota ded: Multi Gym	4330 2880	70 Sq.Ft. max. 60 70 Sq.Ft., max. 27	<u>4,200</u> <u>1,872</u>	60 27
Pre-K & K; 770 Sq.Ft., Gr. 1 - 6  Other Spaces, if need Auditorium  Cafeteria or Gym  Teachers'	Tota ded: Multi Gym	4330 2880	70 Sq.Ft. max. 60 70 Sq.Ft., max. 27 70 Sq.Ft., max. 11 70 Sq.Ft.,	<u>4,200</u> <u>1,872</u>	60 27
Pre-K & K; 770 Sq.Ft., Gr. 1 - 6  Other Spaces, if need Auditorium  Cafeteria or Gym  Teachers' Conf. Room	Total ded:  Multi  Gym  Lounge	4330 2880	70 Sq.Ft. max. 60 70 Sq.Ft., max. 27 70 Sq.Ft., max. 11	4,200 1,872 770	60 27
Pre-K & K; 770 Sq.Ft., Gr. 1 - 6  Other Spaces, if need  Auditorium  Cafeteria or Gym  Teachers' Conf. Room	Total ded:  Multi  Gym  Lounge	4330 2880	70 Sq.Ft. max. 60 70 Sq.Ft., max. 27 70 Sq.Ft., max. 11 70 Sq.Ft.,	4,200 1,872 770 1,900	60 27

	CA	APACITY CALCULATION		Page 3 of 3
School District / Building	BOCES Roch Flower City Scho	ester City School Distri ol No. 54	ct	
Special Educat	ion Classrooms			
Existing Space	s:			
Teacher- Student <u>Ratio</u>	No. of <u>Rooms</u>	Size (Sq.Ft.)		Capacity <u>Calculated</u>
15:1	1 1 1	495 580 925		15 15 15
12:1 12:1:1 12:1+3:1 8:1:1 6:1				
		Total Exist	ting - Special Education	45
New Spaces:				
Teacher- Student <u>Ratio</u>	No. of <u>Rooms</u>	Size (Sq.Ft.)	Minimum <u>Size</u>	Capacity <u>Calculated</u>
15:1	1	785 800	770 Sq.Ft.	15 15
12:1			770 Sq.Ft.	
12:1:1			770 Sq.Ft.	
12:1+3:1			900 Sq.Ft.	
8:1:1			550 Sq.Ft.	
6:1			450 Sq.Ft.	
		Total N	lew - Special Education	30



REHABILITATION	Quantity	Unit	Cost / Unit	Sub-Total	REMARKS
nfrastructure - Exterior Envelope					
Roofing - protect and resurface	40188	sf	12	482,256	
Exterior Windows				-	
Exterior Windows / curtain wall - Aluminum	1	LS	2,820,000	2,820,000	with screens
Replace stone window sills		lf	60	-	
Exterior Doors				-	
FRP doors and Aluminum frames	1	LS	112,200	112.200	includes hardware
Exterior Walls - Masonry rehabilitation (Minor)	1	ls	12,000	12,000	
Skylight Replacement		sf	100	-	
Sloped glazing system		sf	72	-	
Louver & Grille Replacement		sf	50	-	
Exterior - other		-	-	-	
Exterior - masonry cleaning, Brick, Stone		SQ	3.00	-	SureKlean
Man Lift		per/day	700.00	-	
Interior Alterations		F,,	700.00		
Light	16968	sf	20.00	339,360	
Moderate	30927		50.00	1,546,350	
Heavy	9106	-	70.00	637.420	
Structural		sf	110.00		
Structural reconstruction work - Other		sf	40	_	
Warming Kitchen Modernization (excl MEP & equip)	1	LS	95.000	95,000	
Premium to provide terrazzo flooring at corridor	3500	-	93,000	147.000	second floor
Stage Rigging & Curtains - Elementary School		LS	115.000	115.000	second noor
Elevator Rehabilitation		LS	115,000	115,000	
Infrastructure - Asbestos Abatement		LS	636,890	636,890	
Infrastructure - Plumbing		LS	420,557	420,557	
Infrastructure - Flumbling		LS	2,523,338	2,523,338	
Infrastructure - Flectrical		LS	1,261,669	1,261,669	
Infrastructure - DWT		LS	224,297	224,297	
illilasti ucture - DWT	1	LS	224,297	224,297	
Sub-total			-	11,488,336	
			20%	2,297,667	
Rehabilitation Contingency REHABILITATION SUB-TOTAL			20%	13,786,003	
ADDITION COSTS	O	Unit	Cook / Unit		DEMANDIC
	Quantity		Cost / Unit	Sub-Total	REMARKS
Kitchen Addition	40.000	sf	500.00		
Classroom Addition	10,001		260.00	2,600,260	
Impacts to existing building due to addition	1	LS	250,000.00	250,000	
Sub-total				2,850,260	
Addition Contingency			20%	,	
ADDITION SUB-TOTAL				3,420,312	

BUILDING DEMOLITION COSTS	Quantity	Unit	Cost / Unit	Sub-Total	REMARKS
Demolish Modular classroom structure	1	ea	15,000.00	15,000	
Remove associated utilities	1	ea	4,000.00	4,000	
Site Restoration	1	ea	1,500.00	1,500	
Sub-total				20,500	
Building Demolition Contingency			20%	4,100.00	
BUILDING DEMOLITION SUB-TOTAL				24,600	
TOTAL BUILDING DEMOLITION COSTS				24,600	

SITE ACQUISITION	Quantity	Unit	Cost / Unit	Sub-Total	REMARKS
Site Purchase Allowance	1	ea	75,000.00	75,000	
Site Purchase - vacant lot	0	ea		-	
Site Demo & Site Prep	0.3	acre	130,000.00	39,000	
Sub-total Sub-total				114,000	
Site Acquisition Contingency			20%	22800	
SITE ACQUISITION SUB-TOTAL				136,800	
SITE WORK	Quantity	Unit	Cost / Unit	Sub-Total	REMARKS
Parking Area Rehabilitation	1	. Is	250,000	250,000	
Parking Area Expansion	1	. Is	300,000	300,000	
Site Work Allowance	1	. Is	350,000	350,000	
Construct playground incl/ resilient surface		EA	200,000	-	
Sidewalk Rehabilitation		sf	2	-	
New Sidewalks		sf	5	-	
Playfield Rehabilitation		LS	150,000	-	
Replace perimeter chain link fence		lf	47	-	12' high w/ fabric
Sub-total				900,000	
Site Work Contingency			20%	180000	
SITE WORK SUB-TOTAL				1,080,000	

FURNITURE & EQUIPMENT ALLOWANCE	Quantity	Unit	Cost / Unit	Sub-Total	REMARKS
Furniture	1	LS	650,000	650,000	
Kitchen Equipment	1	LS	300,000	300,000	
Sub-total				950,000	
Furniture & Equipment Contingency			20%	190,000	
FURNITURE & EQUIPMENT SUB-TOTAL				1,140,000	
TOTAL ELIPNITURE & FOLIDMENT COSTS				1 140 000	

SUB-TOTAL BUILDING + BUILDING DEMO + SITE WORK

SOFT COSTS

20%

18,447,715

3,689,543.04

FURNITURE & EQUIPMENT ALLOWANCE

1,140,000

165 GRAND TOTAL 23,277,258

## DR. FREDDIE THOMAS LEARNING CENTER

### **Proposed Addition & Reconstruction**

The key objective is to provide alterations that separate the Dr. Freddie Thomas Learning Center building into two schools-within-a-school for Montessori School 53 and initial relocation of School 25. The project includes the construction of additional student toilet rooms, corridor separation doors, office renovations and playground areas.

#### **Major Scope Line Items:**

•	Main Office Renovation	\$ 200,000
	(Renovations to create main office at Northern entrance)	
•	Construct Student Toilet rooms	\$ 700,000
	(Construct 2 multi-user student toilet rooms and renovate 2 student toilet rooms)	
•	Alterations to create separate elementary schools	\$ 2,067,000
	(Alterations at 2nd & 3rd floor corridors, central science room areas,	
	primary classrooms)	
•	Site Improvements	\$ 400,000
	(Construct playground)	
•	Furniture and Equipment	\$ 800,000
	(Selective office and classroom furniture)	
•	Soft Costs	\$ 833,000
	(A/E fees, CM fees, surveys, testing, legal, administrative and program costs)	

#### TOTAL PROBABLE CONSTRUCTION BUDGET

\$ 5,000,000

									of 3
School District / E	BOCES	Rochester City Scho	ol District				Date 3/8/2	016	
Project Control N		- Indentities City Corre	0. 5.50.100			-	Project Manage		
Building	Dr. Freddie T	homas Learning Cente	er		Project Type	New Build		Add/Alt	х
Grade Levels	Pre K - 6		Site Siz	e	Usable Acres		Site Variance	Yes	No
District Aid Ratio					_				
Architect / Engine		SWBR Architects				Phone #	585-232-8	300	
SD / BOCES Conti	ract					Phone #			
		BAU Sun	nmary	Existing		New	Projected Enrol	ment	
		Grades	PK	6 132	3		Gr. to	5 yrs =	
		Special E	id	4	5				
Calculation of Bu	ilding Aid Hein	a Cast Intov for				Monroe C	aunti.		
Calculation of Bu Regional Cost Fac	-	g cost littex for				Monroe Co			
regional cost rac					Dec-15	1.0	'		
PK - 6 Gr.	132	3 Existing	Elementary BAU	X		Building Co	ost Index	14	1,886,39
Gr.			Secondary BAU X			Building Co	L		,,
	4.		Special Education		33,756	Building Co		1	,519,02
		_				_	_		
	Subtotal Con	tract Allowance for Al	terations					16	5,405,41
PK - 6 Gr.	132	3 Existing	Elementary BAU	Х	2,250	Incidental	Cost Index	2	,976,75
Gr.		_	Secondary BAU X		,	4	Cost Index		
	4.	5 Existing S	Special Education	BAU X	8,439	Incidental	Cost Index		379,75
	Subtotal Incid	dental Allowance for A	Alterations					3,	3,356,50
	Total Cost All	lowance for Alteratior	ns					19	,761,92
PK - 6 Gr.		0 New Elei	mentary BAU X		11 252	Building Co	ast Index		
Gr.	<u> </u>		ondary BAU X		11,232	Building Co	L		
	(		cial Education BA	NU X	33,756	Building Co	L		
		_				_	_		
	Subtotal Con	tract Allowance for Ne	ew Space				L		-
PK - 6 Gr.		0 New Elei	mentary BAU X		2 250	Incidental	Cost Index		_
Gr.			ondary BAU X		2,230		Cost Index		
			ecial Education BA	NU X	8,439	Incidental			-
	Subtotal Incid	— dental Allowance for N	New Space			_	Г		_
		lowance for New Spac	•						
	Total Cost All	lowance for New Spac					L		
		New					Existing		
	Estimate	Allowand	ce over (u	nder)	Estimate	_	Allowance	over (un	
Construction			-	-	2,967,000		16,405,416	13,438,	
Incidental		_	<u>-</u>	<u>-</u>	2,033,000	=	3,356,505	1,323,	
Total			-	-	5,000,000		19,761,921	14,761,	,921
						Total MCA	Г	10	,761,92

# DR. FREDDIE THOMAS LEARNING CENTER

		CAPACITY C	ALCULATION		Page 2 of 3
School District / BOO Building		ochester City So homas Learnin			
Existing Elementar	ry Spaces:				
Use or Subject	No. of Rooms	Size (Sq.Ft.)	Maximum Calculation		Capacity <u>Calculated</u>
Pre-K to 6th over	13	900	28.5 Sq.Ft. =		351
550 Sq.Ft.)	36	770	27 max.		972
			Grand	Total - Existing:	1323
New Elementary S	paces:				
Use or Subject	No. of Rooms	Size (Sq.Ft.)	Maximum <u>Calculation</u>	Minimum <u>Sq.Ft.</u>	Capacity <u>Calculated</u>
Pre-K to 6th (minimum 900 Sq.Ft.) Pre-K & K;			28.5 Sq 27 ma		
770 Sq.Ft., Gr. 1 - 6					
	Tota	al - New Space	s (without "Other Spa	ces, if needed")	0
Other Spaces, if ne	eeded:				
Auditorium	Multi		70 Sq.Ft. max. 60	4,200	
Cafeteria <u>or</u> Gym	Gym		70 Sq.Ft., max. 27	<u>1,872</u>	
Teachers' Conf. Room	Lounge		70 Sq.Ft., max. 11	<u>770</u>	
Library	Library		70 Sq.Ft., max. 27	<u>1,900</u>	
			Total - Other Sp	aces, if needed:	0
	Grand	d Total - New S	paces <u>plus</u> Other Sp	aces, if needed:	0

	C.F	APACITY CALCULATION		Page 3 of 3
School District / I Building		ester City School Distric nas Learning Center	t	
bulluling	DI. Fleddie Tilol	nas Learning Center		
Special Education	on Classrooms			
Existing Spaces	<b>3:</b>			
Teacher- Student <u>Ratio</u>	No. of <u>Rooms</u>	Size (Sq.Ft.)		Capacity <u>Calculated</u>
15:1	3	770		45
12:1 12:1:1 12:1+3:1 8:1:1 6:1				
New Spaces:		Total Exist	ing - Special Education	45
Teacher- Student <u>Ratio</u>	No. of Rooms	Size (Sq.Ft.)	Minimum <u>Size</u>	Capacity <u>Calculated</u>
15:1			770 Sq.Ft.	
12:1			770 Sq.Ft.	
12:1:1			770 Sq.Ft.	
12:1+3:1			900 Sq.Ft.	
8:1:1			550 Sq.Ft.	
6:1			450 Sq.Ft.	
		Total N	ew - Special Education	0

# DR. FREDDIE THOMAS LEARNING CENTER



REHABILITATION	Quantity	Unit	Cost / Unit	Sub-Total	REMARKS
nfrastructure - Exterior Envelope					
Roofing - remove and replace (assume asbestos)		sf	36	-	
Roofing - resurfacing		sf	12	-	includes removing gravel, new flashing
Exterior Windows				-	99 .
Exterior Windows - Aluminum		sf	41	-	with screens (Add 20% for anodized)
Exterior Doors				-	
Aluminum - Exterior Doors			6,020		includes hardware(Add 20% for anodized)
Exterior Walls - Masonry rehabilitation (Minor / Moderate / Severe)		sf	???		,
Exterior Parapets - Masonry rehabilitation (Minor / Moderate / Severe)		sf	???		
Skylight Replacement		sf	100	-	
Sloped glazing system		sf	72	-	
Louver & Grille Replacement		sf	50	-	
Exterior - other				-	
Exterior - masonry cleaning, Brick, Stone	İ	SQ	3.00	-	SureKlean
Man Lift		per/day	700.00	-	
nterior Alterations					
Light		sf			
Moderate		sf			
Heavy	1	LS	1,200,000	1,200,000	
Structural		sf			
Structural reconstruction work - Other		sf	40	-	
Narming Kitchen Modernization (excl MEP & equip)		LS	95,000	-	
Elevator Rehabilitation		LS	115,000	-	
nfrastructure - Asbestos Abatement	0	LS			
nfrastructure - Plumbing	1	LS	500,000	500,000	
nfrastructure - HVAC	1	LS	1,300,000	1,300,000	
nfrastructure - Electrical	1	LS	500,000	500,000	
Sub-total				3,500,000	
Rehabilitation Contingency			20%	700,000	
REHABILITATION SUB-TOTAL				4,200,000	
ADDITION COSTS	Quantity	Unit	Cost / Unit	Sub-Total	REMARKS
Citchen Addition	,	sf	500.00	-	
Classroom Addition	İ	sf	225.00	-	
mpacts to existing building due to addition	İ	LS	1	-	
	İ		†	İ	
Sub-total	İ		†	-	
Addition Contingency	İ		20%	0	
ADDITION SUB-TOTAL	t		20/0	-	
TOTAL BUILDING COSTS			1	4,200,000	L
				, ,	
BUILDING DEMOLITION COSTS	Quantity	Unit	Cost / Unit	Sub-Total	REMARKS

BUILDING DEMOLITION COSTS	Quantity	Unit	Cost / Unit	Sub-Total	REMARKS
Demolish Modular classroom structure		ea	15,000.00	-	
Remove associated utilities		ea	4,000.00	-	
Site Restoration		ea	1,500.00	-	
Sub-total				-	
Building Demolition Contingency			20%	-	
BUILDING DEMOLITION SUB-TOTAL				-	
TOTAL BUILDING DEMOLITION COSTS				-	

SITE ACQUISITION	Quantity	Unit	Cost / Unit	Sub-Total	REMARKS	
Site Purchase w/ residential building	C	ea		-		
Site Purchase - vacant lot	C	ea		-		
Site Demo & Site Prep	C	acre	130,000.00	-		
Sub-total				-		
Site Acquisition Contingency			20%	0		
SITE ACQUISITION SUB-TOTAL				-		
SITE WORK	Quantity	Unit	Cost / Unit	Sub-Total	REMARKS	
Parking Area Rehabilitation		sf	3	-		
Parking Area Expansion		SY		-		
Demolish Playground		EA	10,000	-		
Construct playground incl/ resilient surface		EA	200,000	-		
Sidewalk Rehabilitation		sf	2	-		
New Sidewalks		sf	5	-		
Playfield Rehabilitation		LS	150,000	-		
Replace perimeter chain link fence		lf	47	-	12' high w/ fabric	
Sub-total				-		
Site Work Contingency			20%	0		
SITE WORK SUB-TOTAL				-		

FURNITURE & EQUIPMENT ALLOWANCE	Quantity	Unit	Cost / Unit	Sub-Total	REMARKS
Furniture		LS	800,000	-	
Kitchen Equipment		LS	350,000	-	
Sub-total				-	
Furniture & Equipment Contingency			20%	-	
FURNITURE & EQUIPMENT SUB-TOTAL				-	

SUB-TOTAL BUILDING + BUILDING DEMO + SITE WORK

SOFT COSTS

20%
840,000
FURNITURE & EQUIPMENT ALLOWANCE

GRAND TOTAL 5,040,000

# EAST UPPER & LOWER SCHOOLS

### **Proposed Addition & Reconstruction**

TOTAL PROBABLE CONSTRUCTION BUDGET

The key objective is to optimize replacement of M/E/P infrastructure, along with the alignment of the Educational, Administrative and Organizational Program to compliment the learning goals of the University of Rochester's agreement as the Educational Partnership Organization (EPO) approved by SED . The Preliminary Construction Budget (below) and the Probable Maximum Cost Allowance (right) are close to aligning, pending more discussion with SED.

### **Major Scope Line Items:**

New Lower School Building Wing	\$	7,800,000
(Small Learning Communities, SLC's @ 45,000 sf)		
Reconstruct Existing Classroom Wings	\$ 2	26,030,000
(SLC's conversion @ 164,000 sf, and replace central M/E/P)		
New Connecting corridor for 3rd Floor Classrooms	\$	1,035,000
(1,800 sf, facilitates ease of supervision & safety)		
CTE Wing Renovations (24,600 sf)	\$	1,107,000
Entry / Event Lobbies & Shared Spaces (27,000 sf)	\$	3,000,000
Separate Café's / Shared Kitchen Upgrades	\$	2,240,000
(16,000 sf excludes kitchen equipment, T.B.D.)		
Reconstruct / Expand Admin., Guidance, Nurse, etc	\$	1,387,500
(11,300 sf includes 'House Admin. Hub' in each SLC)		
Upgrade Pool & Locker / Team Rooms (23,500 sf)	\$	2,850,000
Site Improvements (New Bus Loop & Parking)	\$	478,600
Furniture and Equipment	\$	1,200,000
(Kitchen equipment, cafeteria, library, office and classroom furniture)		
Soft Costs	\$	7,871,900
(A/E fees, CM fees, surveys, testing, legal, administrative and program costs)		
	(Small Learning Communities, SLC's @ 45,000 sf) Reconstruct Existing Classroom Wings (SLC's conversion @ 164,000 sf, and replace central M/E/P) New Connecting corridor for 3rd Floor Classrooms (1,800 sf, facilitates ease of supervision & safety) CTE Wing Renovations (24,600 sf) Entry / Event Lobbies & Shared Spaces (27,000 sf) Separate Café's / Shared Kitchen Upgrades (16,000 sf excludes kitchen equipment, T.B.D.) Reconstruct / Expand Admin., Guidance, Nurse, etc (11,300 sf includes 'House Admin. Hub' in each SLC) Upgrade Pool & Locker / Team Rooms (23,500 sf) Site Improvements (New Bus Loop & Parking) Furniture and Equipment (Kitchen equipment, cafeteria, library, office and classroom furniture) Soft Costs	(Small Learning Communities, SLC's @ 45,000 sf)  Reconstruct Existing Classroom Wings (SLC's conversion @ 164,000 sf, and replace central M/E/P)  New Connecting corridor for 3rd Floor Classrooms (1,800 sf, facilitates ease of supervision & safety)  CTE Wing Renovations (24,600 sf)  Entry / Event Lobbies & Shared Spaces (27,000 sf)  Separate Café's / Shared Kitchen Upgrades (16,000 sf excludes kitchen equipment, T.B.D.)  Reconstruct / Expand Admin., Guidance, Nurse, etc (11,300 sf includes 'House Admin. Hub' in each SLC)  Upgrade Pool & Locker / Team Rooms (23,500 sf)  Site Improvements (New Bus Loop & Parking)  Furniture and Equipment (Kitchen equipment, cafeteria, library, office and classroom furniture)  Soft Costs

For general comparison, the 'Traditional MCA Approach' preliminary calculation summary page has been provided to the right (see Vol. 3 Supplementary Appendix for supporting detail back-up). The RCSD has requested SED to allow as eligible scope consistent with the preferred Test Fit concepts under an Extended MCA for complete Projects in a single Phase, rather than the multiple Phases that would be required in the Traditional Approach.

			CAPAC	ITY CALCULATION	N				Page 1	of
School District / E		Rochester	City School Dist	rict			_	Date 3/8/2		
Project Control N		Lawar Cab				Duningt Tunn	_	Project Manage		т
Building Grade Levels	East Upper 8	t Lower Schi	DOIS	Site Size		Project Type Usable Acres		ng x Site Variance	Add/Alt Yes	No
District Aid Ratio	0-12			Site Size		- OSABIE ACIES		Site variance	163	JINO L
Architect / Engine	eer	SWBR Arc	hitects				Phone #	585-232-8	300	
SD / BOCES Contr							Phone #			
			DALLC		Friedra		New	D		
			Grades	6 6	Existing 27	7	New 162	Projected Enroll Gr. to	5 yrs =	
			Grades	6 6 7 12	2557		475	<sup>31.</sup> ⊢ 10 ⊢		
			Special Ed		90	_	15			
						_				
Calculation of Bu Regional Cost Fac	_	g Cost Intex	for				Monroe Co	unty		
Regional Cost Fac	.101					Dec-15	1.0			
6 Gr.	2	7	Existing Elemer	ntary BAU X			Building Co	st Index		303,8
7 - 12 Gr.	255	_	Existing Second	•			Building Co.		43	3,157,0
	9	0	Existing Special	Education BAU	X	33,756	Building Co	st Index	3	3,038,0
	Culturated Com	All						_	4.0	100.0
	Subtotal Cor	tract Allowa	ance for Alteratio	ins				L	46	5,498,8
6 Gr.	2	7	Existing Elemer	ntary BAU X		2,250	Incidental C	Cost Index		60,7
7 - 12 Gr.	255	_	Existing Second	•		4,219	Incidental C		10	),787,9
	9	0	Existing Special	Education BAU 2	X	8,439	Incidental C	Cost Index		759,5
	Subtotal Inci	dental Allow	vance for Alterati	ons					11	1,608,2
	Total Cost Al	lowance for	Alterations						58	3,107,1
6 Gr.	16	2	New Elementa	ry BAU X		11,252	Building Co.	st Index	1	1,822,8
7 - 12 Gr.	47	5	New Secondary	BAU X		16,878	Building Co	st Index	8	3,017,0
	1	5	New Special Ed	ucation BAU X		33,756	Building Co	st Index		506,3
	Subtotal Con	tract Allowa	ance for New Spa	ce					10	),346,2
6 Gr.	16	2	New Elementa	OV BALL Y		2 250	Incidental C	oct Index		364,5
7 - 12 Gr.	47		New Secondary	•		4,219	Incidental C			2,004,0
	1		New Special Ed			8,439	_			126,5
	Subtotal Inci	dental Allow	vance for New Sp	ace					2	2,495,1
	Total Cost Al	lowance for	New Space					Г	12	2,841,3
	Ectimata		New	over (under)		Ectimata	-	Existing	01/05/	ador)
Construction	Estimate 8,835,000	<del>-</del>	Allowance 10,346,214	over (under) 1,511,214	_	Estimate 36,614,500		Allowance 46,498,890	over (ur 9,884	
Incidental	1,767,000		2,495,110	728,110		7,783,500		11,608,243	3,824	
Total	10,602,000	=	12,841,324	2,239,324	_	44,398,000	= :	58,107,133	13,709	
·	10,002,000	•		2,200,024		,555,500		- 5,10, ,100	25,.05	,
							Total MCA		70	),948,4
	0 /:		000/ 0 11 11	15 .: )						160
Preliminary Local	Cost (ie: assu	mes current	98% Building Aid	i Katio)					1	1,100,0

\$ 55,000,000

# EAST UPPER & LOWER SCHOOLS

	CA	PACITY CALCUL	ATION	Page 2 of 4
School District / BOCES Building		ochester City So Lower School	chool District	
Existing Secondary S	paces:			
Use or Subject	No. of Rooms	Size (Sq.Ft.)	Maximum <u>Calculation</u>	Capacity <u>Calculated</u>
Agric. Shop & CR			20 Sq.Ft. = 20 max.	
Art			45 Sq.Ft. = 25 max.	
Business Ed.			35 Sq.Ft. = 24 max.	
Computer CR			35 Sq.Ft. = 24 max.	
Distributive Ed.			50 Sq.Ft. = 20 max.	
Keyboarding & Typing			35 Sq.Ft. = 24 max.	
Home & Careers			50 Sq.Ft. = 24 max.	
Music: Classroom Instrumental Vocal			25 Sq.Ft. = 30 max. 25 Sq.Ft. x .4 20 Sq.Ft. x .4	
Technology			75 Sq.Ft. = 24 max.	
Mech. Drawing & CADD			35 Sq.Ft. = 25 max.	
Science: General			30 Sq.Ft. = 30 max.	

CAPACITY CALCULATION Page 3 of 4

uilding		& Lower School		
Use or Subject	No. of <u>Rooms</u>	Size (Sq.Ft.)	Maximum <u>Calculation</u>	Capacity Calculated
Earth			30 Sq.Ft. =	
			30 max.	
Biology			50 Sq.Ft. =	
			24 max.	
Chemistry			50 Sq.Ft. =	
,			24 max.	
Physics			50 Sq.Ft. =	
,			24 max.	
brary			25 Sq.Ft.,	
Reading Room			max of 15% I.C.	
ysical Ed:				
1st Gym Station			48'x66' (3,168),	
(up to 500)			max. 30	
2nd Gym Station			48'x66' (3,168),	
(501-1,000)			max. 30	
Each Add'l.			48'x66' (3,168),	
(500 or fraction)			max. 30	
Pool			max. 30	
tudy Hall			16.5 Sq.Ft.,	
,			max. of 40% I.C.	_
afeteria as			16.5 Sq.Ft.	
Study Hall			x .7 max.	
			Sub-Total P.S.	
torobongs - bl-			26.50.54	
terchangeable Classrooms			26 Sq.Ft. = 30 max.	-

15

	CAPA	CITY CALCULATION		Page 4 of 4
School District / BC Building	OCES Roch East Upper & Lo	ester City School Distric wer School	t .	
Special Education	Classrooms			
Existing Spaces:				
Teacher- Student <u>Ratio</u>	No. of <u>Rooms</u>	Size (Sq.Ft.)		Capacity <u>Calculated</u>
15:1	6	880		90
12:1 12:1:1 12:1+3:1 8:1:1 6:1				
		Total Existing - Sp	ecial Education	90
New Spaces:				
Teacher- Student <u>Ratio</u>	No. of <u>Rooms</u>	Size (Sq.Ft.)	Minimum <u>Size</u>	Capacity <u>Calculated</u>
15:1	1		770 Sq.Ft.	15
12:1			770 Sq.Ft.	
12:1:1			770 Sq.Ft.	
12:1+3:1			900 Sq.Ft.	
8:1:1			550 Sq.Ft.	
6:1			450 Sq.Ft.	

Total New - Special Education

# EAST UPPER & LOWER SCHOOLS



frastructure - Exterior Envelope	ļ .			7	
Roofing - remove and replace (assume asbestos)	1	LS	7,143,267	7,143,267	
Roofing - resurfacing		sf	12	-	includes removing gravel, new flashing
terior Windows				-	
Exterior Windows - Aluminum		sf	41	-	with screens (Add 20% for anodized)
cterior Doors				-	
Aluminum - Exterior Doors			6,020		includes hardware(Add 20% for anodized)
Exterior Walls - Masonry rehabilitation allowance	1	LS	350,000	350,000	
Exterior Steps Rehabilitation		LS	35,000	35,000	
Skylight Replacement		sf	100	-	
Sloped glazing system		sf	72	-	
Louver & Grille Replacement		sf	50	-	
		51	30	-	
ixterior - other	-	1.0	400 000 00		C Who
Exterior - masonry cleaning, Brick, Stone	1	LS	100,000.00	100,000	SureKlean
Exterior - chemica		sf	4.00	-	
Man Lift	50	per/day	700.00	35,000	
nterior Alterations					
Light	80000	sf	20.00	1,600,000	
Moderate	25000	sf	50.00	1,250,000	
Heavy	25000	sf	70.00	1,750,000	
Structura		sf	110.00	-	
tructural reconstruction work - Other		sf	40	-	
Premium to provide terrazzo flooring at corridor		sf	42		
Elevator Rehabilitation		LS	115,000	_	
	4	LS			
nfrastructure - Asbestos Abatement			1,000,000	1,000,000	
nfrastructure - Plumbing		LS	1,813,656	1,813,656	
nfrastructure - HVAC		LS	5,667,675	5,667,675	
nfrastructure - Electrical		LS	4,534,140	4,534,140	
nfrastructure - DWT	1	LS	680,121	680,121	
ub-total				25,958,859	
Rehabilitation Contingency			20%	5,191,772	
REHABILITATION SUB-TOTAL	Ī		1	31,150,630	
ADDITION COSTS	Quantity	Unit	Cost / Unit	Sub-Total	REMARKS
Citchen Addition		sf	500.00		
	26 200			0.145.000	
Classroom Addition	· · · · · ·		225.00	8,145,000	
mpacts to existing building due to addition	1	LS	150,000.00	150,000	
ub-total				8,295,000	
Addition Contingency			20%	1,659,000	
ADDITION SUB-TOTAL				9,954,000	
OTAL BUILDING COSTS			•	41,104,630	
	Quantity	Unit	Cost / Unit	Sub-Total -	REMARKS
SUILDING DEMOLITION COSTS  Demolish Modular classroom structure  Remove associated utilities  Lith Deptaction	Quantity	ea ea	15,000.00 4,000.00	-	REMARKS
Demolish Modular classroom structure	Quantity	ea	15,000.00	-	REMARKS
Demolish Modular classroom structure Remove associated utilities ite Restoration	Quantity	ea ea	15,000.00 4,000.00	- - -	REMARKS
Demolish Modular classroom structure temove associated utilities ite Restoration ub-total	Quantity	ea ea	15,000.00 4,000.00 1,500.00	- - -	REMARKS
Demolish Modular classroom structure  Itemove associated utilities  ite Restoration  sub-total  Building Demolition Contingency	Quantity	ea ea	15,000.00 4,000.00	-	REMARKS
Demolish Modular classroom structure temove associated utilities itie Restoration sub-total suliding Demolition Contingency sulLDING DEMOLITION SUB-TOTAL	Quantity	ea ea	15,000.00 4,000.00 1,500.00	-	REMARKS
Demolish Modular classroom structure  Itemove associated utilities  ite Restoration  sub-total  Building Demolition Contingency	Quantity	ea ea	15,000.00 4,000.00 1,500.00	-	REMARKS
Demolish Modular classroom structure Remove associated utilities iite Restoration iub-total suilding Demolition Contingency SUILDING DEMOLITION SUB-TOTAL OTAL BUILDING DEMOLITION COSTS	Quantity	ea ea	15,000.00 4,000.00 1,500.00	-	REMARKS
Demolish Modular classroom structure temove associated utilities itie Restoration sub-total suldiding Demolition Contingency sulLDING DEMOLITION SUB-TOTAL OTAL BUILDING DEMOLITION COSTS		ea ea ea	15,000.00 4,000.00 1,500.00	-	
Demolish Modular classroom structure Remove associated utilities iite Restoration iub-total suilding Demolition Contingency SUILDING DEMOLITION SUB-TOTAL OTAL BUILDING DEMOLITION COSTS	Quantity	ea ea	15,000.00 4,000.00 1,500.00	-	REMARKS
Demolish Modular classroom structure temove associated utilities itie Restoration sub-total suldiding Demolition Contingency sulLDING DEMOLITION SUB-TOTAL OTAL BUILDING DEMOLITION COSTS	Quantity	ea ea ea	15,000.00 4,000.00 1,500.00	-	
Demolish Modular classroom structure Remove associated utilities dite Restoration  Aub-total Building Demolition Contingency BUILDING DEMOLITION SUB-TOTAL  FOTAL BUILDING DEMOLITION COSTS  AUTICAL BUILDING BUILD	Quantity	ea ea ea	15,000.00 4,000.00 1,500.00	- - - - - - -	
Demolish Modular classroom structure temove associated utilities itie Restoration  sub-total suilding Demolition Contingency sulLIDING DEMOLITION SUB-TOTAL OTAL BUILDING DEMOLITION COSTS  ATE WORK COSTS ATE ACQUISITION ite Purchase w/ residential building	Quantity 0 0	ea ea ea Unit	15,000.00 4,000.00 1,500.00		
Demolish Modular classroom structure Remove associated utilities dite Restoration  Aub-total Building Demolition Contingency BUILDING DEMOLITION SUB-TOTAL  FOTAL BUILDING DEMOLITION COSTS  AUTICAL BUILDING BUILD	Quantity 0 0	ea ea ea Unit ea	15,000.00 4,000.00 1,500.00 20%	Sub-Total	
Demolish Modular classroom structure Remove associated utilities dite Restoration  Aub-total Building Demolition Contingency BUILDING DEMOLITION SUB-TOTAL  FOTAL BUILDING DEMOLITION COSTS  AUTICAL BUILDING BUILD	Quantity 0 0	ea ea ea Unit ea	15,000.00 4,000.00 1,500.00 20%	Sub-Total	
Demolish Modular classroom structure temove associated utilities itte Restoration  sub-total uuliding Demolition Contingency SUILDING DEMOLITION SUB-TOTAL  TOTAL BUILDING DEMOLITION COSTS  SITE WORK COSTS  SITE ACQUISITION itte Purchase w/ residential building itte Purchase - vacant lot itte Demo & Site Prep  sub-total	Quantity 0 0	ea ea ea Unit ea	15,000.00 4,000.00 1,500.00 20%	Sub-Total	
Demolish Modular classroom structure lemove associated utilities itie Restoration  sub-total suiding Demolition Contingency SUILDING DEMOLITION SUB-TOTAL OTAL BUILDING DEMOLITION COSTS  SITE WORK COSTS SITE ACQUISITION site Purchase w/ residential building site Purchase v/ residential building site Purchase v/ scant lot site Demo & Site Prep  sub-total site Acquisition Contingency	Quantity 0 0	ea ea ea Unit ea	15,000.00 4,000.00 1,500.00 20% Cost / Unit	Sub-Total	
Demolish Modular classroom structure Demove associated utilities Demove associated utilities Demous associated utilities Demolition Contingency UILIDING DEMOLITION SUB-TOTAL DITAL BUILDING DEMOLITION COSTS  OF ALE BUILDING DEMOLITION COSTS  OF ACQUISITION DEMOLITI	Quantity 0 0 0	ea ea ea Unit ea ea acre	15,000.00 4,000.00 1,500.00 20% Cost / Unit	Sub-Total 0	REMARKS
Demolish Modular classroom structure Remove associated utilities dite Restoration  Sub-total Ruilding Demolition Contingency SUILDING DEMOLITION SUB-TOTAL  FOTAL BUILDING DEMOLITION COSTS  SITE WORK COSTS  SITE WORK COSTS  SITE ACQUISITION dite Purchase w/ residential building dite Purchase - vacant lot dite Demo & Site Prep  Sub-total dite Acquisition Contingency SITE ACQUISITION SUB-TOTAL  SITE ACQUISITION SUB-TOTAL  SITE ACQUISITION SUB-TOTAL	Quantity 0 0 0 Quantity	ea ea ea Unit ea ea acre Unit	15,000.00 4,000.00 1,500.00 20% Cost / Unit	-   -   -     -	
Demolish Modular classroom structure lemove associated utilities itie Restoration  Jub-total  Jub-t	Quantity 0 0 0 Quantity	ea ea ea ea ea ea ea ea ea ea ea ea ea e	15,000.00 4,000.00 1,500.00 20% Cost / Unit	Sub-Total 0	REMARKS
Demolish Modular classroom structure temove associated utilities itte Restoration  sub-total suiding Demolition Contingency SUILDING DEMOLITION SUB-TOTAL TOTAL BUILDING DEMOLITION COSTS  SITE WORK COSTS SITE ACQUISITION itte Purchase w/ residential building itte Purchase v-vacant lot itte Demo & Site Prep  sub-total itte Acquisition Contingency SITE ACQUISITION SUB-TOTAL SITE ACQUISITION SUB-TOTAL SITE WORK SITE ACQUISITION SUB-TOTAL SITE WORK SITE ACQUISITION SUB-TOTAL SITE WORK S	Quantity 0 0 0 Quantity	ea ea ea Unit ea ea acre Unit LS SY	15,000.00 4,000.00 1,500.00 20%  Cost / Unit 130,000.00  20%  Cost / Unit 2,085,000	Sub-Total 0 Sub-Total 2,085,000	REMARKS
Demolish Modular classroom structure Remove associated utilities dite Restoration  Sub-total Suliding Demolition Contingency SUILDING DEMOLITION SUB-TOTAL  FOTAL BUILDING DEMOLITION COSTS  SITE WORK COSTS  SITE WORK COSTS  SITE WORK COSTS  SITE Purchase w/ residential building dite Purchase vacant lot dite Demo & Site Prep  Sub-total dite Acquisition Contingency  SITE ACQUISITION SUB-TOTAL  SITE WORK  SI	Quantity 0 0 0 Quantity	ea ea ea Unit ea ea acre Unit LS SY EA	15,000.00 4,000.00 1,500.00 20%  Cost / Unit 2,085,000 10,000	Sub-Total	REMARKS
Demolish Modular classroom structure lemove associated utilities itie Restoration sub-total suliding Demolition Contingency suliding Demolition Sub-TOTAL OTAL BUILDING DEMOLITION SUB-TOTAL OTAL BUILDING DEMOLITION COSTS  SITE WORK COSTS SITE WORK COSTS SITE WORK COSTS SITE Purchase w/ residential building site Purchase w/ residential building site Purchase w/ acant lot site Purchase w/ acant lot site Purchase w/ acant lot site Purchase w/ acant lot site Purchase w/ acant lot site Purchase w/ acant lot site Purchase w/ acant lot site Work Coulstinon Sub-TOTAL SITE WORK Site Work Allowance sarking Area Expansion Demolish Playground Construct playground incl/ resilient surface	Quantity 0 0 0 Quantity	ea ea ea unit ea ea ea ea ea ea ea ea ea ec sy EA EA	15,000.00 4,000.00 1,500.00 20%  Cost / Unit 130,000.00 20%  Cost / Unit 2,085,000 10,000 200,000	Sub-Total	REMARKS
Demolish Modular classroom structure temove associated utilities itte Restoration  sub-total building Demolition Contingency BUILDING DEMOLITION SUB-TOTAL FOTAL BUILDING DEMOLITION COSTS  SITE WORK COSTS SITE ACQUISITION tiet Purchase w/ residential building tiet Purchase v/ residential building t	Quantity 0 0 0 Quantity	ea ea ea Unit ea ea acre Unit LS SY EA EA EA	15,000.00 4,000.00 1,500.00 1,500.00  20%  Cost / Unit 130,000.00  20%  Cost / Unit 2,085,000 10,000 200,000 2	Sub-Total 0 0 Sub-Total 2,085,000	REMARKS
Demolish Modular classroom structure lemove associated utilities itte Restoration  Jub-total  Suliding Demolition Contingency  SUILDING DEMOLITION SUB-TOTAL  TOTAL BUILDING DEMOLITION COSTS  JUB-TOTAL BUILDING DEMOLITION COSTS  JUB-TOTAL BUILDING DEMOLITION COSTS  JUB-TOTAL BUILDING DEMOLITION COSTS  JUB-TOTAL BUILDING DEMOLITION COSTS  JUB-TOTAL BUILDING DEMOLITION COSTS  JUB-TOTAL BUILDING DEMOLITION COSTS  JUB-TOTAL BUILDING DEMOLITION COSTS  JUB-TOTAL BUILDING DEMOLITION COSTS  JUB-TOTAL BUILDING DEMOLITION COSTS  JUB-TOTAL BUILDING DEMOLITION SUB-TOTAL  JUB-T	Quantity 0 0 0 Quantity	ea ea ea Unit ea ea acre Unit ES SY EA EA EA Sf Sf	15,000.00 4,000.00 1,500.00 20%  Cost / Unit 2,085,000 1,000 200,000 200,000 25	Sub-Total	REMARKS
Demolish Modular classroom structure temove associated utilities itte Restoration  sub-total sub-total sulliding Demolition Contingency SUILDING DEMOLITION SUB-TOTAL  TOTAL BUILDING DEMOLITION COSTS  SITE WORK COSTS  SITE WORK COSTS  SITE ACQUISITION site Purchase w/ residential building site Purchase - vacant lot site Demo & Site Prep sub-total site Acquisition Contingency SITE ACQUISITION SUB-TOTAL SITE WORK SI	Quantity 0 0 0 Quantity	ea ea ea la la la la la la la la la la la la la	15,000.00 4,000.00 1,500.00 20%  Cost / Unit 130,000.00 20%  Cost / Unit 2,085,000 10,000 200,000 2 5 150,000	Sub-Total	REMARKS
Demolish Modular classroom structure lemove associated utilities itte Restoration  Jub-total  Suliding Demolition Contingency  SUILDING DEMOLITION SUB-TOTAL  TOTAL BUILDING DEMOLITION COSTS  JUB-TOTAL BUILDING DEMOLITION COSTS  JUB-TOTAL BUILDING DEMOLITION COSTS  JUB-TOTAL BUILDING DEMOLITION COSTS  JUB-TOTAL BUILDING DEMOLITION COSTS  JUB-TOTAL BUILDING DEMOLITION COSTS  JUB-TOTAL BUILDING DEMOLITION COSTS  JUB-TOTAL BUILDING DEMOLITION COSTS  JUB-TOTAL BUILDING DEMOLITION COSTS  JUB-TOTAL BUILDING DEMOLITION COSTS  JUB-TOTAL BUILDING DEMOLITION SUB-TOTAL  JUB-T	Quantity 0 0 0 Quantity	ea ea ea Unit ea ea acre Unit ES SY EA EA EA Sf Sf	15,000.00 4,000.00 1,500.00 20%  Cost / Unit 2,085,000 1,000 200,000 200,000 25	Sub-Total	REMARKS
Demolish Modular classroom structure temove associated utilities itte Restoration  sub-total sub-total sulliding Demolition Contingency SUILDING DEMOLITION SUB-TOTAL  TOTAL BUILDING DEMOLITION COSTS  SITE WORK COSTS  SITE WORK COSTS  SITE ACQUISITION site Purchase w/ residential building site Purchase - vacant lot site Demo & Site Prep sub-total site Acquisition Contingency SITE ACQUISITION SUB-TOTAL SITE WORK SI	Quantity 0 0 0 Quantity	ea ea ea la la la la la la la la la la la la la	15,000.00 4,000.00 1,500.00 20%  Cost / Unit 130,000.00 20%  Cost / Unit 2,085,000 10,000 200,000 2 5 150,000	Sub-Total	REMARKS
Demolish Modular classroom structure temove associated utilities itte Restoration  sub-total sub-total sulliding Demolition Contingency SUILDING DEMOLITION SUB-TOTAL  TOTAL BUILDING DEMOLITION COSTS  SITE WORK COSTS  SITE WORK COSTS  SITE ACQUISITION site Purchase w/ residential building site Purchase - vacant lot site Demo & Site Prep sub-total site Acquisition Contingency SITE ACQUISITION SUB-TOTAL SITE WORK SI	Quantity 0 0 0 Quantity	ea ea ea la la la la la la la la la la la la la	15,000.00 4,000.00 1,500.00 20%  Cost / Unit 130,000.00 20%  Cost / Unit 2,085,000 10,000 200,000 2 5 150,000	Sub-Total	REMARKS
Demolish Modular classroom structure temove associated utilities itte Restoration  sub-total building Demolition Contingency BUILDING DEMOLITION SUB-TOTAL FOTAL BUILDING DEMOLITION COSTS  SITE WORK COSTS SITE ACQUISITION tite Purchase w/ residential building tite Purchase v vacant lot tite Demo & Site Prep  sub-total tite Acquisition Contingency site Acquisition Contingency site Acquisition Contingency site Acquisition Sub-TOTAL SITE WORK SIT	Quantity 0 0 0 Quantity	ea ea ea la la la la la la la la la la la la la	15,000.00 4,000.00 1,500.00 20%  Cost / Unit 130,000.00 20%  Cost / Unit 2,085,000 10,000 200,000 2 5 150,000	Sub-Total	REMARKS
Demolish Modular classroom structure Lemove associated utilities Lite Restoration  Ub-total  Ub-total  UilLIDING DEMOLITION SUB-TOTAL  OTAL BUILDING DEMOLITION COSTS  LITE WORK COSTS  LITE WORK COSTS  LITE WORK COSTS  LITE WORK COSTS  LITE PURCHASE W/ residential building Lite Purchase v- vacant lot Lite Demo & Site Prep  Ub-total  Lite Demo & Site Prep  Ub-total  Lite WORK Allowance  LITE WORK  LITE WOR	Quantity 0 0 0 Quantity	ea ea ea la la la la la la la la la la la la la	15,000.00 4,000.00 1,500.00 20%  Cost / Unit 130,000.00 20,000 20,000 20,000 21,500.00 20,000 47	Sub-Total	REMARKS
Demolish Modular classroom structure Demolish Modular classroom structure Demove associated utilities Demolities Contingency UILDING DEMOLITION SUB-TOTAL DOTAL BUILDING DEMOLITION COSTS  ITE WORK COSTS  ITE WORK COSTS  ITE ACQUISITION DEPOLITION SUB-TOTAL DEPOLITION SUB-TOTAL DEPOLITION DEPOLITION SUB-TOTAL DEPOLITION DEPOLITION DEPOLITION DEPOLITION DEPOLITION DEPOLITION SUB-TOTAL DE	Quantity 0 0 0 Quantity	ea ea ea la la la la la la la la la la la la la	15,000.00 4,000.00 1,500.00 20%  Cost / Unit 130,000.00 20,000 20,000 20,000 21,500.00 20,000 47	Sub-Total	REMARKS
Demolish Modular classroom structure Demolish Modular classroom structure Demove associated utilities Demolities Contingency UILDING DEMOLITION SUB-TOTAL DOTAL BUILDING DEMOLITION COSTS  ITE WORK COSTS  ITE WORK COSTS  ITE ACQUISITION DEPOLITION SUB-TOTAL DEPOLITION SUB-TOTAL DEPOLITION DEPOLITION SUB-TOTAL DEPOLITION DEPOLITION DEPOLITION DEPOLITION DEPOLITION DEPOLITION SUB-TOTAL DE	Quantity 0 0 0 Quantity	ea ea ea la la la la la la la la la la la la la	15,000.00 4,000.00 1,500.00 20%  Cost / Unit 130,000.00 20,000 20,000 20,000 21,500.00 20,000 47	Sub-Total	REMARKS
Demolish Modular classroom structure Lemove associated utilities Lite Restoration  Ub-total  Uib-total  Uididing Demolition Contingency  UILIDING DEMOLITION SUB-TOTAL  OTAL BUILDING DEMOLITION COSTS  ITE WORK COSTS  ITE WORK COSTS  ITE Demo & Site Prep  Ub-total  Lite Purchase w/ residential building Lite Purchase w/ acant lot Lite Demo & Site Prep  Ub-total  Lite Work COUISITION SUB-TOTAL  ITE WORK  LITE WORK COSTS  LITE WORK SUB-TOTAL  LITE WORK SUB-TOTAL  LITE WORK SUB-TOTAL  LITE WORK SUB-TOTAL  LITE WORK SUB-TOTAL  LITE WORK SUB-TOTAL  LITE WORK SUB-TOTAL  LITE WORK SUB-TOTAL  LITE WORK SUB-TOTAL  LITE WORK COSTS	Quantity  0 0 0 0 Quantity  1	ea ea ea ea ea ea ea ea ea ea ea ea ea e	15,000.00 4,000.00 1,500.00 20%  Cost / Unit 130,000.00 20,000 20,000 20,000 21,500.00 20,000 47	Sub-Total	REMARKS  REMARKS  12' high w/ fabric
Demolish Modular classroom structure temove associated utilities itte Restoration  Jub-total Jub	Quantity  Quantity  Quantity  Quantity	ea ea ea  Unit ea ea acre  Unit LS SY EA EA Sf Sf LS If	15,000.00 4,000.00 1,500.00 1,500.00 20%  Cost / Unit 130,000.00 20,000 20,000 20,000 47 20%  Cost / Unit 2,085,000	Sub-Total	REMARKS
Demolish Modular classroom structure Remove associated utilities itte Restoration  sub-total subliding Demolition Contingency  BUILDING DEMOLITION SUB-TOTAL  TOTAL BUILDING DEMOLITION COSTS  SITE WORK COSTS  SITE ACQUISITION  SITE PURCHASE W/ residential building SITE PURCHASE - vacant lot SITE PURCHASE - vacant lot SITE PURCHASE - vacant lot SITE ACQUISITION SUB-TOTAL SITE WORK SITE ACQUISITION SUB-TOTAL SITE WORK SITE ACQUISITION SUB-TOTAL SITE WORK SITE ACQUISITION SUB-TOTAL SITE WORK SITE WORK SITE WORK SITE WORK SITE WORK SITE WORK SITE WORK SITE WORK SITE WORK SITE WORK SITE WORK SITE SUB-TOTAL SITE WORK SITE SUB-TOTAL SITE WORK SITE SUB-TOTAL SITE WORK SUB-TOTAL SITE WOR	Quantity  Quantity  1  Quantity  Quantity	ea ea ea ea  Unit ea ea acre  Unit LS SY EA EA EA EA If Unit LS Unit LS Unit LS	15,000.00 4,000.00 1,500.00 1,500.00 20%  Cost / Unit 130,000.00 20,000 20,000 20,000 47 20%  Cost / Unit 2,085,000 20,000 20,000 20,000 20,000 Cost / Unit 2,085,000	Sub-Total	REMARKS  REMARKS  12' high w/ fabric
Demolish Modular classroom structure temove associated utilities itte Restoration  Jub-total	Quantity  Quantity  1  Quantity  Quantity	ea ea ea  Unit ea ea acre  Unit LS SY EA EA Sf Sf LS If	15,000.00 4,000.00 1,500.00 1,500.00 20%  Cost / Unit 130,000.00 20,000 20,000 20,000 47 20%  Cost / Unit 2,085,000	Sub-Total	REMARKS  REMARKS  12' high w/ fabric
Demolish Modular classroom structure temove associated utilities itie Restoration  Jub-total Jub	Quantity  Quantity  1  Quantity  Quantity	ea ea ea ea  Unit ea ea acre  Unit LS SY EA EA EA EA If Unit LS Unit LS Unit LS	15,000.00 4,000.00 1,500.00 1,500.00 20%  Cost / Unit 130,000.00 20,000 20,000 20,000 47 20%  Cost / Unit 2,085,000 20,000 20,000 20,000 20,000 Cost / Unit 2,085,000	Sub-Total	REMARKS  REMARKS  12' high w/ fabric
Demolish Modular classroom structure Demolish Modular classroom structure Demove associated utilities Demolition Contingency UILIDING DEMOLITION SUB-TOTAL DOTAL BUILDING DEMOLITION COSTS  ITE WORK COSTS  ITE ACQUISITION DEPOLITION SUB-TOTAL DEPOLITION SUB-TOTAL DEPOLITION DEPOLITION SUB-TOTAL DEPOLITION DEPOLITION SUB-TOTAL DEPOLITION SUB-TOTA	Quantity  Quantity  1  Quantity  Quantity	ea ea ea ea  Unit ea ea acre  Unit LS SY EA EA EA EA If Unit LS Unit LS Unit LS	15,000.00 4,000.00 1,500.00 1,500.00 20%  Cost / Unit 130,000.00 20,000 20,000 20,000 47 20%  Cost / Unit 2,150,000 350,000	Sub-Total	REMARKS  REMARKS  12' high w/ fabric
Demolish Modular classroom structure Demolish Modular classroom structure Demove associated utilities Demove associated utilities Demove associated utilities Demolition Contingency UILDING DEMOLITION SUB-TOTAL DTAL BUILDING DEMOLITION COSTS  ITE WORK COSTS DEMOLITION DEMOLITION DEMOLITION DEMOLITION DEMOLITION DEMOLITION DEMOLITION DEMOLITION DEMOLITION DEMOLITION DEMOLITION DEMOLITION DEMOLITION DEMOLITION DEMOLITION SUB-TOTAL DEMOLITION DEMOLITION SUB-TOTAL DEMOLITION DEMOLITION SUB-TOTAL DEMOLITION DEMOLITION SUB-TOTAL DEMOLITION DEMOLITION SUB-TOTAL DEMOLITION DEMOLITION SUB-TOTAL DEMOLITION DEMOLITION SUB-TOTAL DEMOLITION DEMOLITION SUB-TOTAL DEMOLITION DEMOLITION SUB-TOTAL DEMOLITION DEMOL	Quantity  Quantity  1  Quantity  Quantity	ea ea ea ea  Unit ea ea acre  Unit LS SY EA EA EA EA If Unit LS Unit LS Unit LS	15,000.00 4,000.00 1,500.00 1,500.00 20%  Cost / Unit 130,000.00 20,000 20,000 20,000 47 20%  Cost / Unit 2,085,000 20,000 20,000 20,000 20,000 Cost / Unit 2,085,000	Sub-Total	REMARKS  REMARKS  12' high w/ fabric
temolish Modular classroom structure emove associated utilities tite Restoration  ub-total uiding Demolition Contingency UILDING DEMOLITION SUB-TOTAL  OTAL BUILDING DEMOLITION COSTS  ITE WORK COSTS ITE WORK COSTS ITE ACQUISITION tite Purchase w/ residential building tite Purchase v- avacant lot tite Demo & Site Prep  ub-total tite Acquisition Contingency ITE ACQUISITION SUB-TOTAL ITE WORK tite Work Allowance arking Area Expansion emolish Playground onstruct playground incl/ resilient surface idewalk Rehabilitation lew Sidewalks layfield Rehabilitation eplace perimeter chain link fence  ub-total tite Work Sub-TOTAL OTAL SITE WORK COSTS  URNITURE & EQUIPMENT ALLOWANCE urniture titchen Equipment ub-total ub-total	Quantity  Quantity  1  Quantity  Quantity	ea ea ea ea  Unit ea ea acre  Unit LS SY EA EA EA EA If Unit LS Unit LS Unit LS	15,000.00 4,000.00 1,500.00 1,500.00 20%  Cost / Unit 130,000.00 20,000 20,000 20,000 47 20%  Cost / Unit 2,150,000 350,000	Sub-Total	REMARKS  REMARKS  12' high w/ fabric
emolish Modular classroom structure emove associated utilities te Restoration  ub-total uiding Demolition Contingency UILDING DEMOLITION SUB-TOTAL  OTAL BUILDING DEMOLITION COSTS  TE WORK COSTS TE ACQUISITION te Purchase w/ residential building te Purchase v-avacant lot te Demo & Site Prep  ub-total te Acquisition Contingency TE ACQUISITION SUB-TOTAL TE WORK TE WORK Allowance arking Area Expansion emolish Playground onstruct playground incl/ resilient surface dewalk Rehabilitation ew Sidewalks algyfield Rehabilitation eplace perimeter chain link fence  ub-total te Work Contingency TE WORK SUB-TOTAL  TOTAL STITE WORK COSTS  URNITURE & EQUIPMENT ALLOWANCE urniture titchen Equipment  ub-total  ub-total  urniture & Equipment Contingency URNITURE & EQUIPMENT SUB-TOTAL	Quantity  Quantity  1  Quantity  Quantity	ea ea ea ea  Unit ea ea acre  Unit LS SY EA EA EA EA If Unit LS Unit LS Unit LS	15,000.00 4,000.00 1,500.00 1,500.00 20%  Cost / Unit 130,000.00 20,000 20,000 20,000 47 20%  Cost / Unit 2,150,000 350,000	Sub-Total	REMARKS  REMARKS  12' high w/ fabric
emolish Modular classroom structure emove associated utilities tite Restoration  ub-total uilding Demolition Contingency UILDING DEMOLITION SUB-TOTAL  OTAL BUILDING DEMOLITION COSTS  ITE WORK COSTS  ITE ACQUISITION tite Purchase w/ residential building tite Purchase - vacant lot tite Demo & Site Prep  ub-total tite Acquisition Contingency ITE ACQUISITION SUB-TOTAL ITE WORK tite Work Allowance arking Area Expansion emolish Playground onstruct playground incl/ resilient surface tidewalk Rehabilitation eplace perimeter chain link fence  ub-total tite Work Contingency ITE WORK SUB-TOTAL ITE WORK SUB-TOTAL TOTAL SITE WORK COSTS  UNIVERSE & EQUIPMENT ALLOWANCE UNIVERSE & EQUIPMENT ALLOWANCE URNITURE & EQUIPMENT ALLOWANCE URNITURE & EQUIPMENT ALLOWANCE Urniture litchen Equipment	Quantity  Quantity  1  Quantity  Quantity	ea ea ea ea  Unit ea ea acre  Unit LS SY EA EA EA EA If Unit LS Unit LS Unit LS	15,000.00 4,000.00 1,500.00 1,500.00 20%  Cost / Unit 130,000.00 20,000 20,000 20,000 47 20%  Cost / Unit 2,150,000 350,000	Sub-Total	REMARKS  REMARKS  12' high w/ fabric
emolish Modular classroom structure emove associated utilities te Restoration  ub-total uiding Demolition Contingency UILDING DEMOLITION SUB-TOTAL  OTAL BUILDING DEMOLITION COSTS  TE WORK COSTS TE ACQUISITION te Purchase w/ residential building te Purchase v-avacant lot te Demo & Site Prep  ub-total te Acquisition Contingency TE ACQUISITION SUB-TOTAL TE WORK TE WORK Allowance arking Area Expansion emolish Playground onstruct playground incl/ resilient surface dewalk Rehabilitation ew Sidewalks algyfield Rehabilitation eplace perimeter chain link fence  ub-total te Work Contingency TE WORK SUB-TOTAL  TOTAL STITE WORK COSTS  URNITURE & EQUIPMENT ALLOWANCE urniture titchen Equipment  ub-total  ub-total  urniture & Equipment Contingency URNITURE & EQUIPMENT SUB-TOTAL	Quantity  Quantity  1  Quantity  Quantity	ea ea ea ea  Unit ea ea acre  Unit LS SY EA EA EA EA If Unit LS Unit LS Unit LS	15,000.00 4,000.00 1,500.00 1,500.00 20%  Cost / Unit 130,000.00 20,000 20,000 20,000 47 20%  Cost / Unit 2,150,000 350,000	Sub-Total	REMARKS  REMARKS  12' high w/ fabric

GRAND TOTAL 55,327,956

174

### **Proposed Addition & Reconstruction**

The key objective is to complete the modernization of Monroe High School that was begun in Phase 1. This project has a Part A and B, which together include the demolition of the cafeteria wing and School Building No. 15, the construction of a gymnasium addition, and construction of parking and athletic fields.

### **Major Scope Line Items:**

•	New addition	\$	10,764,000
	(Demolish Building No. 15 and construct 41,400 sf addition)		
•	Infrastructure modernization and alterations	\$ 2	29,736,000
	(Window replacement, roof restoration, masonry rehab, haz-mat abatement,		
	Interior Alterations, M/E/P rehab, technology upgrades)		
•	Site Improvements	\$	2,500,000
	(Reconstruct parking, drop off, sidewalks and playfields)		
•	Furniture and Equipment	\$	2,000,000
	(Kitchen equipment, cafeteria, library, office and classroom furniture)		
•	Soft Costs	\$	9,000,000
	(A/E fees, CM fees, surveys, testing, legal, administrative and program costs)		

#### TOTAL PROBABLE CONSTRUCTION BUDGET

\$ 54,000,000

			CAPACI	TY CALCULATIO	N					Page 1	of 4
School District / E	BOCES	Rocheste	Rochester City School District					Date 3/8/202			
Project Control N		<u> </u>				Project Manager			r		
Building	James Monr	oe High Sch	ool			Project Type	New Buildi	ing	Х	Add/Alt	X
Grade Levels District Aid Ratio	6 - 12			Site Size		Usable Acres		Site Varia	nce	Yes	No
Architect / Engine		SWBR Architects					Phone # 585-232-8		300		
SD / BOCES Contr	ract						Phone #				
			<b>BAU Summary</b>		Existing		New	Projected	Enroll	ment	
			Grades			GUT REHAB		Gr.	to	5 yrs =	
				7 12			2062		l L		
			Special Ed				231		J L		
Calculation of Bui	ilding Aid Usir	g Cost Intex	(for				Monroe Co	ounty			
Regional Cost Fac	ctor						1.0				
						Dec-15			_		
Gr.		0	Existing Element	•			Building Co				
7 - 12 Gr.		0	Existing Seconda	•			Building Co		L		-
		0 Existing Special Education BAU X			33,756	Building Cost Index		L		-	
									_		
	Subtotal Cor	ntract Allow	ance for Alteration	IS					L		-
Gr.		0	Evicting Floront	an BALL V		2.250	Jincidontal	Cast Inday	г		-
7 - 12 Gr.		0	Existing Secondary BAU X			2,250 4,219		Incidental Cost Index Incidental Cost Index			
7-12 01.		0				8,439	Incidental Cost Index				
		<u> </u>	Existing Special I	Eddedtion B/10	^	0,433	Imelaentai	cost macx	L		
	Subtotal Inc	idental Allov	wance for Alteratio	ns							-
	Total Cost A	llowance fo	r Alterations								-
Gr.		0	New Elementary	BAU X		11,252	Building Co	ost Index	Г		-
7 - 12 Gr.	206	52	New Secondary BAU X			16,878		Building Cost Index		34	1,802,43
	23	31	New Special Edu	cation BAU X		33,756	Building Co	ost Index		-	7,797,63
		<u> </u>					-		_		
	Subtotal Cor	ntract Allow	ance for New Spac	e						42	2,600,07
Gr.		0	New Elementary	RAU X		2,250	Incidental	Cost Index	Г		
7 - 12 Gr.	2062 New Secondary BAU X  231 New Special Education BAU X				4,219 Incidental Cost Index				8	3,699,57	
				8,439 Incidental Cost Index					1,949,40		
	Subtotal Inc	idental Allov	wance for New Spa	ce		GUT REHAB			Г	10	),648,98
	Total Cost Allowance for New Space					GUT REHAB		Г	53	3,249,05	
	rotal cost /	nowance to	Tivew Space			OUT RETURNS			<u> </u>		J, 2 1 J, 0 S
				JT REHAB				Existing	-		
	Estimate	_	Allowance	over (under)		Estimate	_	Allowar	ıce	over (ui	nder)
Construction	40,500,000		42,600,072	2,100,07					-		-
Incidental	13,500,000	_	10,648,987	(2,851,01	_		=				-
Total	54,000,000	0	53,249,059	(750,94	1)				-		-
							Total MCA		Γ	53	3,249,05
Preliminary Local	Cost lie: assu	mes curren	t 98% Building Aid	Ratio)							1 215 92

# JAMES MONROE HIGH SCHOOL

	CA	PACITY CALCUL	ATION	Page 2 of 4			
School District / BOCES Building And District  Rochester City School District  James Monroe High School							
Existing Secondary Sp	oaces:						
Use or Subject	No. of Rooms	Size (Sq.Ft.)	Maximum <u>Calculation</u>	Capacity <u>Calculated</u>			
Agric. Shop & CR			20 Sq.Ft. = 20 max.				
Art			45 Sq.Ft. = 25 max.				
Business Ed.			35 Sq.Ft. = 24 max.				
Computer CR			35 Sq.Ft. = 24 max.				
Distributive Ed.			50 Sq.Ft. = 20 max.				
Keyboarding & Typing			35 Sq.Ft. = 24 max.				
Home & Careers		<u> </u>	50 Sq.Ft. = 24 max.				
Music: Classroom Instrumental Vocal	<u> </u>	<u> </u>	25 Sq.Ft. = 30 max. 25 Sq.Ft. x .4 20 Sq.Ft. x .4				
Technology		<u></u>	75 Sq.Ft. = 24 max.				
Mech. Drawing & CADD			35 Sq.Ft. = 25 max.				
Science: General			30 Sq.Ft. = 30 max.				

CAPACITY CALCULATION	
C/ (i / (Ci i i C/ (ECOE) (i i O)	

School District / BOCES	Rochester City School District						
Building	James Monroe High School						
Use or Subject	No. of Rooms	Size (Sq.Ft.)	Maximum Calculation	Capacity <u>Calculated</u>			
Earth			30 Sq.Ft. = 30 max.				
Biology			50 Sq.Ft. = 24 max.				
Chemistry			50 Sq.Ft. = 24 max.				
Physics			50 Sq.Ft. = 24 max.				
Library Reading Room			25 Sq.Ft., max of 15% I.C.				
Physical Ed:							
1st Gym Station (up to 500)			48'x66' (3,168), max. 30				
2nd Gym Station (501-1,000)			48'x66' (3,168), max. 30				
Each Add'l. (500 or fraction)			48'x66' (3,168), max. 30				
Pool			max. 30				
Study Hall			16.5 Sq.Ft., max. of 40% I.C.				
Cafeteria as Study Hall			16.5 Sq.Ft. x .7 max.				
			Sub-Total P.S.				
Interchangeable Classrooms			26 Sq.Ft. = 30 max.				

	CAPAC	CITY CALCULATION		Page 4 of 4
School District / BOCES		ester City School Distric	ct	
Building	James Monroe H	ligh School		
Special Education Cla	ssrooms			
Existing Spaces:				
Teacher- Student <u>Ratio</u>	No. of Rooms	Size (Sq.Ft.)		Capacity <u>Calculate</u>
15:1 -				
12:1 12:1:1 12:1+3:1 8:1:1 6:1				
New Spaces:		Total Existing - Sp	ecial Education	0
Teacher-				
Student Ratio	No. of Rooms	Size (Sq.Ft.)	Minimum <u>Size</u>	Capacity <u>Calculate</u>
15:1 <u>-</u>			770 Sq.Ft.	
- -				
12:1			770 Sq.Ft.	
12:1:1			770 Sq.Ft.	
12:1+3:1		<u> </u>	900 Sq.Ft.	
8:1:1			550 Sq.Ft.	
6:1			450 Sq.Ft.	

(New resource rooms have no capacity but must be a minimum of 300 Sq.Ft.)

# JAMES MONROE HIGH SCHOOL



REHABILITATION	Quantity	Unit	Cost / Unit	Sub-Total	REMARKS
Infrastructure - Exterior Envelope	Quantity	Offic	COST / OTHE	Jub-10tdl	ILLIVE INC.
Roofing - Partial remove and replace (assume asbestos)	1	LS	653,400	653,400	
Roofing - resurfacing		sf	12	-	includes removing gravel, new flashing
- Pick one - Exterior Windows				-	
Exterior Windows - Historic Aluminum w/ Dual Glazed		LS	3,216,000	3,216,000	with screens (Add 20% for anodized)
Replace stone window sills		lf	60	-	
Exterior Doors FRP doors and Aluminum frames - Allowance	1	LS	260,000	-	includes hardware(Add 20% for anodized)
Exterior Walls - Masonry rehabilitation Allowance		LS	450,000	450,000	includes hardware(Add 20% for anodized)
Exterior Parapets - Masonry rehabilitation Allowance		LS	150,000	150,000	
Chimney - Demolish & Lower		LS	75,000	75,000	
Exterior Steps Rehabilitation	1	LS	50,000	50,000	
Skylight Replacement		sf	100	-	
Sloped glazing system		sf	72	-	
Louver & Grille Replacement		sf	50	-	
Exterior - other	1	LS	100,000.00	100,000	Curallana
Exterior - masonry cleaning, Brick, Stone Man Lift		per/day	700.00	31,500	SureKlean
Interior Alterations	43	per/uay	700.00	31,300	
Light	40000	sf	35.00	1,400,000	
Moderate			60.00	3,000,000	
Heavy	115000		80.00	9,200,000	
Structural		sf	120.00	-	
Selective Building Demolition		LS	450,000	450,000	
Kitchen Alteration (excl MEP & equip)		LS	300,000	300,000	
Elevator Rehabilitation		LS LS	115,000 500,000	115,000 500,000	
Infrastructure - Asbestos Abatement Infrastructure - Plumbing		LS	1,165,075	1,165,075	
Infrastructure - Flumbing		LS	1,165,075	1,165,075	
Infrastructure - Electrical		LS	1,165,075	1,165,075	
Infrastructure - DWT		LS	466,030	466,030	
Sub-total				23,652,155	
Rehabilitation Contingency			20%	4730431	
REHABILITATION SUB-TOTAL				28,382,586	
ADDITION COSTS	Quantity	Unit	Cost / Unit	Sub-Total	REMARKS
Kitchen Addition Classroom Addition	41,400	sf sf	500.00 260.00	10,764,000	
Impacts to existing building due to addition		LS	350,000.00	350,000	
impacts to existing building due to dudition	_		330,000.00	330,000	
Sub-total				11,114,000	
Addition Contingency			20%	2222800	
ADDITION SUB-TOTAL				13,336,800	
TOTAL BUILDING COSTS				41,719,386	
DUILDING DEMOLITION COCTC	0	11-16	C / 11-2	Code Total	DENANDIC
BUILDING DEMOLITION COSTS  Demolish Modular classroom structure	Quantity	Unit ea	Cost / Unit 15,000.00	Sub-Total -	REMARKS
Remove associated utilities		ea	4,000.00	-	
Site Restoration		ea	1,500.00	-	
			,		
Sub-total				-	
Building Demolition Contingency			20%	-	
BUILDING DEMOLITION SUB-TOTAL				-	
TOTAL BUILDING DEMOLITION COSTS				-	
CITE WORK COCTC					
SITE WORK COSTS SITE ACQUISITION	Quantity	Unit	Cost / Unit	Sub-Total	REMARKS
Site Purchase w/ residential building		ea	cost / offic	-	REWARKS
Site Purchase - vacant lot		ea		-	
Site Demo & Site Prep		acre	130,000.00	-	
				-	
Site Acquisition Contingency			20%	0	
Site Acquisition Contingency SITE ACQUISITION SUB-TOTAL		11-2		-	
Site Acquisition Contingency SITE ACQUISITION SUB-TOTAL SITE WORK	Quantity	Unit	Cost / Unit	- Sub-Total	REMARKS
Site Acquisition Contingency SITE ACQUISITION SUB-TOTAL SITE WORK	Quantity 1			-	
Site Acquisition Contingency SITE ACQUISITION SUB-TOTAL SITE WORK Site Work Allowance	<del>                                     </del>		Cost / Unit	- Sub-Total 2,100,000	
Site Acquisition Contingency SITE ACQUISITION SUB-TOTAL SITE WORK Site Work Allowance Sub-total	<del>                                     </del>		Cost / Unit 2,100,000	- Sub-Total 2,100,000 2,100,000	
Site Acquisition Contingency SITE ACQUISITION SUB-TOTAL SITE WORK Site Work Allowance Sub-total Site Work Contingency	<del>                                     </del>		Cost / Unit	- Sub-Total 2,100,000	
Site Acquisition Contingency SITE ACQUISITION SUB-TOTAL SITE WORK SITE WORK Allowance Sub-total Site Work Contingency SITE WORK SUB-TOTAL	<del>                                     </del>		Cost / Unit 2,100,000	- Sub-Total 2,100,000 2,100,000 420,000	
Site Acquisition Contingency SITE ACQUISITION SUB-TOTAL SITE WORK Site Work Allowance Sub-total Site Work Contingency SITE WORK SUB-TOTAL	<del>                                     </del>		Cost / Unit 2,100,000	Sub-Total 2,100,000 2,100,000 420,000 2,520,000 2,520,000	
Site Acquisition Contingency SITE ACQUISITION SUB-TOTAL SITE WORK Site Work Allowance Sub-total Site Work Contingency SITE WORK SUB-TOTAL TOTAL SITE WORK COSTS FURNITURE & EQUIPMENT ALLOWANCE	1 Quantity	LS	Cost / Unit 2,100,000 20% Cost / Unit	- Sub-Total 2,100,000 2,100,000 420,000 2,520,000 2,520,000 Sub-Total	
Site Acquisition Contingency SITE ACQUISITION SUB-TOTAL SITE WORK SITE WORK Allowance Sub-total Site Work Contingency SITE WORK SUB-TOTAL TOTAL SITE WORK COSTS  FURNITURE & EQUIPMENT ALLOWANCE Furniture	Quantity 1	Unit LS	Cost / Unit 2,100,000 20% Cost / Unit 800,000	Sub-Total 2,100,000 420,000 2,520,000 2,520,000 Sub-Total 650,000	REMARKS
Site Acquisition Contingency SITE ACQUISITION SUB-TOTAL SITE WORK Site Work Allowance Sub-total Site Work Contingency SITE WORK SUB-TOTAL TOTAL SITE WORK COSTS  FURNITURE & EQUIPMENT ALLOWANCE	Quantity 1	LS	Cost / Unit 2,100,000 20% Cost / Unit	- Sub-Total 2,100,000 2,100,000 420,000 2,520,000 2,520,000 Sub-Total	REMARKS
Site Acquisition Contingency SITE ACQUISITION SUB-TOTAL SITE WORK Site Work Allowance Sub-total Site Work Contingency SITE WORK SUB-TOTAL TOTAL SITE WORK COSTS FURNITURE & EQUIPMENT ALLOWANCE Furniture Kitchen Equipment	Quantity 1	Unit LS	Cost / Unit 2,100,000 20% Cost / Unit 800,000	Sub-Total 2,100,000 2,100,000 420,000 2,520,000 2,520,000 Sub-Total 650,000 350,000	REMARKS
SITE ACQUISITION SUB-TOTAL SITE WORK Site Work Allowance  Sub-total Site Work Contingency SITE WORK SUB-TOTAL TOTAL SITE WORK COSTS  FURNITURE & EQUIPMENT ALLOWANCE Furniture Kitchen Equipment Sub-total	Quantity 1	Unit LS	Cost / Unit 2,100,000 20% Cost / Unit 800,000 350,000	- Sub-Total - 2,100,000 - 2,100,000 - 420,000 - 2,520,000 - 2,520,000 - Sub-Total - 650,000 - 350,000 - 1,000,000	REMARKS
Site Acquisition Contingency SITE ACQUISITION SUB-TOTAL SITE WORK SITE WORK Site Work Allowance  Sub-total Site Work Contingency SITE WORK SUB-TOTAL TOTAL SITE WORK COSTS  FURNITURE & EQUIPMENT ALLOWANCE Furniture Kitchen Equipment	Quantity 1	Unit LS	Cost / Unit 2,100,000 20% Cost / Unit 800,000	Sub-Total 2,100,000 2,100,000 420,000 2,520,000 2,520,000 Sub-Total 650,000 350,000	REMARKS

GRAND TOTAL 54,287,263

SUB-TOTAL BUILDING + BUILDING DEMO + SITE WORK

SOFT COSTS
FURNITURE & EQUIPMENT ALLOWANCE

44,239,386 8,847,877 1,200,000

## EDISON EDUCATIONAL CAMPUS

## **Proposed Addition & Reconstruction**

TOTAL PROBABLE CONSTRUCTION BUDGET

The key objective is to provide infrastructure rehabilitation consisting of exterior envelop rehabilitation, structural rehabilitation, Mechanical, Electrical and Plumbing rehabilitation, toilet room renovations and associated interior finish work. This project consists primarily of priority Building Condition Survey items.

## **Major Scope Line Items:**

	ajo: ocopo =o itomo:	
•	Exterior envelope rehabilitation	\$ 4,000,000
	(Replacement of windows and metal panel system. Masonry rehabilitation)	
•	Structural rehabilitation	\$ 1,500,000
	(Continue replacement and or reinforcement of post tensioned structural system)	
•	Mechanical, Electrical and Plumbing System rehabilitation	\$ 12,000,000
	(Replacement of Air Handling units and associated Electrical, Plumbing and	
	interior finishes)	
•	Toilet and locker room rehabilitation	\$ 2,800,000
	(Renovate all student and staff toilet rooms and locker rooms)	
•	Site Improvements	\$ 2,700,000
	(Selective Building Condition Survey items)	
•	Furniture and Equipment	\$ 2,000,000
	(Selective office and classroom furniture)	
•	Soft Costs	\$ 5,000,000
	(A/E fees, CM fees, surveys, testing, legal, administrative and program costs)	

For general comparison, the 'Traditional MCA Approach' preliminary calculation summary page has been provided to the right (see Vol. 3 Supplementary Appendix for supporting detail back-up). The RCSD has requested SED to allow as eligible scope consistent with the preferred Test Fit concepts under an Extended MCA for complete Projects in a single Phase, rather than the multiple Phases that would be required in the Traditional Approach.

			CAPACIT	Y CALCULATION						Page 1	of
School District / E Project Control N		Rochester	City School Distri	ct			_	Date Project M	3/8/20 Janager	)16	
Building Grade Levels		and Techn	ology High School	Campus Site Size		Project Type Usable Acres	New Buildir	-	х	Add/Alt Yes	No
District Aid Ratio Architect / Engine SD / BOCES Contr		SWBR Arc	hitects				Phone # Phone #	585	-232-83	300	
			BAU Summary		Existing		New	Projected	l Enrollr	nent	
			Grades	9 12	3254 180	3		Gr.	to	5 yrs =	
Calculation of Bui Regional Cost Fac		Cost Intex	for			Dec 15	Monroe Co	unty			
6 Gr. 7 - 12 Gr.	3254 180	Ī	Existing Element Existing Seconda Existing Special E	ry BAU X	(	16,878	Building Co Building Co Building Co	st Index			1,921,0 5,076,0
	Subtotal Cont	ract Allowa	ince for Alteration	S						60	),997,
6 Gr. 7 - 12 Gr.	3254 180		Existing Element Existing Seconda Existing Special E	ry BAU X	(	4,219	Incidental C Incidental C Incidental C	ost Index			3,728, L,519,
	Subtotal Incid	lental Allow	ance for Alteratio	ns						15	5,247,
	Total Cost All	owance for	Alterations							76	5,244,
6 Gr. 7 - 12 Gr.	0	1	New Elementary New Secondary New Special Edu	BAU X		16,878	Building Co Building Co Building Co	st Index			
	Subtotal Cont	ract Allowa	nce for New Spac	e							
6 Gr. 7 - 12 Gr.	(		New Elementary New Secondary New Special Edu	BAU X		2,250 4,219 8,439	Incidental C	ost Index			
	Subtotal Incid	lental Allow	vance for New Spa	ce							
	Total Cost All	owance for	New Space								
Construction ncidental Fotal	Estimate	- -	New Allowance	over (under)	-	Estimate 27,800,000 11,200,000 39,000,000		Existing Allowar 60,997 15,247	,092 ,646	over (ur 33,197 4,047 37,244	,092 ,646
							Total MCA				5,244,
Dualinaine 1 - 1	Cook (is:		98% Building Aid	Dotio\							780

\$ 30,000,000

# EDISON EDUCATIONAL CAMPUS

	CA	APACITY CALCULA	TION	Page 2 of
School District / BOCES Building		Rochester City Sch er and Technology	ool District High School Campus	
Existing Secondary S	paces:			
Use or Subject	No. of Rooms	Size (Sq.Ft.)	Maximum <u>Calculation</u>	Capacity <u>Calculated</u>
Agric. Shop & CR			20 Sq.Ft. = 20 max.	
Art	1	891 944	45 Sq.Ft. = 25 max.	19 20
Business Ed.			35 Sq.Ft. = 24 max.	
Computer CR	1 1 1	966 1720 572 610	35 Sq.Ft. = 24 max.	24 24 16 17
Distributive Ed.			50 Sq.Ft. = 20 max.	
Keyboarding & Typing	1	920	35 Sq.Ft. = 24 max.	24
Home & Careers			50 Sq.Ft. = 24 max.	
Music: Classroom Instrumental Vocal	1 1	4734 1281	25 Sq.Ft. = 30 max. 25 Sq.Ft. x .4 20 Sq.Ft. x .4	75 25
Technology	31 1 2 3 12	>1800 1724 1475/1733 1101/1119/1481 <1800	75 Sq.Ft. = 24 max.	744 23 46 57 264
Mech. Drawing & CADD	4	70 <u>1/(2)</u> x718/769	35 Sq.Ft. = 25 max.	84
Science: General			30 Sq.Ft. = 30 max.	


CAPACITY CALCULATION Page 3 of 4

Use or Subject	No. of Rooms	Size (Sq.Ft.)	Maximum Calculation	Capacity Calculated
Earth			30 Sq.Ft. = 30 max.	
Biology	1	1384	50 Sq.Ft. = 24 max.	24
Chemistry	2	>1200	50 Sq.Ft. = 24 max.	48
Physics	1	1007	50 Sq.Ft. = 24 max.	20
Library Reading Room	1	4017 904	25 Sq.Ft., max of 15% I.C.	196
Physical Ed:				
1st Gym Station (up to 500)	4	3168	48'x66' (3,168), max. 30	120
2nd Gym Station (501-1,000)			48'x66' (3,168), max. 30	
Each Add'l. (500 or fraction)			48'x66' (3,168), max. 30	
Pool	1	6536	max. 30	30
Study Hall			16.5 Sq.Ft., max. of 40% I.C.	
Cafeteria as Study Hall	1	10821	16.5 Sq.Ft. x .7 max.	459
			Sub-Total P.S.	2359
Interchangeable Classrooms	2 5 12 4 4 17 8 4	>770 >770 >770 >770 600/603/682/657 732/734/735/762 >770 682/745/736/728	26 Sq.Ft. = 30 max.	60 150 360 100 116 510 208 112

	CA	APACITY CALCULATION		Page 4 of 4
School District / Bo		ester City School Distric		
Building	Edison Career an	nd Technology High Sch	ool Campus	
Special Educatio	n Classrooms			
Existing Spaces:				
Teacher- Student <u>Ratio</u>	No. of <u>Rooms</u>	Size (Sq.Ft.)		Capacity <u>Calculated</u>
15:1	12			180
12:1				
12:1:1				
12:1+3:1 8:1:1				
6:1				-
0.1				-
		Total Exist	ing - Special Education	180
New Spaces:				
Teacher- Student <u>Ratio</u>	No. of <u>Rooms</u>	Size (Sq.Ft.)	Minimum <u>Size</u>	Capacity <u>Calculated</u>
15:1			770 Sq.Ft.	
12:1			770 Sq.Ft.	
12:1:1			770 Sq.Ft.	
12:1+3:1			900 Sq.Ft.	
8:1:1			550 Sq.Ft.	
6:1			450 Sq.Ft.	
		Total N	lew - Special Education	

(New resource rooms have no capacity but must be a minimum of 300 Sq.Ft.)

# EDISON EDUCATIONAL CAMPUS



REHABILITATION	Quantity	Unit	Cost / Unit	Sub-Total	REMARKS
Infrastructure - Exterior Envelope					
Roofing - partial remove and replace (assume asbestos)	1	LS	682,000	682,000	
Exterior Windows				-	
Exterior Windows - Aluminum	1	LS	1,690,920	1,690,920	with screens
Exterior Doors				-	
Exterior Doors - Allowance	1	LS	135,000	135,000	includes hardware
Exterior Walls - Masonry rehabilitation Allowance	1	LS	300,000	300,000	
Exterior - other				-	
Scaffold Tube Steel, 1-5 Story		sf	4.00	-	
Exterior - masonry cleaning, Brick, Stone		SQ	3.00	-	SureKlean
Exterior - chemical		sf	4.00	-	
Man Lift		per/day	700.00	-	
Interior Alterations					
Light		sf		-	
Moderate		sf		-	
Heavy		sf		-	
Structural		sf		-	
Architectural & Structural BCS items	1	LS	1,500,000	1,500,000	
Infrastructure - Asbestos Abatement	1	LS	400,000	400,000	
Infrastructure - Plumbing	1	LS	927,250	927,250	
Infrastructure - HVAC		LS	4,998,667	4,998,667	
Infrastructure - Electrical	1	LS	5,993,500	5,993,500	
Infrastructure - DWT	1	LS	633,273	633,273	
Sub-total				17,260,609	
Rehabilitation Contingency			20%	3,452,122	
REHABILITATION SUB-TOTAL				20,712,731	
ADDITION COSTS	Quantity	Unit		Sub-Total	REMARKS
Kitchen Addition		sf	500.00	-	
Classroom Addition		sf	225.00	-	
Impacts to existing building due to addition		LS		-	
Sub-total				-	
Addition Contingency			20%	0	
ADDITION SUB-TOTAL				-	

BUILDING DEMOLITION COSTS	Quantity	Unit	Cost / Unit	Sub-Total	REMARKS
Demolish Modular classroom structure		ea	15,000.00	-	
Remove associated utilities		ea	4,000.00	-	
Site Restoration		ea	1,500.00	-	
Sub-total				-	
Building Demolition Contingency			20%	-	
BUILDING DEMOLITION SUB-TOTAL				-	
TOTAL BUILDING DEMOLITION COSTS				-	

## SITE WORK COSTS

SITE ACQUISITION	Quantity	Unit	Cost / Unit	Sub-Total	REMARKS
Site Purchase w/ residential building	0	ea		-	
Site Purchase - vacant lot	0	ea		-	
Site Demo & Site Prep	0	acre	130,000.00	-	
Sub-total Sub-total				-	
Site Acquisition Contingency			20%	0	
SITE ACQUISITION SUB-TOTAL				-	
SITE WORK	Quantity	Unit	Cost / Unit	Sub-Total	REMARKS
Site Work Allowance	1	LS	2,500,000	2,500,000	
Sub-total				2,500,000	
Site Work Contingency			20%	500,000	
SITE WORK SUB-TOTAL				3,000,000	
TOTAL SITE WORK COSTS		•		3,000,000	·

FURNITURE & EQUIPMENT ALLOWANCE	Quantity	Unit	Cost / Unit	Sub-Total	REMARKS
Furniture & Equipment Allowance	1	LS	1,670,000	1,670,000	
Sub-total Sub-total				1,670,000	
Furniture & Equipment Contingency			20%	334,000	
FURNITURE & EQUIPMENT SUB-TOTAL				2,004,000	
TOTAL FURNITURE & EQUIPMENT COSTS				2,004,000	

SUB-TOTAL BUILDING + BUILDING DEMO + SITE WORK SOFT COSTS
FURNITURE & EQUIPMENT ALLOWANCE

23,712,731 2,004,000

GRAND TOTAL 30,459,277

## **Proposed Addition & Reconstruction**

The key objective is to provide an addition consisting of one physical education teaching station and two additional classrooms, changing and toilet rooms, along with parking, infrastructure rehabilitation consisting of roofing work, Mechanical, Electrical and Plumbing rehabilitation, toilet room renovations and associated interior finish work as related to the proposed addition.

## **Major Scope Line Items:**

•	New Addition	\$ 2,800,000
•	(One physical education teaching station and two classrooms) Reconstruction work	\$ 3,700,000
•	(Roofing, toilet room renovations, Mechanical, Electrical and Plumbing work) Site Improvements	\$ 850,000
•	(Parking) Furniture and Equipment (Salactive office and classroom furniture)	\$ 150,000
•	(Selective office and classroom furniture) Soft Costs (A/E fees, CM fees, surveys, testing, legal, administrative and program costs)	\$ 1,500,000

## TOTAL PROBABLE CONSTRUCTION BUDGET

\$ 9,000,000

For general comparison, the 'Traditional MCA Approach' preliminary calculation summary page has been provided to the right (see Vol. 3 Supplementary Appendix for supporting detail back-up). The RCSD has requested SED to allow as eligible scope consistent with the preferred Test Fit concepts under an Extended MCA for complete Projects in a single Phase, rather than the multiple Phases that would be required in the Traditional Approach.

			CAPACI	ITY CALCULATION	N .					Page 1	of	: !
School District / E	BOCES	Rocheste	· City School Distr	rict				Date	3/8/20	16		
Project Control N	lumber						-	Project N	lanager			
Building	School With	out Walls				Project Type	New Buildi	_	Х	Add/Alt		
Grade Levels District Aid Ratio	9 - 12			Site Size		Usable Acres		Site Varia	nce	Yes	No	L
Architect / Engine	eer	SWBR Arc	hitects				Phone #	585	-232-83	00		
SD / BOCES Contr	ract						Phone #					
			BAU Summary		Existing		New	Projected	l Enrollr	nent		
			Grades			1		Gr.	to	5 yrs =		_
				9 12	520		32					_
			Special Ed		0	]	30					
Calculation of Bui	ilding Aid Usir	ng Cost Intex	for				Monroe Co	unty				
Regional Cost Fac	_	· ·					1.0					
						Dec-15						
6 Gr.		0	Existing Elemen	itary BAU X		11,252	Building Co	st Index				-
7 - 12 Gr.	52	_	Existing Second	•			Building Co			8	3,776	,56
		0	Existing Special	Education BAU 2	X	33,756	Building Co	st Index				-
	Subtotal Cor	ntract Allowa	ance for Alteration	ns						8	3,776	i,56
		_					7		_			
6 Gr.	52	0	Existing Elemen	,		4,219	Incidental (				100	-
7 - 12 Gr.		0	Existing Second Existing Special	Education BAU	X	8,439					2,193	
	Subtotal Inc	그 idental Allov	vance for Alteration			,	_			2	2,193	3.88
	Total Cost A		Alt						_	1.0	. 070	
	TOTAL COST A	ilowance for	Aiterations						<u> </u>	10	),970	,44
6 Gr.		0	New Elementar	y BAU X			Building Co					-
7 - 12 Gr.		32	New Secondary				Building Co				540	_
	3	80	New Special Edi	ucation BAU X		33,756	Building Co	st Index		1	L,012	.,68
	Subtotal Cor	ntract Allowa	ance for New Spa	ce						1	L,552	.,77
6 Gr.		0	New Elementar	v BAU X		2,250	Incidental (	Cost Index				_
7 - 12 Gr.	3	32	New Secondary	•		4,219					135	,00
	3	30	New Special Edi			8,439	Incidental (	Cost Index			253	•
	Subtotal Inc	idental Allov	vance for New Spa	ace							388	3,17
	Total Cost A	llowance for	New Space							1	L,940	),95
			New					Existing				
	Estimate		Allowance	over (under)		Estimate		Allowa	- nce	over (ur	nder)	)
Construction	2,800,000	0	1,552,776	(1,247,224	<del>)</del>	3,700,000	=	8,776		5,076	_	_
Incidental	560,000		388,178	(171,822	•	1,940,000		2,193			,880	
Total	3,360,000	_	1,940,954	(1,419,046	=	5,640,000	=	10,970		5,330		=
	, ,		, -,	. , -,,,,,		, -,		,	-	-,		_
							Total MCA			12	2,911	.,3

	CA	PACITY CALCUL	ATION	Page 2 of 5
School District / BOCES Building	R School Witho	ochester City So out Walls	chool District	
Existing Secondary S	paces:			
Use or Subject	No. of Rooms	Size (Sq.Ft.)	Maximum Calculation	Capacity <u>Calculated</u>
Agric. Shop & CR			20 Sq.Ft. = 20 max.	
Art	1	1016	45 Sq.Ft. = 25 max.	22
Business Ed.			35 Sq.Ft. = 24 max.	
Computer CR			35 Sq.Ft. = 24 max.	
Distributive Ed.			50 Sq.Ft. = 20 max.	
Keyboarding & Typing			35 Sq.Ft. = 24 max.	
Home & Careers			50 Sq.Ft. = 24 max.	
Music: Classroom Instrumental Vocal	<u> </u>	<u> </u>	25 Sq.Ft. = 30 max. 25 Sq.Ft. x .4 20 Sq.Ft. x .4	
Technology			75 Sq.Ft. = 24 max.	
Mech. Drawing & CADD			35 Sq.Ft. = 25 max.	
Science: General	1	845	30 Sq.Ft. = 30 max.	28

CAPACITY CALCULATION	Page 3 of 5

School District / BOCES Building	Rochester City School District School Without Walls							
Building	SCHOOL WILLIO	out waiis						
Use or Subject	No. of Rooms	Size (Sq.Ft.)	Maximum <u>Calculation</u>	Capacity Calculated				
Earth			30 Sq.Ft. = 30 max.					
Biology	1	866	50 Sq.Ft. = 24 max.	17				
Chemistry	1	1220	50 Sq.Ft. = 24 max.	24				
Physics			50 Sq.Ft. = 24 max.					
Library Reading Room			25 Sq.Ft., max of 15% I.C.					
Physical Ed:								
1st Gym Station (up to 500)			48'x66' (3,168), max. 30					
2nd Gym Station (501-1,000)			48'x66' (3,168), max. 30					
Each Add'l. (500 or fraction)			48'x66' (3,168), max. 30					
Pool			max. 30					
Study Hall			16.5 Sq.Ft., max. of 40% I.C.					
Cafeteria as Study Hall	1	1802	16.5 Sq.Ft. x .7 max.	76				
			Sub-Total P.S.	117				
Interchangeable Classrooms	2 1 1 1 2	>770 598 588 602 606 593	26 Sq.Ft. = 30 max.	60 23 22 23 46 22				

	C.A	APACITY CALCUL	ATION	Page 4 of
School District / BOCES Building	School With	ochester City Scout Walls	hool District	
New Secondary Spac	es:			
Use or Subject	No. of Rooms	Size (Sq.Ft.)	Maximum <u>Calculation</u>	Capacity <u>Calculated</u>
Earth			30 Sq.Ft. = 30 max.	
Biology			50 Sq.Ft. = 24 max.	
			50 Sq.Ft. =	
Chemistry			24 max. 50 Sq.Ft. =	
Physics			24 max.	
Library Reading Room			25 Sq.Ft., max of 15% I.C.	
Physical Ed:	1	3808	48'x66' (3,168),	30
1st Gym Station (up to 500)		3000	max. 30	
2nd Gym Station			48'x66' (3,168), max. 30	
(501-1,000) Each Add'l.			48'x66' (3,168), max. 30	
(500 or fraction) Pool			max. 30	
Study Hall			16.5 Sq.Ft., max. of 40% I.C.	
Cafeteria as Study Hall			16.5 Sq.Ft. x .7 max.	
Gludy Hall			Sub-Total P.S.	30
Interchangeable	2	840	26 Sq.Ft. =	60

	САРАС	CITY CALCULATION		Page 5 of 5
School District / BOCES Building	Roch School Without	ester City School Distri Walls	ct	
Special Education Cla	assrooms			
Existing Spaces:				
Teacher- Student <u>Ratio</u>	No. of Rooms	Size (Sq.Ft.)		Capacity <u>Calculated</u>
15:1	1	398		15
-	-			
12:1 12:1:1 12:1+3:1 8:1:1				
6:1				
		Total Existing - Sp	ecial Education	15
New Spaces: Teacher- Student <u>Ratio</u>	No. of Rooms	Total Existing - Sp Size (Sq.Ft.)	ecial Education  Minimum <u>Size</u>	Capacity
Teacher- Student		Size	Minimum <u>Size</u>	Capacity
Teacher- Student <u>Ratio</u>		Size	Minimum	Capacity
Student <u>Ratio</u>		Size	Minimum <u>Size</u>	Capacity
Teacher- Student <u>Ratio</u>		Size	Minimum <u>Size</u>	Capacity
Teacher- Student Ratio		Size	<b>Minimum</b> <u>Size</u> 770 Sq.Ft.	Capacity
Teacher-Student Ratio		Size	Minimum Size 770 Sq.Ft. 770 Sq.Ft.	Capacity Calculated
Teacher-Student Ratio  15:1  12:1  12:1:1		Size	Minimum Size  770 Sq.Ft.  770 Sq.Ft.  770 Sq.Ft.	Capacity
Teacher- Student Ratio  15:1  12:1  12:1:1  12:1+3:1		Size	Minimum Size 770 Sq.Ft. 770 Sq.Ft. 770 Sq.Ft. 900 Sq.Ft.	Capacity



REHABILITATION	Quantity	Unit	Cost / Unit	Sub-Total	REMARKS
nfrastructure - Exterior Envelope	,				
Roofing - remove and replace (assume asbestos)	1	ls	994,000	994,000	
Roofing - resurfacing		sf	12	-	includes removing gravel, new flashing
Exterior Windows				-	00 - 17 - 1
Exterior Windows - Aluminum	1	LS	162,000	162,000	with screens
Exterior Doors			,,,,,,,	-	
Exterior Door replacement	1	LS	36,000	36,000	includes hardware
Exterior Walls - Masonry rehabilitation (Minor)	1	LS	60,000	60,000	
Exterior Steps Rehabilitation		LS	10,000	10,000	
Skylight Replacement	_	sf	100	-	
Sloped glazing system		sf	72	_	
Louver & Grille Replacement		sf	50	_	
exterior - other		5.	30	_	
Exterior - masonry cleaning, Brick, Stone	l	SQ	3.00	_	SureKlean
Man Lift		per/day	700.00	-	- Darencan
nterior Alterations		pc./uuy	,00.00		
Light	12972	sf	20.00	259,440	
Moderate	12123		50.00	606,150	
Heavy		sf	70.00	000,130	
Structural		sf	110.00	-	
Structural reconstruction work - Other	U	sf	40	_	
Foundation Rehabilitation & Damproofing		sf	10	_	
Demolish Gym Balcony		LS	40,000		
Warming Kitchen Modernization (excl MEP & equip)		LS	95,000	-	
Premium to provide terrazzo flooring at corridor		sf	95,000	-	
Corridor locker replacement		ea	250		Add sloped top
· ·		ea	535		Add sloped top
PE locker replacement - heavy duty			535		Add sloped top
Sloped locker top		ea			
Stage Rigging & Curtains - Elementary School		LS	250,000	-	
Stage Rigging & Curtains - Secondary School		LS	400,000		
Elevator Rehabilitation	-	LS	115,000	- 200 000	
nfrastructure - Asbestos Abatement	1	LS	200,000	200,000	
nfrastructure - Plumbing		LS	211,130	211,130	
nfrastructure - HVAC		LS	269,900	269,900	
nfrastructure - Electrical		LS	277,300	277,300	
nfrastructure - DWT	1	LS	125,000	125,000	
three l	-		1	2 240 222	
Sub-total				3,210,920	
Rehabilitation Contingency			20%	642184	
REHABILITATION SUB-TOTAL				3,853,104	
ADDITION COSTS	Quantity	Unit	Cost / Unit	Sub-Total	REMARKS
Citchen Addition		sf	500.00	-	
Classroom Addition	8,867	sf	260.00	2,305,420	
mpacts to existing building due to addition	1	LS	100,000.00	100,000	
sub-total				2,405,420	
Addition Contingency			20%	481,084	
ADDITION SUB-TOTAL	l		1	2,886,504	

BUILDING DEMOLITION COSTS	Quantity	Unit	Cost / Unit	Sub-Total	REMARKS
Demolish Modular classroom structure		ea	15,000.00	-	
Remove associated utilities		ea	4,000.00	-	
Site Restoration		ea	1,500.00	-	
Sub-total				-	
Building Demolition Contingency			20%	-	
BUILDING DEMOLITION SUB-TOTAL				-	
TOTAL BUILDING DEMOLITION COSTS				-	

SITE WORK COSTS					
SITE ACQUISITION	Quantity	Unit	Cost / Unit	Sub-Total	REMARKS
Site Purchase w/ residential building	(	ea		-	
Site Purchase - vacant lot	(	ea		-	
Site Demo & Site Prep	(	acre	130,000.00	-	
Sub-total				-	
Site Acquisition Contingency			20%	0	
SITE ACQUISITION SUB-TOTAL				-	
SITE WORK	Quantity	Unit	Cost / Unit	Sub-Total	REMARKS
Site Work Allowance	1	. LS	530,000	530,000	
Sub-total				530,000	
Site Work Contingency			20%	106000	
SITE WORK SUB-TOTAL				636,000	
TOTAL SITE WORK COSTS				636,000	

FURNITURE & EQUIPMENT ALLOWANCE	Quantity	Unit	Cost / Unit	Sub-Total	REMARKS
Furniture		1 LS	125,000	125,000	
Kitchen Equipment		LS	350,000	-	
Sub-total				125,000	
Furniture & Equipment Contingency			20%	25,000	
FURNITURE & EQUIPMENT SUB-TOTAL				150,000	
TOTAL FURNITURE & FOLIDMENT COSTS					

SUB-TOTAL BUILDING + BUILDING DEMO + SITE WORK
SOFT COSTS
20%
1,475,122
FURNITURE & EQUIPMENT ALLOWANCE
150,000

186 GRAND TOTAL 9,000,730

## PHASE II STRATEGIC PLAN - ENROLLMENT TRENDS

## **ENROLLMENT ANALYSIS**

The District's enrollment projections show that the enrollment for grades  $Pre \ K - 3^{rd}$  are relatively flat, while the enrollments for grades  $7^{th} - 12^{th}$  continue to decline. The flat enrollment at the  $Pre \ K - 3^{rd}$  grade level is significant to the master planning because the current  $Pre \ K - 3^{rd}$  grade enrollment fills 97% of the available  $Pre \ K - 3^{rd}$  grade seats. This does not leave much flexibility and limits the number of primary grade seats that can be eliminated as part of the overall right sizing of facilities.

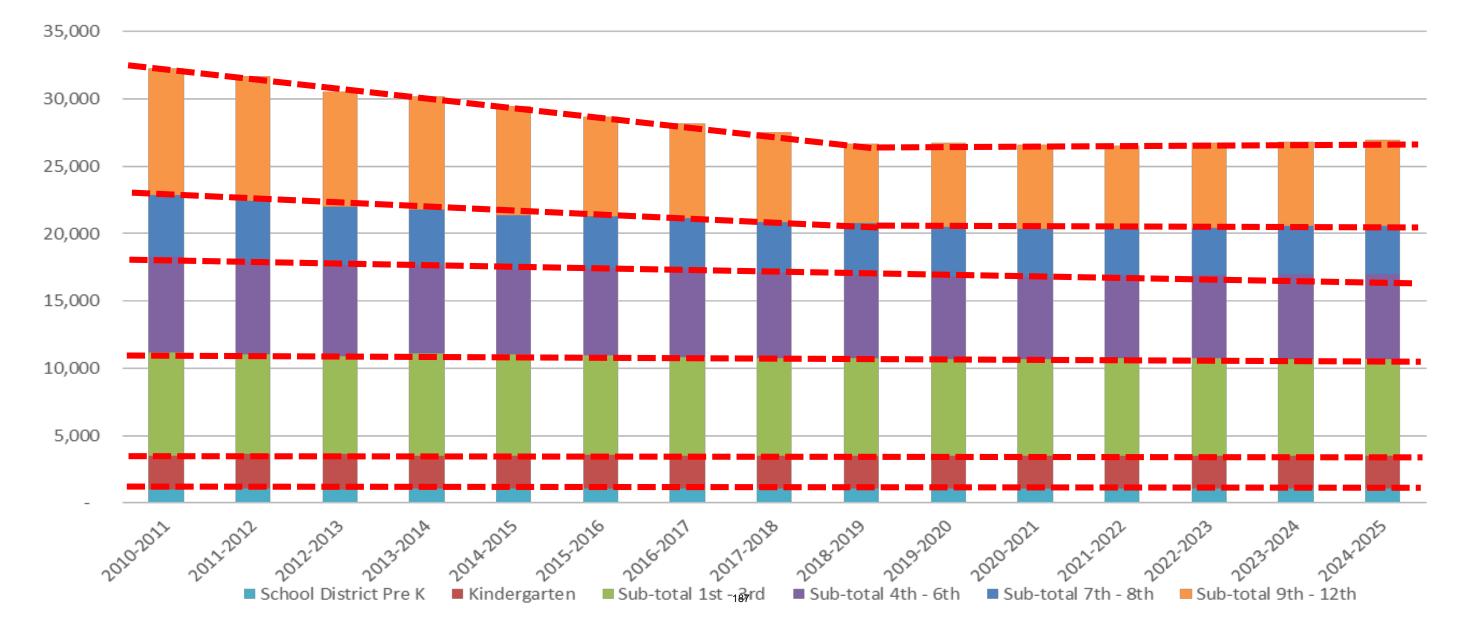
The larger decreases in the secondary grade levels provide a different challenge, because the secondary buildings are much larger than the elementary, and are often more substantially built and on larger sites, making them good candidates for continued use. Surplus space in the secondary buildings should be evaluated to house programs that are currently in leased space.

## **FACILITIES SHOULD ACCOMMODATE PLAN FOR SUCCESS**

The modest decreases at grades  $4^{th} - 6^{th}$  present a unique issue which is compounded by the larger class sizes planned for those grade levels. The increase in planned class size from 22 to 26 does not allow for a decrease in the number of  $4^{th} - 6^{th}$  grade classes in each individual school. The District's plan for success requires an equivalent number of classroom per grade level in the Elementary Schools.

Success at the secondary grade levels will stem the decrease in enrollment because the drop-out rate will be reduced, the succession rate will increase, and families will remain in the District at higher numbers. The right sizing of the Secondary Schools should be based on enrollment projections that plan for success, rather than statusquo.

## RCSD Pre K - 12th Enrollment



## PHASE II STRATEGIC PLAN - ENROLLMENT TRENDS

## **PLANNED OPERATING CAPACITY ANALYSIS**

The RCSD identified the following class sizes for planning purposes:

Grade Level	Maximum Class Size for planning purposes		
Pre-Kindergarten (Half-Day)	18 Students		
Kindergarten (Full Day)	22 Students		
Grades 1 – 3	22 Students		
Grades 4 – 6	26 Students		
Grades 7 – 8	28 Students		
Grades 9 – 12	28 Students		
Self-Contained Special Education	Per Student Teacher Ratio (e.g.: 12:1-1, 8:1-2, 6:1-4)		

The planned operating capacity for each school was calculated using the class sizes above. Planning to the maximum capacity does not allow the District adequate flexibility, nor would it allow the District to have physical space for smaller class sizes consistent with smaller class size initiatives. Conversely, if schools are enrolled at less than 85% of the target operating capacity, then the building is not being efficiently utilized which requires resources that should be directed toward teaching and learning to be spent on facilities .

#### 2015 - 2016 OPERATING CAPACITY

The school building room uses were inventoried. A summary of the room uses and floor plans for each building are included in the appendix. Using the class size factors above, the 2015 – 2016 operating capacity is as follows:

Grade Level	Target Operating	2015 – 2016	Difference	% Enrollment /
	Capacity	Enrollment	Target minus	Target Operating
			Enrollment	Capacity
Pre-Kindergarten (Full-Day)				
	1,080	1,050	30	97%
Kindergarten (Full Day)				
	2,475	2,390	85	97%
Grades 1 – 3				
	7,381	7,119	262	96%
Grades 4 – 6				
	7,514	5,865	1,649	78%
Grades 7 – 8				
	4,200	3,653	547	87%
Grades 9 – 12	8,596			
	*Not including			
	unassigned CR's	7,529	1,067	88%
Self-Contained Special		1,845		
Education	2,341	*2014-15 data	496	79%
TOTAL				
	33,587	29,451	4,136	88%

It should be noted that the above operating capacity includes all modular classrooms and sub-standard basement classrooms. Also, there is significant variation from school to school in the way certain specialty subject areas and ancillary functions are housed. For example, many schools do not have a dedicated room for OT / PT, so that program is delivered in hallways and other shared spaces. These and similar facility inequities are common

because many of the older and smaller schools simply lack adequate room. Refer to the School Statistics Chart for a detailed summary of the quantity and type of spaces in the Elementary and Pre K – 8 school buildings.

# IMPACT OF MODULAR CLASSROOMS, BASEMENT CLASSROOMS AND CHANGING EDUCATIONAL PROGRAM REQURIEMENTS ON OPERATING CAPACITY

## **MODULAR CLASSROOMS**

In 2015-2016, the District has 36 modular classrooms housing a variety of functions including Pre-K rooms, general use classrooms, specialty subject classrooms, agency space and other program spaces. This number of modular classrooms houses the equivalent of approximately 850 students. In other words, if the modular classrooms are removed in their entirety and those functions housed in comparable space within the existing school buildings, the overall operating capacity of the District would decrease by 850 students.

## SUB-STANDARD BASEMENT CLASSROOMS

In 2015-2016, the District has approximately 39 substandard basement classrooms housing a variety of functions including Pre-K rooms, general use classrooms, specialty subject classrooms, agency space and other program spaces. This number of sub-standard basement classrooms houses the equivalent of approximately 900 students. In other words, if these functions currently housed in sub-standard basement classrooms are relocated to comparable spaces on the above grade floors of the existing school buildings, the overall operating capacity of the District would decrease by 900 students.

## IMPACT OF CHANGING EDUCATIONAL PROGRAM REQUIREMENTS

It is important to understand the impact of full day Pre-K and kindergarten, reduced class sizes, self-contained special education classes and other ancillary spaces on the historical operating capacity of Rochester's schools. The following educational programs have increased over time and occupy net educational space, but do not increase a buildings operating capacity:

- In-School Suspension Room
- ELA and Math Specialist rooms
- ESOL Rooms
- Special Education Resource Rooms
- OT/PT Room
- Computer Labs
- Outside Agency rooms

The following program changes have resulted in a net reduction of operating capacity:

- Full Day Pre K and Kindergarten
- Self-Contained Special Education Classrooms
- Class size reductions

Two examples of the impact that changing educational program requirements has on the District's operating capacity are as follows:

- The creation of one In-school suspension room per Elementary school decreases the overall elementary school operating capacity by 1,000 students.
- The creation of one computer lab per elementary school decreases the overall elementary school operating capacity by 1,000 students.

## PHASE II STRATEGIC PLAN - ENROLLMENT TRENDS

## **OPERATING CAPACITY REDUCTIONS SINCE 2012 – 2013**

RCSD has taken assertive action to reduce its surplus operating capacity. Five buildings have been retired since 2012 – 2013. In addition, the effect of Full Day Pre-Kindergarten and the number of buildings "off-line" due to FMP construction and other factors has brought the current enrollment to with 85% of the planned operating capacity.

Note that the primary grade levels have a much tighter ratio of enrollment to planned operating capacity. This provides very little flexibility at those grade levels.

Planned Operating Capacity Reductions since 2012	Zone	2012-2013 Operating Capacity w/ 1/2 day PK	Reduced Capacity due to Full Day PK	Off line (Constr / Vacant / Sub-let)	Capacity of Buildings Retired	2015-2016 Planned Operating Capacity	Capacity in Modulars & Sub- standard basements	Cap	
School Building / Benness Mann	2015 - 2016 Grade Levels								
School Building / Program Name  01 - Martin B. Anderson School	F	s	386	18			368		
02 - Clara Barton School	Pre K, K - 6 Pre K, K - 6	5	616	54			562		
03 - Nathanial Rochester Community School	K-8	s	818	9.7			818	-	1
04 - George Mather Forbes School	K-8	5	562				562	2:	
05 - John Williams School	Pre K, K - 8	NW	733	18			715		1
06 - Dag Hammarskjold School (Swing Space for CSR #15)	K-6	NE	618	36			582		
07 - Virgil 5. Grissom School	Pre K, K - 6	NW	682	18			664	i	
08 - Roberto Clemente School	Pre K, K - 8	NE	788				788		1
09 - Dr. Martin Luther King School	Pre K, K - 6	NE	892	18			874		1
10 - Walter Cooper School (Former School #37)	Pre K, K - 6	cw	417	18			399		
12 - James P.B. Duffy School	Construction	S	928		928		0		
15 - The Children's School of Rochester	Construction	cw	332		332	1	0		
16 - John Walton Spencer School (as 3/2 strand per study)	Off line - see FTLC	s	696	36	660		0		
17 - Enrico Fermi School	Pre K, K - 8	NE	828	54	7.000		774	2	1
19 - Dr. Charles T. Lunsford School	Pre K, K - 8	S	555	36			519		1
20 - Henry Lomb School	Pre K, K - 6	CW	438	18			420		
22 - Lincoln School	Pre K, K - 6	NE	699	54		645	0		+
23 - Francis Parker School	Pre K, K - 6	s	376				376		
25 - Nathaniel Hawthorne School	Pre K, K - 6	NE	426	36			390		
28 - Henry Hudson School (per LaBella plans)	K-8	NE	752				752		1
29 - Adelia E. Stevenson School	7 - 8 SpEd	s	528	36			492		+
33 - Audubon School	Pre K, K - 6	NE	1394	108			1286		1
34 - Dr. Louis A. Cerulli School	Pre K, K - 6	NW	520	18			502		
35 - Pinnacle School	K - 6	5	525				525		
36 - Henry W. Longfellow School	Pre K, K - 6	NE	534	54		480	0		1
39 - Andrew J. Townson School	Pre K, K - 6	NE	729	36			693		$^{\dagger}$
41 - Kodak Park School	Pre K, K - 6	NW	672	36		Y	636		1
42 - Abelard Reynolds School	Pre K, K - 6	NW	558	18			540		
43 - Theodore Roosevelt School	Pre K, K - 6	NW	656	36			620	j	
44 - Lincoln Park School	Pre K, K - 6	S	608	54			554		
45 - Mary McLeod Bethune School	Pre K, K - 8	NE	724	18			706		
46 - Charles Carroll School	Pre K, K - 6	NE	383				383		
50 - Helen Barrett Montgomery School	Pre K, K - 8	NE	800	18		8	782		
52 - Frank Fowler Dow School	Pre K, K - 5	NE	395				395		
54 - Flower City School (former School #30)	K-6	cw	530				530		
Flower City Park (Leased)	K - 6	CW	348			348	0		
57 - Early Childhood School of Rochester	Pre K - 2	cw	270	18			252		
58 - World of Inquiry School	K - 12	CW	972				972		1
Dr. Freddie Thomas learning Center									
53 - Montessori Academy	Pre K, K - 6	CW	344				344		1
Swing Space for 16 - John Walton Spencer	Pre K, K - 8	S	724	36			688		6
Wilson Foundation Campus									
Joseph C. Wilson Magnet High School Foundation Academy	Pre K, K - 4 / 7 - 8	cw	654	18			636		1
Rochester Early College International High School	9-12	cw	432				432		
Thomas Jefferson Campus									
Rochester International Academy	K - 12	cw	396				396		
Swing Space for J.P.B Duffy School #12	K - 6	CW	890				890		8
Franklin Educational Campus									
Lincoln School #22	Pre K, K - 6	NE	809	54			755		
Vanguard Collegiate High School	9 - 12	CW	596				596		1
Integrated Arts & Technology High School	7 - 12	cw	729				729		T

Planned Operating Capacity Reductions since 2012 -	2013	Zone	2012-2013 Operating Capacity w/ 1/2 day PK	Reduced Capacity due to Full Day PK	Off line (Constr / Vacant / Sub-let)	Capacity of Buildings Retired	2015-2016 Planned Operating Capacity	Capacity in Modulars & Sub- standard basements	Capacity used for Swing Spa
School Building / Program Name	2015 - 2016 Grade Levels								
Charlotte Campus	Levels		-						
Unassigned rooms @ Charlotte (CHS)	9-12	cw	329				84		
Leadership Academy for Young Men	7-12	cw	683				928	-	-
East Educational Campus	7-12			9					
H-September 1997 - 1997	e 0	cw	454				454	1	-
East Lower School	6-8	cw	56				56		
East Big Picture	9-10	cw	1072	1		-	1072	-	-
East High School	9 - 12	CVV	1072				1072		
Marshall Campus		cw	1280				1280		1280
Swing Space for James Monroe	7-12	cw	1236	-	1236	-	0		1200
James Monroe	Construction	cw	868		1230		868		-
Joseph C. Wilson Magnet High School Commencement Academy	9-12	cw	800000	o			September		-
School Without Walls	9 - 12	CW	280	12 12		-	280		
Douglass Campus	- Constant	90.11	The same of				nec	-	
Northeast College Prep HS at Frederick Douglass	9-12	CW	760	× .			760		
Northwest College Prep HS at Frederick Douglass	7 - 8	cw	247				247		
School of the Arts	7 - 12	cw	1159	4		-	1159		
Edison Educational Campus									-
Edison Career & Technology High School	9 - 12	CW	1548				1548	-	
Pathways to Technology	9 - 10	CW	196				196		
Unassigned rooms at Edison		cw	0				0		
107 N. Clinton	Off line	CW	225		225		0		
175 Martin Street (Leased)						-			
All City High School	9 - 12	CW	392			_	392		
Space leased to Rochester Prep HS	Off line - Sub-let		600		600		0		
30 Hart Street Facility (Leased)									
LyncX Academy	7 - 12	CW	36				36		
North S.T.A.R. Educational Program	7 - 12	cw	36				36		
30 Hart Street - OACES			0	0					
30 Hart Street - Young Mothers Program (YM)			0	0					9
30 Hart Street - Interim Health Academy (IHA)			0	0					
30 Hart Street - Home/Hospital Instruction (H/H)			0	0					
30 Hart Street - Rochester Teacher Center			0	0					
Austin Street (Leased)	9-12	CW	120			120	0		
Josh Lofton	9 - 12	CW	500			500	0		
Sub-total - Planned Operating Capacity	table to a		41,339	972	3,981	2,093	34,293	1,750	3,44
Reduced Capacity due to Full Day PK				40,367					
				40,507	(0.000 - 0.000 - 0.000				
Reduced Capacity due to Full Day PK + Buildings Off Line					36,386				
Reduced Capacity due to Full Day PK + Buildings Off Line + Retired	Buildings					34,293			
2015-2016 Planned Operating Capacity							34,293		
Includes capacity of existing modular and substandard basement of 2015-2016 Pre K - 12 Enrollment (in District Manage							29,392		
Difference	enn autori Storania (V.						4,901		
% Enrollment / Capacity Future Reduced Capacity if modular classrooms and sub-standard	basement						85.7%		
classrooms are eliminated								32,543	
Future Reduced Capacity once Swing Space Capacity is no longer n	eeded								29,10

## PHASE II STRATEGIC PLAN - SPECIAL EDUCATION ENROLLMENT ANALYSIS

## **ENROLLMENT ANALYSIS**

# NUMBER OF SPECIAL EDUCATION STUDENTS 2014 – 2015 SCHOOL YEAR

Total Pre-K – 12	# of K – 12 Special	% Special Education	# of Self-Contained	% Self-Contained
Enrollment	Education Students	Students / Total	Special Education	Special Education
2014 – 2015		Enrollment	Students	Students
29,451	4,667	15.8%	1,845	6.3%

This report breaks out the number of self-contained special education classrooms because of the impact that self-contained special education classrooms have on the overall operating capacity. For the purpose of this study, the operating capacity of an integrated co-teaching classroom is the same as a general classroom.

# NUMBER OF SELF-CONTAINED SPECIAL EDUCATION STUDENTS BY GRADE 2014 – 2015 SCHOOL YEAR

The table below show the total number of self-contained special education students by grade and program. The sub-total by grade is compared to the total enrollment by grade. This information is used to develop the percentage factors to be applied to the overall enrollment for the purpose of projecting the number of self-contained special education students.

Grade	Total Enrollment	SC Sp Ed Enrollment	% SC Sp Ed / Total
School District Pre K	1,050	0	0%
К	2,482	92	3.7%
1 <sup>st</sup>	2,478	99	4.0%
2 <sup>nd</sup>	2,530	134	5.3%
3 <sup>rd</sup>	2,438	139	5.6%
4 <sup>th</sup>	2,222	160	7.2%
5 <sup>th</sup>	2,037	163	8.0%
6 <sup>th</sup>	2,096	167	8.0%
7 <sup>th</sup>	1,989	148	7.4%
8 <sup>th</sup>	1,969	157	8.0%
9 <sup>th</sup>	2,815	260	9.2%
10 <sup>th</sup>	2,115	132	6.2%
11 <sup>th</sup>	1,602	90	5.6%
12 <sup>th</sup>	1,583	104	6.6%
TOTAL	29,451	1,845	6.3%

## PROJECTED ENROLLMENT WITH SELF-CONTAINED SPECIAL EDUCATION BREAKDOWN

Due to the impact that self-contained special education classrooms have on the operating capacity of a school, the number of self-contained special education students was broken out separately. The breakdown was based on the percentage of self-contained special education students applied to the maximum projected enrollment by grade level. The result is summarized below:

## PROJECTED ENROLLMENT – SELF-CONTAINED SPECIAL EDUCATION BREAKDOWN

Grade Level	Projected Enrollment Years 5, 8 and 10	% in self-contained special education classrooms	# of Students in self- contained special education	Remainder of Students
	,		classrooms	
Pre –K (School				
District Based)	1,080	0%	0	1,080
Kindergarten	2,438	4.0%	98	2,340
Grades 1 – 3	7,188	5.1%	367	6,821
Grades 4 – 6	6,106	8.0%	488	5,618
Grades 7 – 8	3,515	8.1%	285	3,230
Grades 9 – 12	6,357	9.0%	573	5,784
TOTAL	26,684	7.78%	1,811	24,873

The projected enrollment above is used to evaluate the planned operating capacity to enrollment fit of the option presented.



# PHASE II STRATEGIC PLAN - BUILDING AREA, PROJECT COST & MAXIMUM COST ALLOWANCE SUMMARY

							Optio	n 1						
School Building / Program Name Phase 2 Recommended Schools Highlighted	Option 1	Zone	Planned Operating Capacity	BAU	MCA (Dec 2015 \$)	Existing Managed Bldg Area	Demo	Addition Area	Retire	Total Building Area	Estimated Project Cost (2016\$)	Building Aid Allowance (Dec 2015 \$)	Requested Extended MCA	Comments
01 - Martin B. Anderson (15 - Children's School of Rochester)	Pre K, K - 6	S	398	625	\$ 10,160,556	48,335	(3,520)	13,000	-	57,815	\$ 21,000,000	10,160,556	20,321,112	Phase 2
02 - Clara Barton School	Pre K, K - 6	S	622	979	\$ 17,092,351	80,209	(2,016)	13,755	-	91,948	31,000,000	17,092,351	34,184,701	Phase 2
03 - Nathanial Rochester Community School	K - 8	S	818	1117	\$ 18,905,115	112,550	-	3,025	-	115,575	28,144,840	18,905,115		
04 - George Mather Forbes School	Pre K, K - 6	S	398	674	\$ 11,252,563	69,014	(7,726)	9,435	-	70,723	28,000,000	11,252,563		Phase 2
05 - John Williams School	Pre K, K - 8	NW	760	1134	\$ 20,859,068	125,874	-	-	-	125,874	-	-		NA Phase 1
06 - Dag Hammarskjold (22 - Abraham Lincoln School)	Pre K, K - 6	NE	776	877	\$ 13,563,161	67,737	(1,760)	14,863	-	80,840	27,000,000	13,563,161	27,126,322	Phase 2
07 - Virgil S. Grissom School	Pre K, K - 6	NW	582	873	\$ 13,939,540	69,962	(1,760)	10,928	-	79,130	24,000,000	13,939,540	27,879,080	Phase 2
08 - Roberto Clemente School	Pre K, K - 8	NE	760	1133	\$ 19,121,154	96,873	-	480	-	97,353	12,793,282	12,793,282		
09 - Dr. Martin Luther King School	Pre K, K - 6	NE	698	1078	\$ 17,137,921	130,527	-	-	-	130,527	30,990,362	17,137,921		
10 - Walter Cooper School (Former School #37)	Pre K, K - 6	cw	398	624	\$ 10,147,054	53,591	(6,048)	24,187	-	71,730	27,000,000	10,147,054	20,294,107	Phase 2
12 - James P.B. Duffy School	K - 8	S	928	1232	\$ 22,078,766	129,319	-	-	-	129,319	-	-		NA Phase 1
15 - Building	Building Closed, See #1	CW	0	0	\$ -	41,675	-	-	(41,675)	-	-	-		Retire
16 - John Walton Spencer School	Pre K, K - 6	S	582	843	\$ 13,964,857	74,716	(4,032)	14,412	-	85,096	29,000,000	13,964,857	27,929,714	Phase 2
17 - Enrico Fermi School	Pre K, K - 8	NE	760	1192	\$ 21,818,853	125,826	-	-	-	125,826	-	-		NA Phase 1
19 - Dr. Charles T. Lunsford School	Pre K, K - 8	S	510	899	\$ 15,159,872	103,482	-	-	-	103,482	33,120,422	15,159,872		
20 - Henry Lomb School	Pre K, K - 6	CW	398	707	\$ 11,698,142	54,980	-	14,844	-	69,824	23,499,352	11,698,142		
23 - Francis Parker School	Pre K, K - 6	S	360	518	\$ 7,855,021	47,591	-	10,947	-	58,538	19,655,655	7,855,021		
25 - Building	Building Closed, See FTLC	NE	0	0	\$ -	36,862	(1,760)	-	(35,102)	-	-	-		Retire
28 - Henry Hudson School	K - 8	NE	772	1161	\$ 21,413,236	93,690	-	-	-	93,690	-	-		NA Phase 1
29 - Adelia E. Stevenson School	Pre K, K - 6, 7 - 8 SpEd	S	488	860	\$ 14,481,324	89,789	-	-	-	89,789	29,178,953	14,481,324		
33 - Audubon School	Pre K, K - 6	NE	1298	1856	\$ 27,470,633	190,699	-	-	-	190,699	-	-		NA Pre-Phase 1
34 - Dr. Louis A. Cerulli School	Pre K, K - 6	NW	582	820	\$ 12,793,524	62,685	(1,760)	15,834	-	76,759	26,546,374	12,793,524		

# PHASE II STRATEGIC PLAN - BUILDING AREA, PROJECT COST & MAXIMUM COST ALLOWANCE SUMMARY

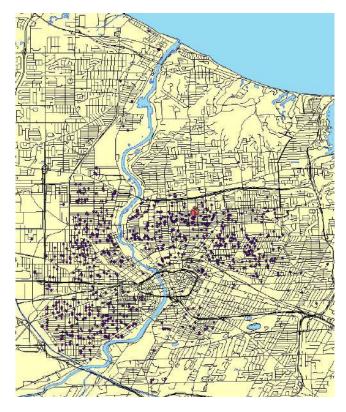
							Optio	n 1						
35 - Pinnacle School	Pre K, K - 6	S	582	829	\$ 12,915,046	71,199	-	12,244	-	83,443	27,294,389	12,915,046		
39 - Andrew J. Townson School	Pre K, K - 6	NE	582	820	\$ 13,223,913	81,818	-	-	-	81,818	26,797,218	13,223,913		
41 - Building	Building Closed, See Marshall	NW	0	0	\$ -	76,746	(3,529)	-	(73,217)	-	-	-		Retire
42 - Abelard Reynolds School	Pre K, K - 6	NW	398	667	\$ 11,158,046	65,643	-	-	-	65,643	21,814,128	11,158,046		
43 - Building	Building Closed, See Marshall	NW	0	0	\$ -	83,474	(5,794)	-	(77,680)	-	-	-		Retire
44 - Building	Building Closed	S	0	0	\$ -	81,231	-	-	(81,231)	-	-	-		Retire
45 - Mary McLeod Bethune School	Pre K, K - 8	NE	760	1014	\$ 17,759,092	105,248	-	-	-	105,248	13,598,272	13,598,272		
46 - Charles Carroll School	Pre K, K - 6	NE	398	655	\$ 10,565,628	54,589	(2,016)	10,602	-	63,175	22,661,398	10,565,628		
50 - Helen Barrett Montgomery School	Pre K, K - 8	NE	724	1102	\$ 20,061,849	106,296	-	-	-	106,296	-	-		NA Phase 1
52 - Frank Fowler Dow School	Pre K, K - 6	NE	398	660	\$ 10,633,140	59,766	-	14,083	-	73,849	24,451,977	10,633,140		
54 - Flower City School (former School #30)	Pre K, K - 6	cw	398	845	\$ 13,561,473	65,489	(1,800)	1,748	-	65,437	23,000,000	13,561,473	27,122,946	Phase 2
57 - Early Childhood School of Rochester	Pre K - 2	CW	252	305	\$ 5,409,399	23,748	(1,776)	8,112	-	30,084	10,357,515	5,409,399		
58 - World of Inquiry School	K - 12	CW	1034	1233	\$ 24,539,768	133,292	-	-	-	133,292	-	-		NA Phase 1
Dr. Freddie Thomas learning Center				1368	\$ 19,762,450	183,916	-	-	-	183,916	5,000,000	5,000,000		Phase 2
53 - Montessori Academy	Pre K, K - 6	CW	570	0		-					-	-		
25 - Nathaniel Hawthorne School	Pre K, K - 6	CW	388	0		-					-	-		
Wilson Foundation Campus				888	\$ 16,954,795	193,491	-	-	-	193,491	18,542,947	16,954,795		
Joseph C. Wilson Magnet High School Foundation Academy	Pre K, K - 8	CW	836	0		-					-	-		
Rochester Early College International High School	9 - 12	CW	516	0		-					-	-		
Thomas Jefferson Campus				1000	\$ 17,525,153	254,409	-	-	-	254,409	61,468,216	17,525,153		
Rochester International Academy	K - 12	CW	396	0	\$ -	-					-	-		
Unassigned rooms @ Thomas Jefferson Campus	Possible OACES, YM, IHA, HH, LAPC	CW	0	0	\$ -	-					-	-		
Franklin Educational Campus				3385	\$ 65,999,731	448,145	-	23,904	-	472,049	83,775,329	65,999,731		
Elementary School #TBD	Pre K, K - 6	NE	776	0	\$ -	-					-	-		
Vanguard Collegiate High School	9 - 12	CW	600	0	\$ -	-					-	-		
Integrated Arts & Technology High School	7 - 12	cw	900	0	\$ -	-					-	-		

# PHASE II STRATEGIC PLAN - BUILDING AREA, PROJECT COST & MAXIMUM COST ALLOWANCE SUMMARY

							Optio	on 1					
Charlotte Campus				1551	\$ 36,561,968	217,247	-	-	-	217,247	32,597,997	32,597,997	
Leadership Academy for Young Men	7 - 12	CW	928	0	\$ -	-					-	-	I
East Educational Campus				3326	\$ 70,950,049	418,536	-	36,200	-	454,736	55,000,000	55,000,000	Phase 2
East Lower School	6 - 8	CW	522	0	\$ -	-					-	-	
East Big Picture	9 - 10	CW	56	0	\$ -	-					-	-	
East High School	9 - 12	CW	712	0	\$ -	-					-	-	l
Marshall Campus				1353	\$ 21,711,859	242,876	-	-	-	242,876	58,335,570	21,711,859	
Schools #41 + #43	Pre K, K - 6	NW	902	0	\$ -	-						-	
James Monroe	7 - 12	cw	1236	2293	\$ 53,250,090	279,618	-	41,400	-	321,018	54,000,000	53,250,090	Phase 2
Joseph C. Wilson Magnet High School Commencement Academy	9 - 12	CW	956	1339	\$ 28,249,553	241,402	-	-	-	241,402	56,451,879	28,249,553	ı
School Without Walls	9 - 12	cw	366	582	\$ 12,911,670	52,680	-	8,867	-	61,547	9,000,000	9,000,000	Phase 2
Douglass Campus				1657	\$ 36,561,968	181,455	-	-	-	181,455	45,842,724	36,561,968	
Northeast College Prep HS at Frederick Douglass	9 - 12	CW	824	0	\$ -	-						-	
Northwest College Prep HS at Frederick Douglass	7 - 8	CW	412	0	\$ -	-						-	
School of the Arts	7 - 12	CW	1206	1448	\$ 31,055,520	230,472	-	-	-	230,472	30,682,906	30,682,906	
Edison Educational Campus				3434	\$ 76,246,365	506,618	-	-	-	506,618	30,000,000	30,000,000	Phase 2
Edison Career & Technology High School	9 - 12	CW	1508	0	\$ -	-						-	
Pathways to Technology	9 - 12	CW	216	0	\$ -	-						-	

Total 33,632 \$ 948,481,232 6,685,664 (45,297) 302,870 (449,057) 6,494,180 \$ 1,110,029,310 \$ 694,543,249

# Program Biograph: Franklin Educational Campus - Part A



## **Background & Concept**

The Benjamin Franklin School was originally constructed in 1928 as a high school. The building located in the Northeast Quadrant of the City (RCSD Northeast Elementary Choice Zone) is one of the largest buildings in the District and has one of the largest sites with a regulation running track and exhibition athletic fields. Currently, 42 % of the existing classrooms are below the SED minimum floor area criteria (see diagrams). The Franklin Educational Campus is home to three independent schools: Lincoln School 22 (Pre K-6th), the Integrated Arts and Technology High School (Grades 7th-12th), and the Vanguard High School (Grades 9th-12th). The proposed concept includes the construction of a new library, cafe/kitchen, and gym, and 2 new stairway that will allow the Pre-K-6th grade Elementary portion to be separated from the Secondary schools. Basement rooms that are currently used as classrooms will be fully upgraded for occupied uses.

## Infrastructure Issues

The Part A modernization of the Franklin Educational Campus will focus on the construction of the Lincoln School 22 library, cafe, and gymnasium addition, as well as a stairway needed to allow for the separation of elementary and secondary school students. Roof replacement and ongoing masonry rehabilitation will be included as well as mechanical, plumbing and electrical improvements to suit the alterations. The modernization should include the construction of an accessible, secure and identifiable main entrance for the Lincoln School 22.

## Strategic Challenges

The final decision on which Elementary School to relocate to this Campus has yet to be determined by the Board of Education. The planned concept meets all the classroom size standards with respect to the Lincoln School 22. The high school aspects of the Franklin Educational Campus will need modernization in future phases to address building infrastructure components that are nearing the end of their useful life, along with redeveloping the instructional Programmatic aspects to deliver a 21st Century education.

**Note:** A series of representative photos of existing conditions follow.



## **Proposed Program Summary**

Location / Address: 950 Norton Street 14621
Original Date: 1928
Addition Dates: Not Applicable

Existing Building Gross Area: 448,145 gross square feet (gsf) Existing Modular Building Area: NA

Proposed Addition Area: 30,007 gsf
Total Proposed Gross Area: 478,152 gsf
Previous Grade Structure: Pre K – 6th

 $\begin{array}{ll} \mbox{Previous Grade Structure:} & \mbox{Pre K} - 6 th \slash f + 12 th \slash f +$ 

Current 2015-2016 Enrollment: 1,788 Students
Planned Enrollment: 2,276 Students

## Existing Context (



**Site Highlights:** The existing site includes a seperate on-site bus loops, sufficient off street parking, synthetic running track, exhibition athletic fields and playground areas. The concept maintains the current site size and continues the District's investment in the site assets.

## Core Model "Test Fit" Summary

ES - TBD	Pre K	Kindergarten	Grades 1 - 3	Grades 4 - 6	Grades 7 - 8	Grades 9-12	Self Contained
	Classrooms	Classrooms	Classrooms	Classrooms	Classrooms	Classrooms	Special Ed.
Interchangeable Classrooms	3	4	18	18	14	23	9

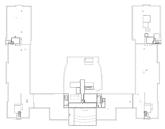
## **Specialized Functions:**

opeoidiized i dilotionis.	
Elementary Science Classroom	0
Secondary Science Classroom	11
Special Education Resource Room	5
Music Classroom - General/Vocal	1
Music Classroom - Instrumental	2
Vocal / Band Ensemble Classroom	1
Art Classroom	3
Computer Classroom	7
Family & Consumer Science	2
Technology Lab / Shop	4
Other Thematic Classroom	1
In School Suspension / ATS	0

Gym	2
Pool	1
Library	2
CSE Office / Conference Roo	0
ELA Specialist Room	0
Math Specialist Room	0
Reading Teacher Room	0
Primary Project Room	1
Social Worker Offic	0
Psychologist Offic	0
OT / PT Room	0
Speech Room	0

ESOL Room	2
Parent Liaison Room	0
Main Office Suit	4
Secure Main Entrance	Yes
Accessible Main Entrance	Yes
School Safety Officer Offi	1
Cafeteria	2
Auditorium	1
Kitchen / Servery	2
Teacher Workroom	2
Parent / PTSA Room	1
Agency Partner Room	0

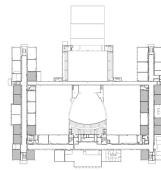
Note: Shadowed classrooms indicate below SED minimum area criteria



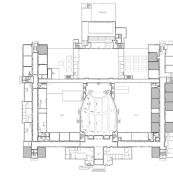
**Existing Fourth Floor** 



**Existing Third Floor** 



**Existing Second Floor** 



**Existing First Floor** 




**Existing Ground Floor** 





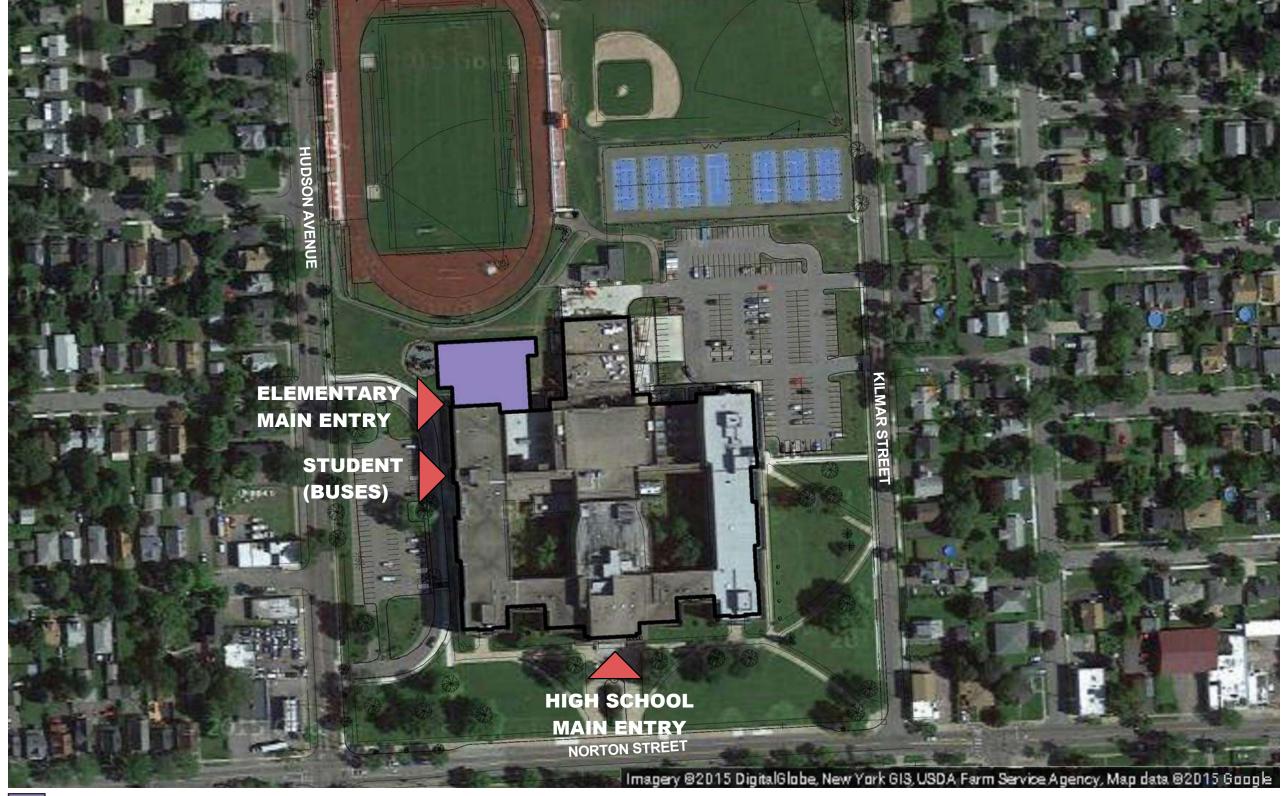












- Proposed New Construction



## **SITE CONTEXT & STRATEGY**

## PHASE II STRATEGIC PLAN

Rochester School Modernization Program

Legend: Light Rehabilitation

Moderate Reconstruction

Heavy Reconstruction

Structural Reconstruction

Addition

Proposed Scope of Work Summary		
Level of Work	Gross Sq. Footage	
Light Rehabilitation	141,548 sf	
Moderate Reconstruction	111,165 sf	
Heavy Reconstruction	103,517 sf	
Structural Reconstruction	2,705 sf	

None

Subtotal

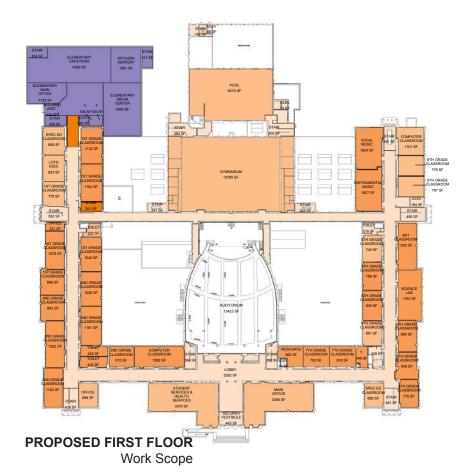
Addition

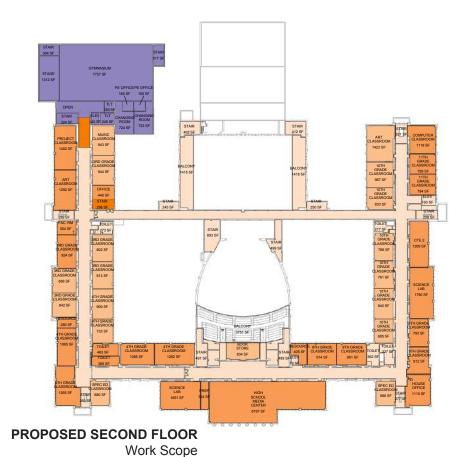
Grand Total	476,523 sf
for School	470,525 51

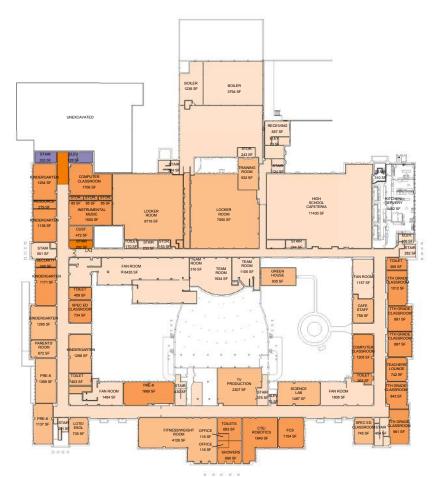
89,210 sf

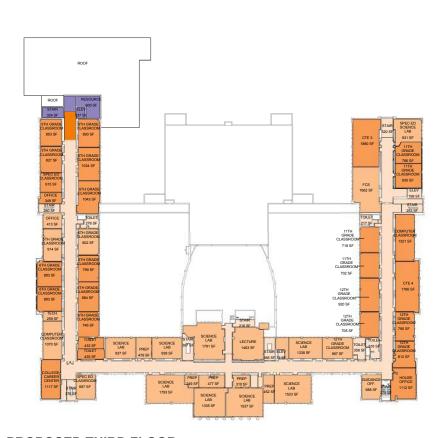
448,145 sf

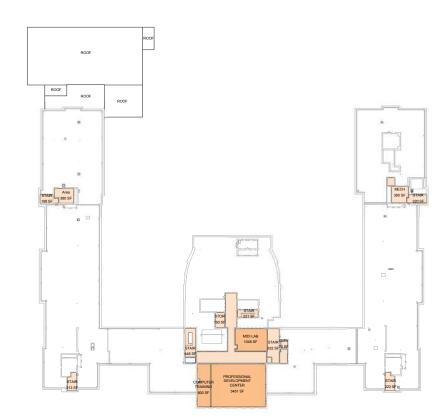
28,378 sf











PROPOSED THIRD FLOOR
Work Scope

PROPOSED FOURTH FLOOR
Work Scope

## **PHASE II STRATEGIC PLAN**

Rochester School Modernization Program

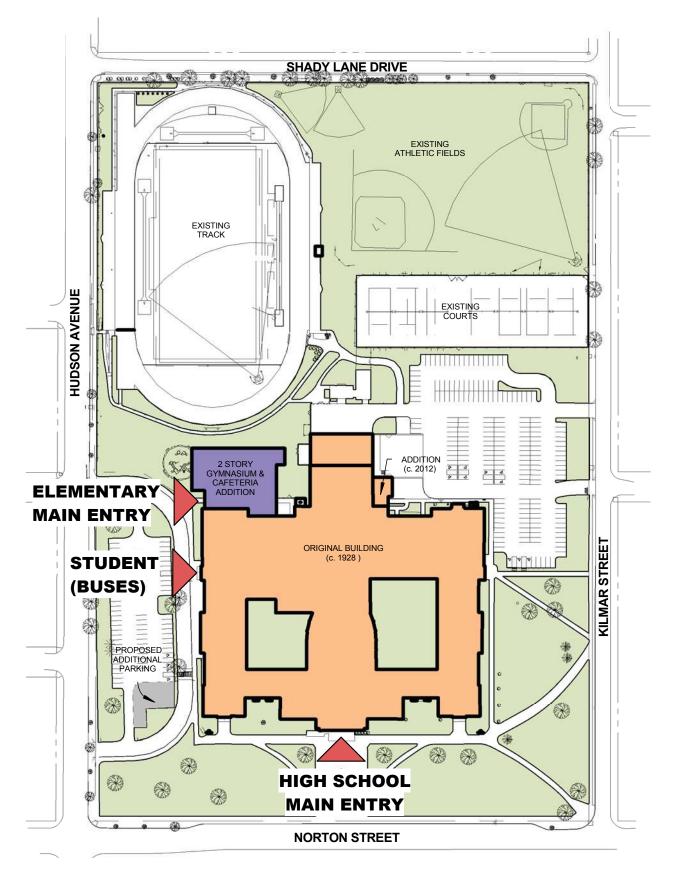
**Strategic Site Considerations:** 

Bus Loop:

Parking:

Exists On-Site

273 Existing Spaces



## **PROPOSED SITE PLAN**

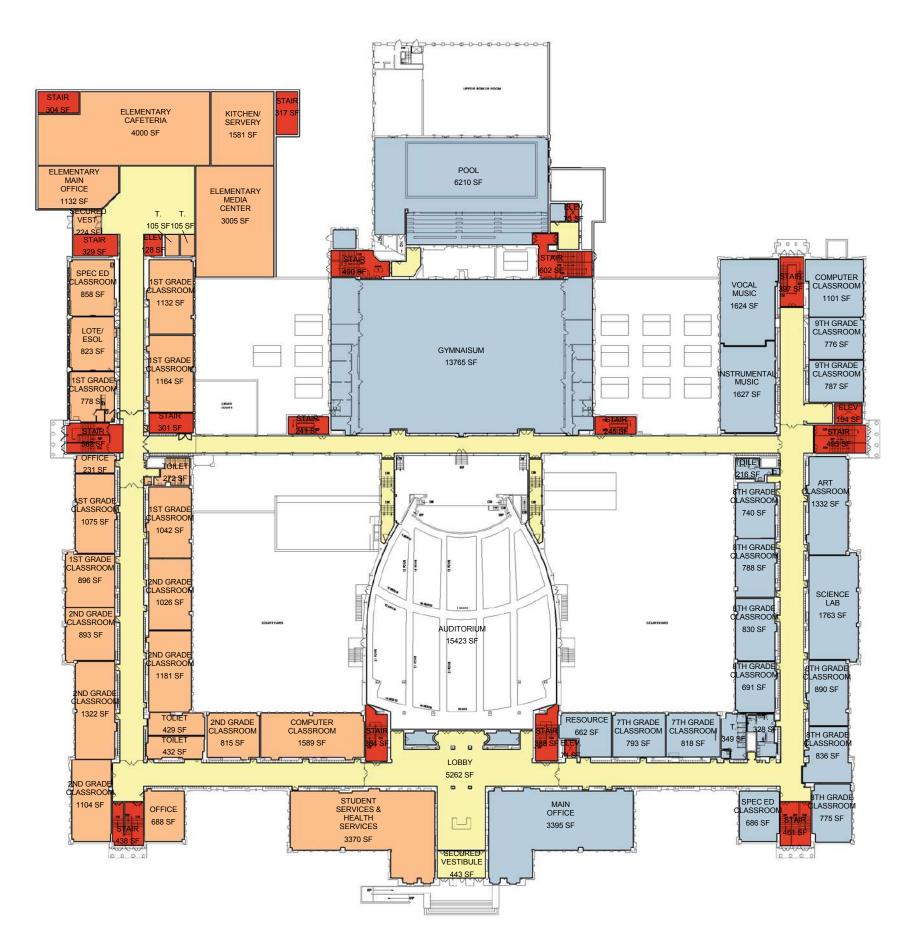
Pre K-6, 9-12 with 6-Strand Program 7-8 with 7-Strand Program





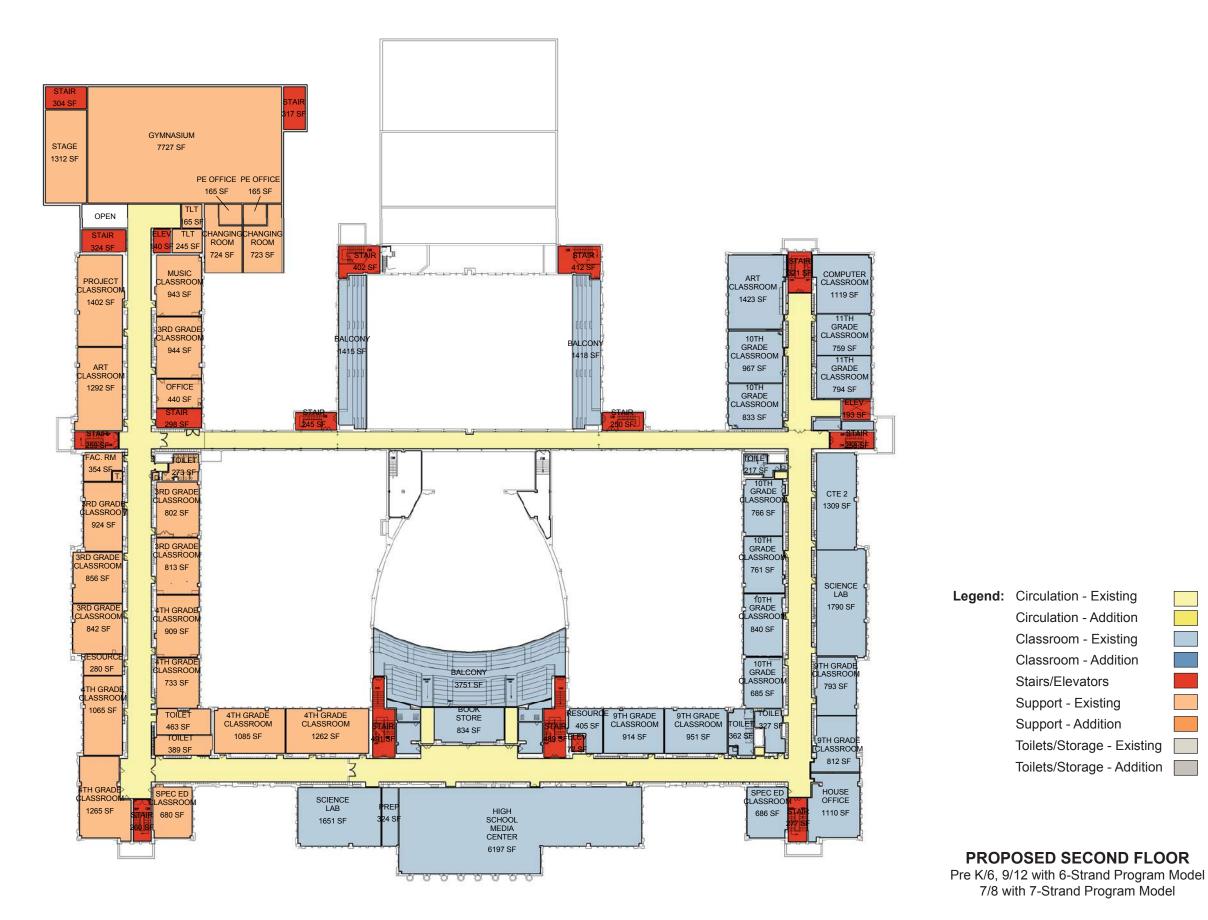
Legend: Circulation - Existing
Circulation - Addition
Classroom - Existing
Classroom - Addition
Stairs/Elevators
Support - Existing
Support - Addition
Toilets/Storage - Existing
Toilets/Storage - Addition

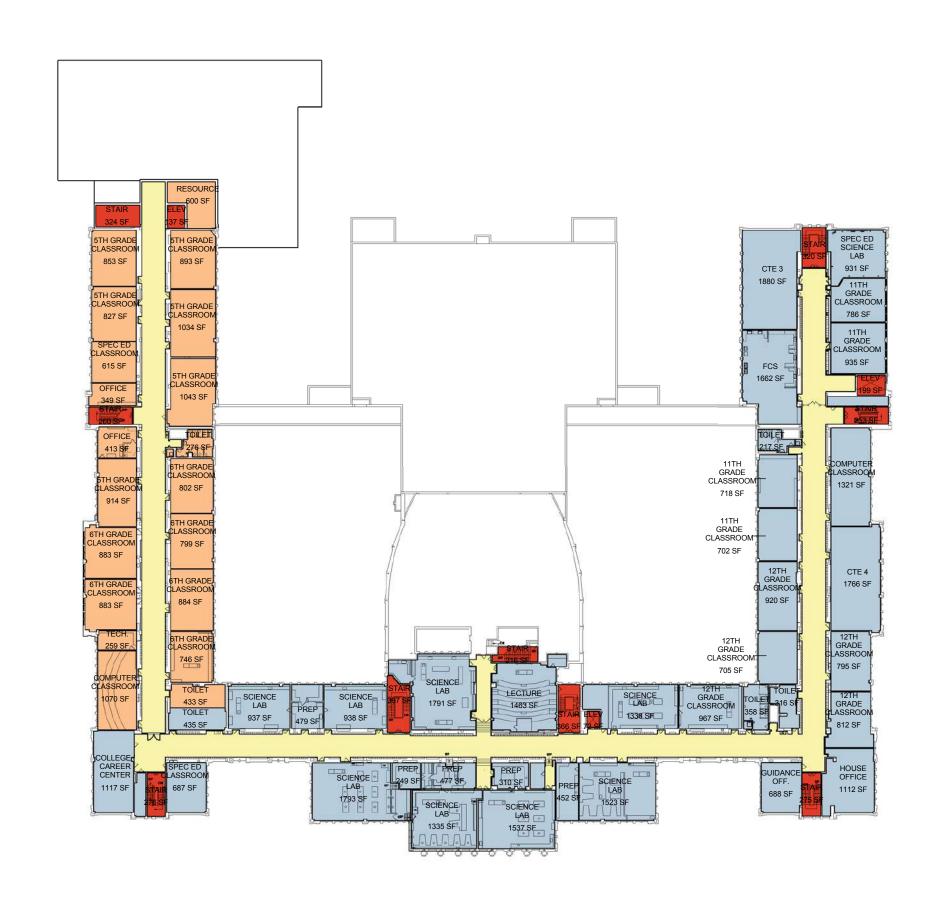
## PROPOSED GROUND FLOOR



# Circulation - Existing Circulation - Addition Classroom - Existing Classroom - Addition Stairs/Elevators Support - Existing Support - Addition Toilets/Storage - Existing Toilets/Storage - Addition

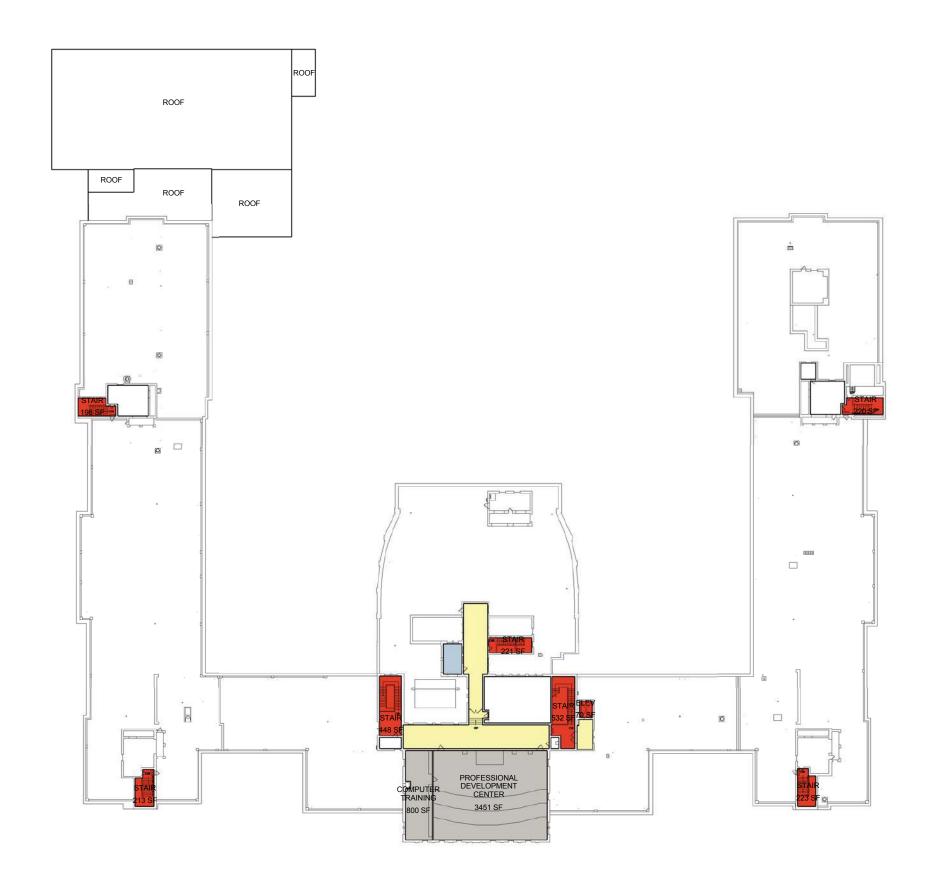
## PROPOSED FIRST FLOOR





# Circulation - Existing Circulation - Addition Classroom - Existing Classroom - Addition Stairs/Elevators Support - Existing Support - Addition Toilets/Storage - Existing Toilets/Storage - Addition

## PROPOSED THIRD FLOOR

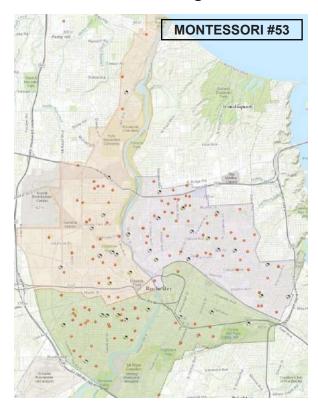


# Legend: Circulation - Existing Circulation - Addition Classroom - Existing Classroom - Addition Stairs/Elevators Support - Existing Support - Addition Toilets/Storage - Existing Toilets/Storage - Addition

## PROPOSED FOURTH FLOOR

# Program Biograph:

## **Dr. Freddie Thomas Learning Center**



## **Background & Concept**

The Dr. Freddie Thomas Learning Center School was originally constructed in 1995 as a middle school. The building located in the Northeast Quadrant of the City (RCSD Northeast Elementary Choice Zone). The school is one of the largest buildings in the District and has one of the largest sites with several athletic fields. Currently, 0 % of the existing classrooms are below the SED minimum floor area criteria. The Dr. Freddie Thomas Learning Center is home to two independent schools: Montessori Academy School 53 (Pre K-6th) and swing space for John Walter Spencer School 16 (Pre K-8th). The proposed concept includes the expansion of the current Montessori Academy School 53 and the relocation of Abraham Lincoln School 22 from Franklin Campus to Dr. Freddie Thomas. This scheme would require the relocation of School 16.


## Infrastructure Issues

The next phase of modernization of the Dr. Freddie Thomas Learning Center will focus on minor renovations to accommodate to completely separate elementary schools. Roof replacement and ongoing masonry rehabilitation will be included as well as mechanical, plumbing and electrical improvements to suit the alterations.

## **Strategic Challenges**

The planned concept would create two completely separate schools within the same building. Shared space would include the kitchen, pool, OT/PT classroom, library and gymnasium. All other spaces including the main office and secure vestibules will be separate.

Note: A series of representative photos of existing conditions follow.



## **Proposed Program Summary**

Location / Address: 14605 625 Scio Street Original Date: 1995 Addition Date: Not Applicable Existing Building Gross Area: 448,145 square feet Existing Modular Building Area: Not Applicable Proposed Addition Area: 0 square feet 173,641 square feet Total Proposed Gross Area: Current 2015-2016 Enrollment: 315 - PK/6 Students (#53) 614 - PK/8 Students (#16)

Planned Enrollment: 570 - PK/6 Students (#53), 776 - PK/6 (#22)

## Core Model "Test Fit" Summary

	Pre K	Kindergarten	Grades 1 - 3	Grades 4 - 6	Grades 7 - 8	Self-Contained	Enrollment Flex
	Classrooms	Classrooms	Classrooms	Classrooms	Classrooms	Special Ed CR's	Classrooms
Interchangeable Classrooms	2	2	17	18	Not Applicable	3	Not Applicable

## **Specialized Functions:**

Elementary Science Classroom	0
7th / 8th Grade Science Classroom	0
Special Education Resource Room	1
Music Classroom - General/Vocal	2
Music Classroom - Instrumental	0
Vocal / Band Ensemble Classroom	0
Art Classroom	2
Computer Classroom	2
Family & Consumer Science	0
Technology Lab / Shop	0
Other Thematic Classroom	0
In School Suspension (ISS) / ATS	1

Gym (shared)	1	ES
Pool (shared)	1	Pa
Library	2	M
CSE Office / Conference Roo	2	Se
ELA Specialist Room	2	Ad
Math Specialist Room	2	Sc
Reading Teacher Room	2	Ca
Primary Project Room	2	Αι
Social Worker Offic	2	Ki
Psychologist Offic	2	Те
OT / PT Room	1	Pa
Speech Room	2	Αg

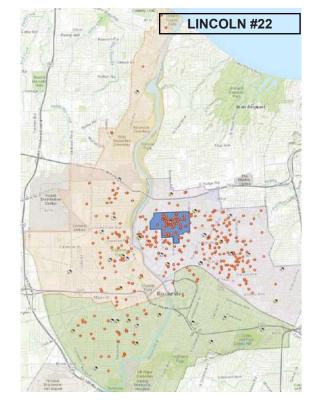
ESOL Room	2
Parent Liaison Room	2
Main Office Suit	2
Secure Main Entrance (Lock Box)	Yes
Accessible Main Entrance	Yes
School Safety Officer Offi	2
Cafeteria / Auditorium (shared)	1
Auditorium	0
Kitchen / Servery	1
Teacher Workroom	1
Parent / PTSA Room	2
Agency Partner Room	2

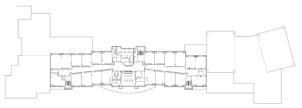
Site Highlights: The existing site includes on-site

bus loops, sufficient off street parking, athletic fields and

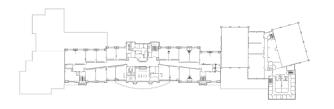
playground area. The concept maintains the current site size

and continues the District's investment in the site assets.

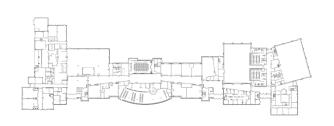




## **Existing Third Floor**



## **Existing Second Floor**



**Existing First Floor** 
























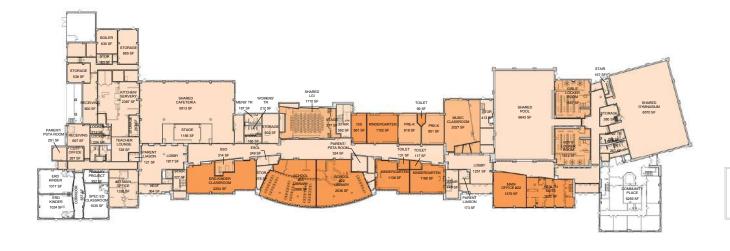


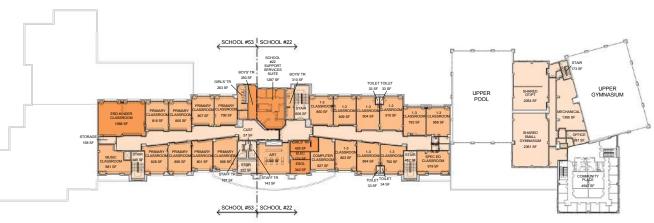
## SITE CONTEXT & STRATEGY

#### PHASE II STRATEGIC PLAN

Rochester School Modernization Program

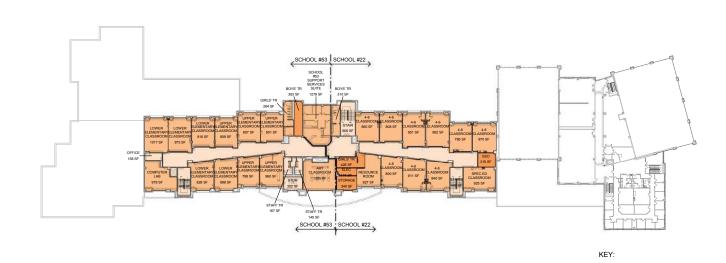






PROPOSED FIRST FLOOR
Work Scope

PROPOSED SECOND FLOOR Work Scope



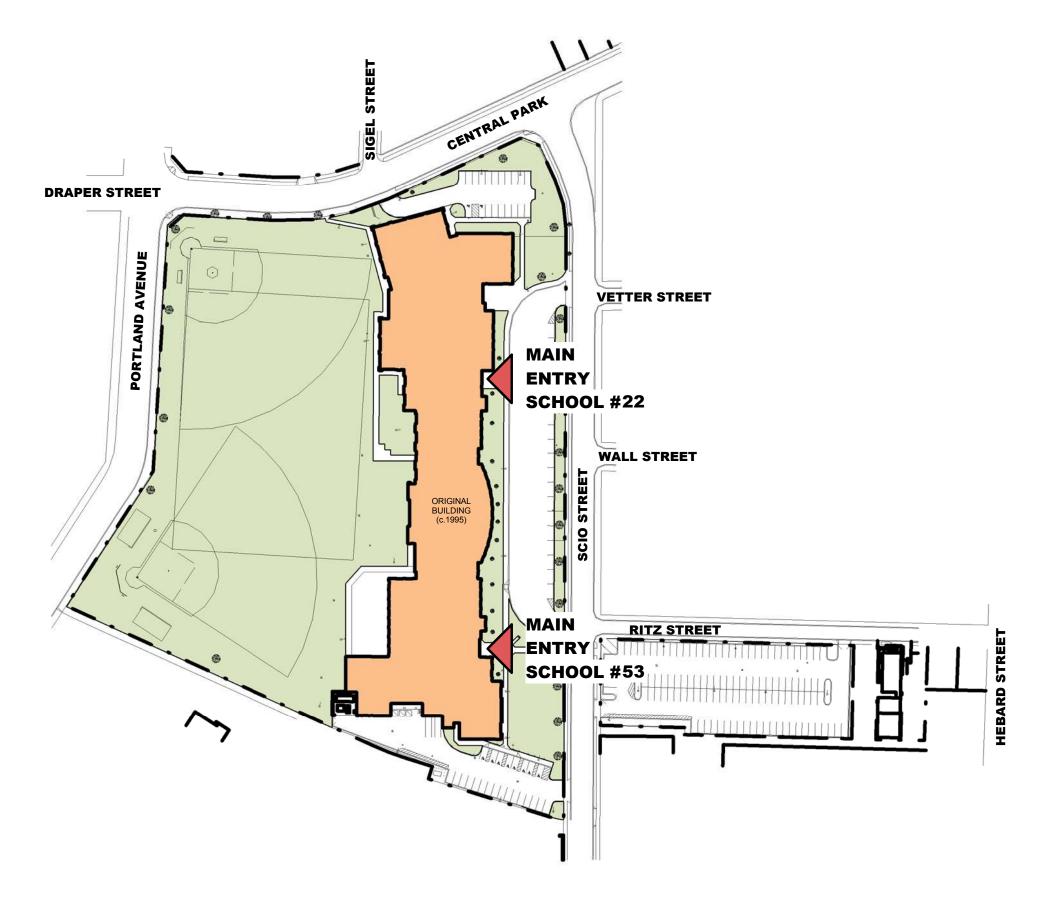
PROPOSED THIRD FLOOR Work Scope

Proposed Scope of	
Work Summary	
Level	Gross Sq.
of Work	Footage
Light	00 002 of
Rehabilitation	80,803 sf
Moderate	E2 712 of
Reconstruction	53,713 sf
Heavy	12,839 sf
Reconstruction	12,009 31
Structural	0 sf
Reconstruction	0.51
None	23,286 sf
Subtotal	173,641 sf
Addition	0 sf

Grand Total for School	173,641 sf
------------------------	------------

#### **PHASE II STRATEGIC PLAN**

Rochester School Modernization Program



Existing On-Site Bus Loop:

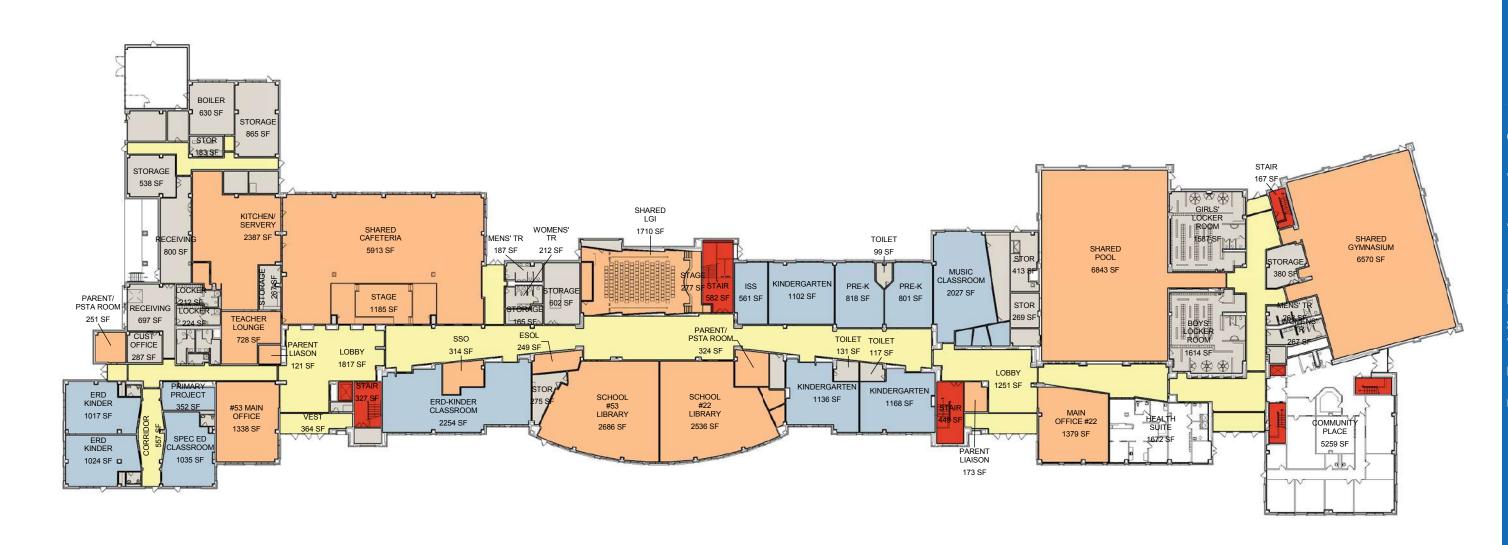
Strategic Site Considerations:


162 Existing Spaces Parking:



K/6 with 2-School Program Model

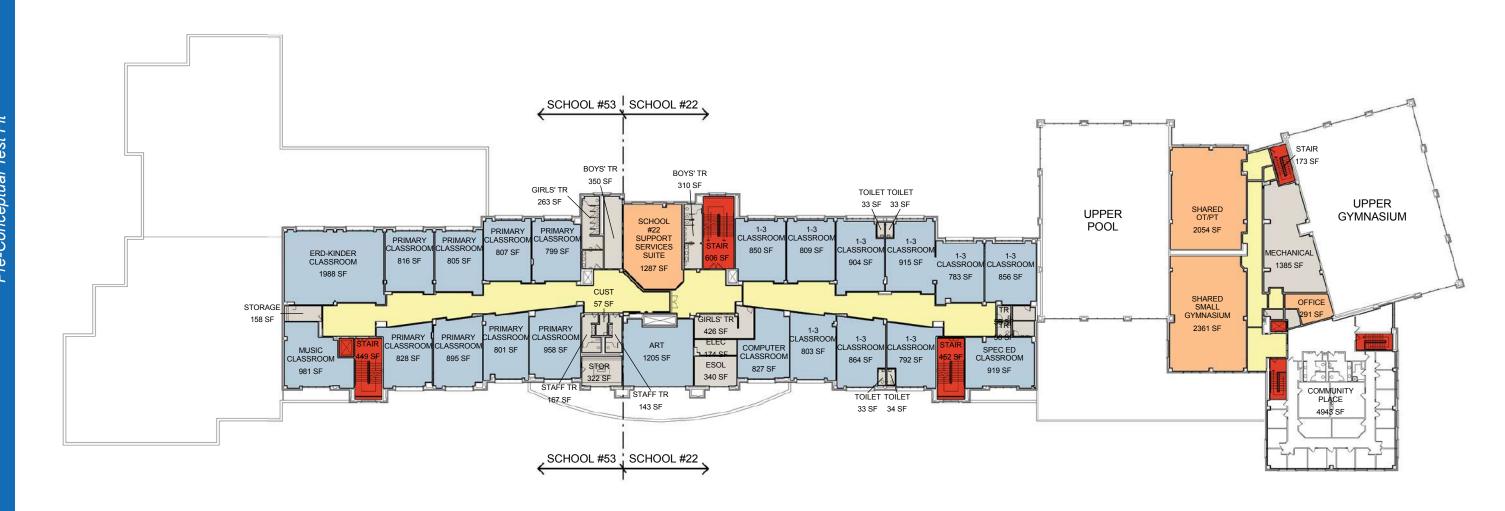


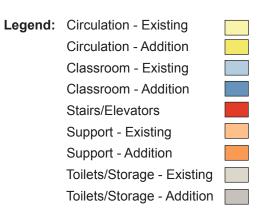




## PROPOSED FIRST FLOOR

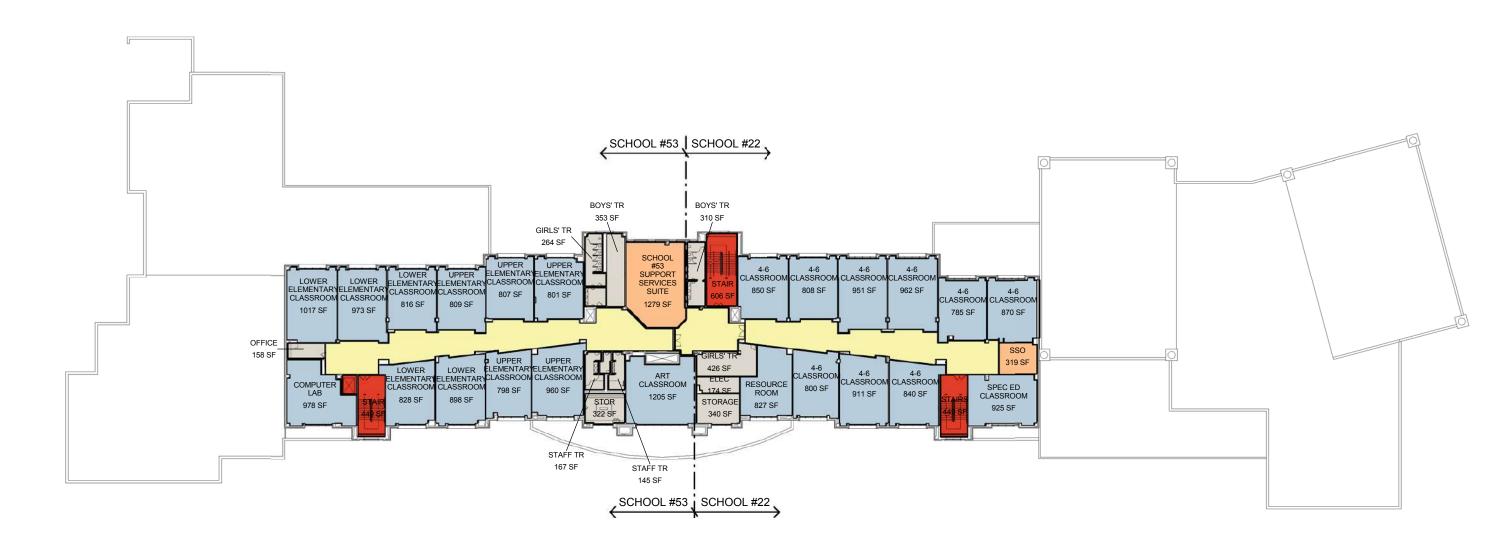
K/6 with 2-School Program Model






#### PROPOSED SECOND FLOOR

K/6 with 2-School Program Model





PROPOSED THIRD FLOOR K/6 with 2-School Program Model

SWBR PROJECT NUMBER: 14650.00



#### **SITE CONTEXT**

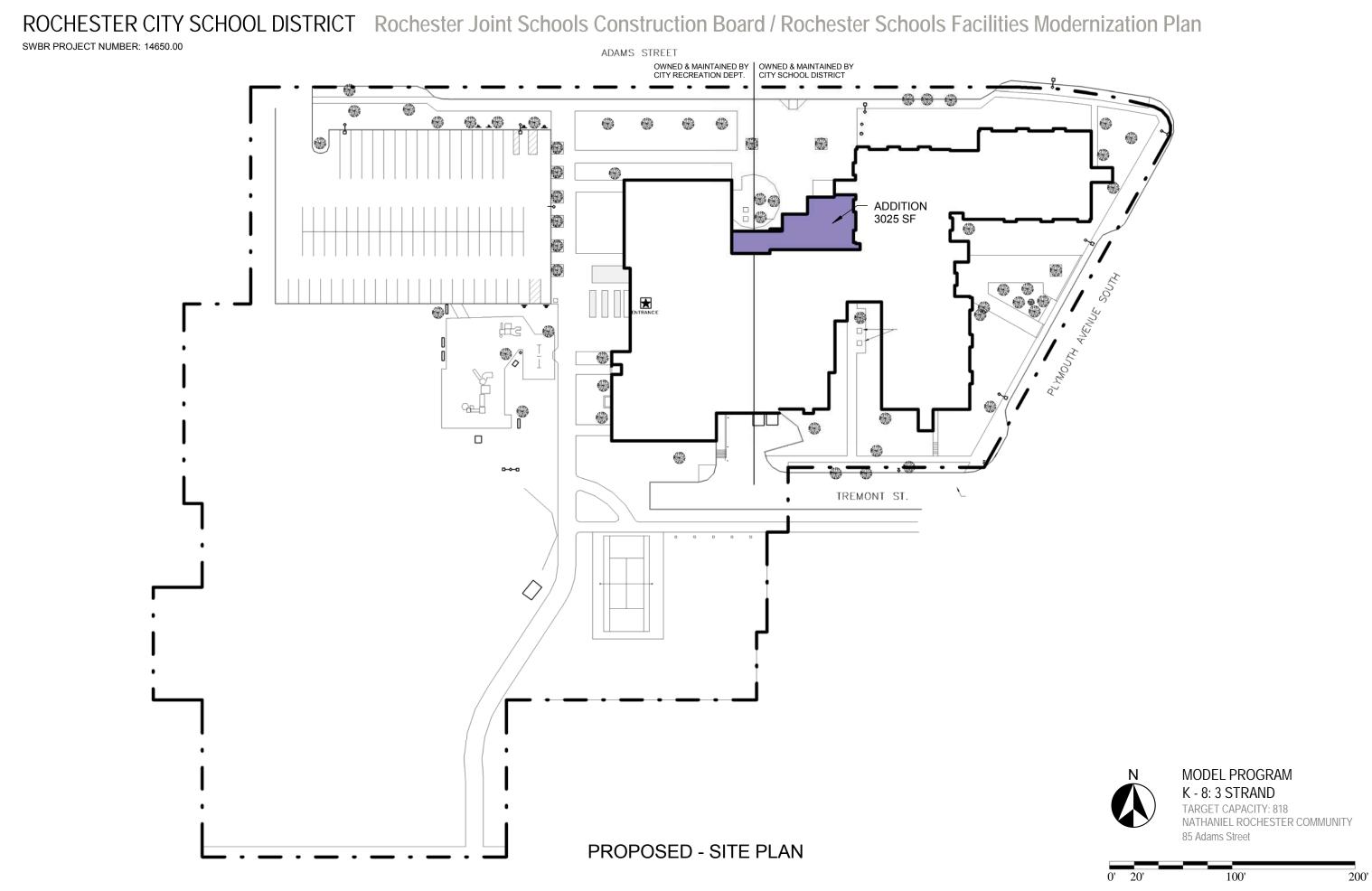
	Existing Bus Loop	Proposed Bus Loop
Buses	Curb Recess	No Change

	Existing Total Parking Spaces - paved and striped	Proposed Parking Spaces	Total Parking Spaces
Parking	83	17	100

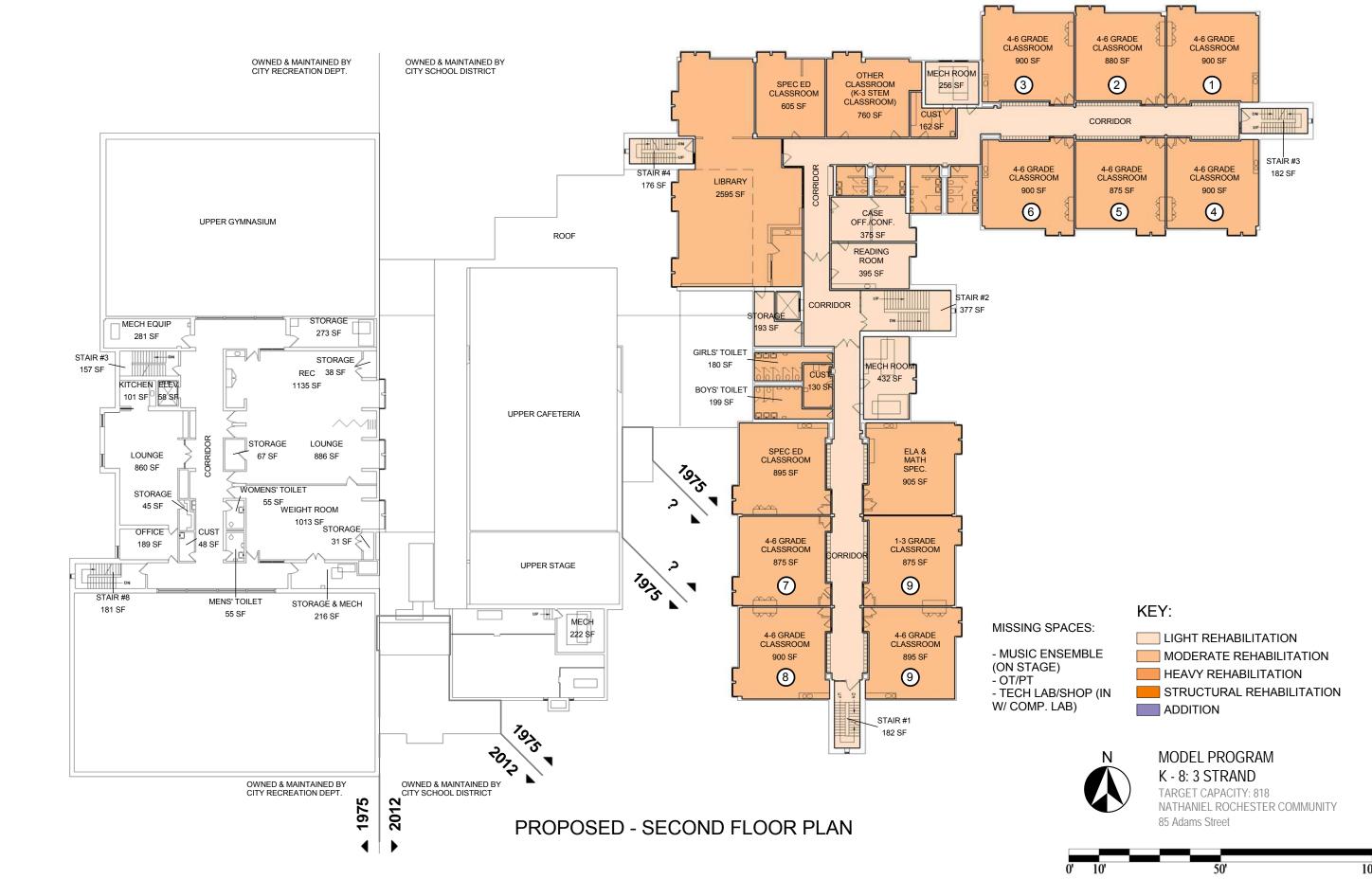


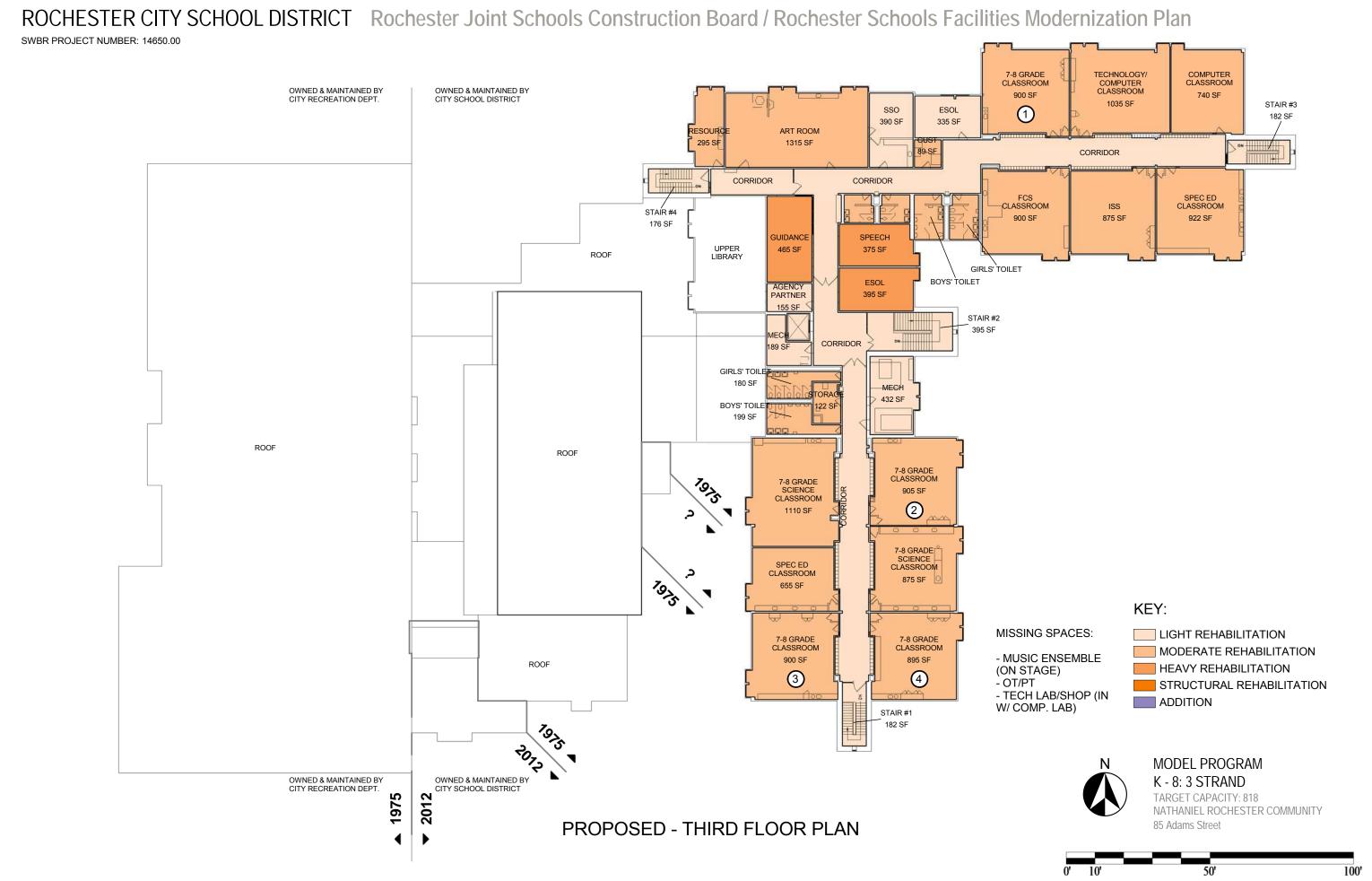
MODEL PROGRAM
K - 8: 3 STRAND
TARGET CAPACITY: 818
NATHANIEL ROCHESTER COMMUNITY

85 Adams Street



#### ROCHESTER CITY SCHOOL DISTRICT Rochester Joint Schools Construction Board / Rochester Schools Facilities Modernization Plan SWBR PROJECT NUMBER: 14650.00 PRIMARY FLEX CLASSROOM KINDERGARTEN KINDERGARTEN 910 SF 925 SF 925 SF STAIR #3 SPEECH MUSIC (K) (K) 182 SF TEACHER LOUNGE 195 SF 1140 SF OWNED & MAINTAINED BY OWNED & MAINTAINED BY 775 SF CITY RECREATION DEPT CORRIDOR CORRIDOR 178 SF 96 SF 240 SF 1-3 GRADE CLASSROOM 1-3 GRADE CLASSROOM KINDERGARTEN 925 SF 925 SF 910 SF MAIN OFFICE SUITE NURSE'S SUITE INSTRUMENTAL 2 (1) (K) MUSIC 600 SF **GYMNASIUM** 1800 SF 375 SF 153 SF GIRLS' RI 5385 SF SECURED VESTIBULE 515 SF 151 SF PRIMARY 395 SF TOILET AREA (GROSS SF) STORAGE STORAGE 45 SF CORRIDOR PTSA OFFICE STAIR #2 255 SF 255 SF 394 SF BOYS' TOILE E OFFIC 450 SF REHABILITATION STORAGE 165 SF 100 SF **LEVEL AREA** 482 SF SOC. CUST STAIR OILET STORAGE 58 SF 💳 225 SF 150 SF LIGHT 25,181 SF 126 SF ART ROOM ELEV **REHABILITATION** PYSCH CORRIDOR 870 SF 52 SF CUST 225 SF STORAGE **CAFETERIA MODERATE** 43.007 SF 116 SF 116 SF 3365 SF **REHABILITATION** LOBBY GIRLS' TOILET BOYS' LOCKER GIRLS' LOCKER STOR 1-3 GRADE CLASSROOM 110 SF 1-3 GRADE **HEAVY** 10,434 SF 154 SF CLASSROOM 924 SF 878 SF 70/5 ADMIN OFFICE **REHABILITATION** 895 SF 895 SF STORAGE 383 SF KITCHEN/ SERVERY 21 SF 3 4 **STRUCTURAL** 739 SF TOILET 2000 SF **BOYS' TOILET REHABILITATION** 36 SF CUST 105 SF 3,967 SF NONE 1-3 GRADE CLASSROOM 1-3 GRADE CLASSROOM STAIR #8 STAGE/ MUSIC SHOWER 61 SF 239 SF SHOWER **SUBTOTAL** 83,328 SF 875 SF OFFICE ENSEMBLE 378 SF 352 SF 19/5 (5) 6 154 SF **ADDITION** 3,025 SF 1200 SF 86.353 SF **Grand Total** 71 SF 54 SF **TRANS** 73 SF 71 SF 114 SF 208 SF 1-3 GRADE CLASSROOM 1-3 GRADE CLASSROOM KEY: BOILER ROOM 900 SF 895 SF MISSING SPACES: 630 SF LIGHT REHABILITATION (8) (7) POOL **METER** MODERATE REHABILITATION 5841 SF 122 SF - MUSIC ENSEMBLE HEAVY REHABILITATION (ON STAGE) STORAGE STAIR #1 - OT/PT 154 SF STRUCTURAL REHABILITATION 182 SF - TECH LAB/SHOP (IN ADDITION W/ COMP. LAB) MODEL PROGRAM K - 8: 3 STRAND **TARGET CAPACITY: 818** 1975 2012 NATHANIEL ROCHESTER COMMUNITY 85 Adams Street PROPOSED - FIRST FLOOR PLAN 100'





SWBR PROJECT NUMBER: 14650.00



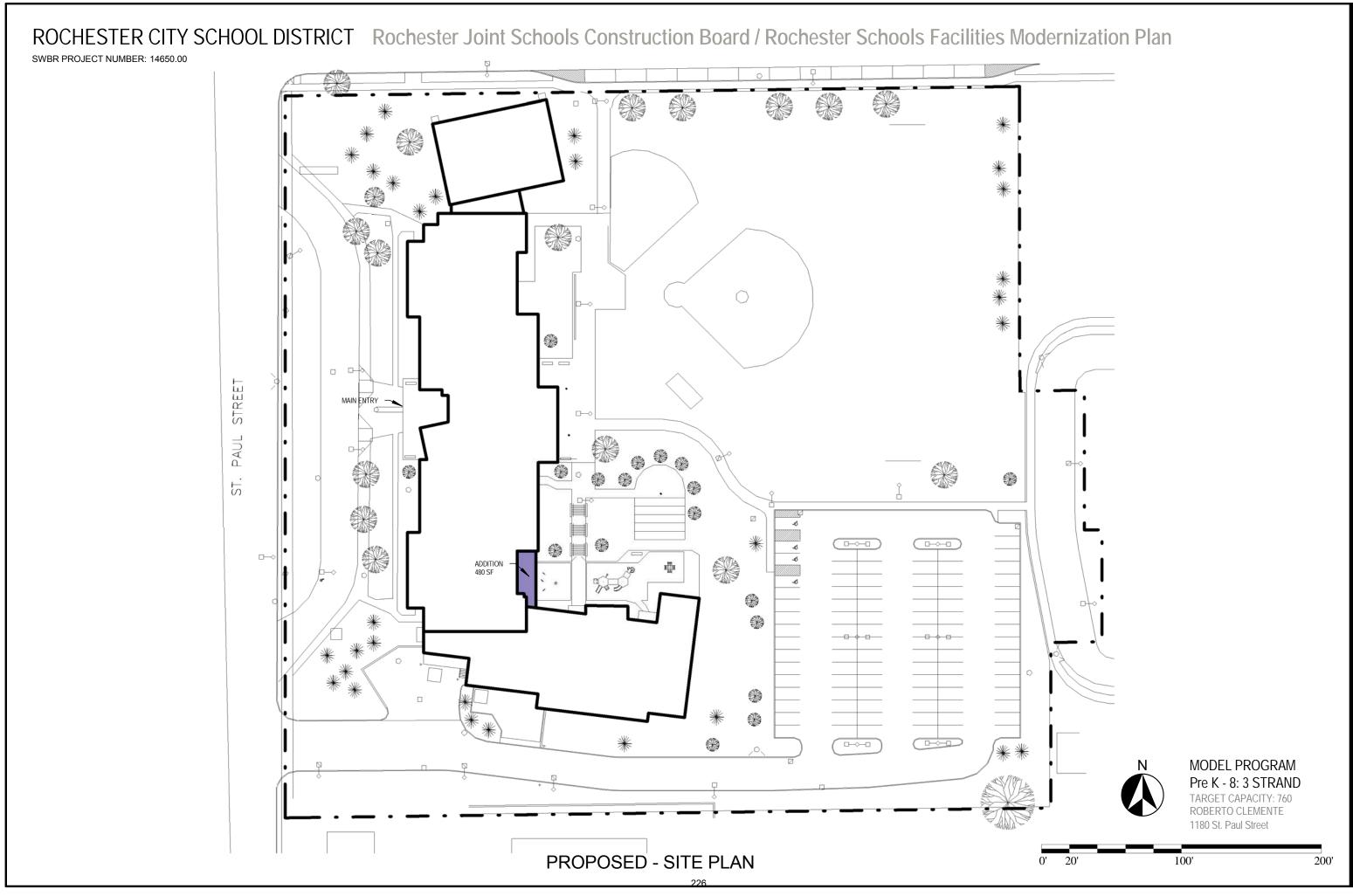
#### SITE CONTEXT

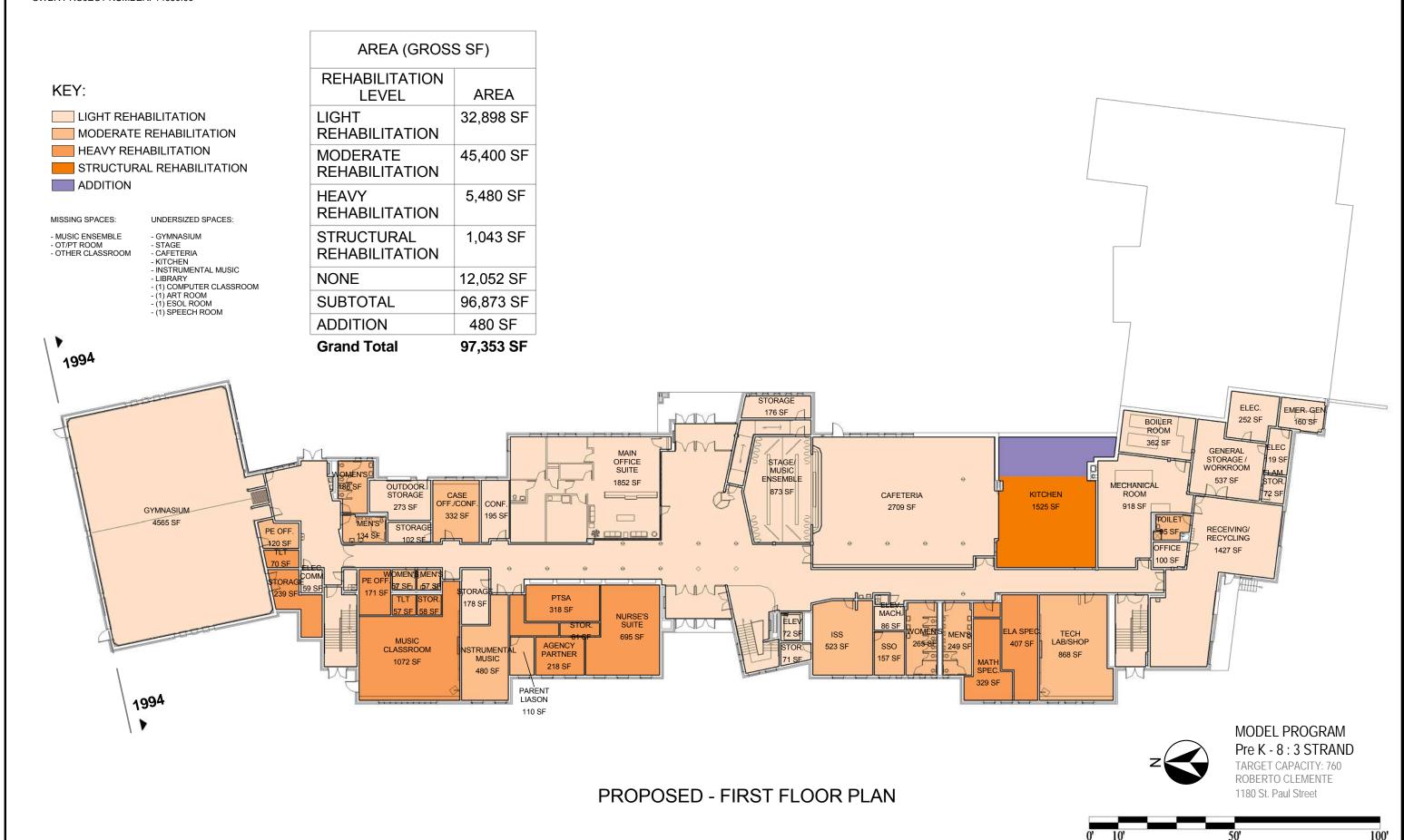
	Existing Bus Loop	Proposed Bus Loop
Buses	Off St. Paul St.	No Change

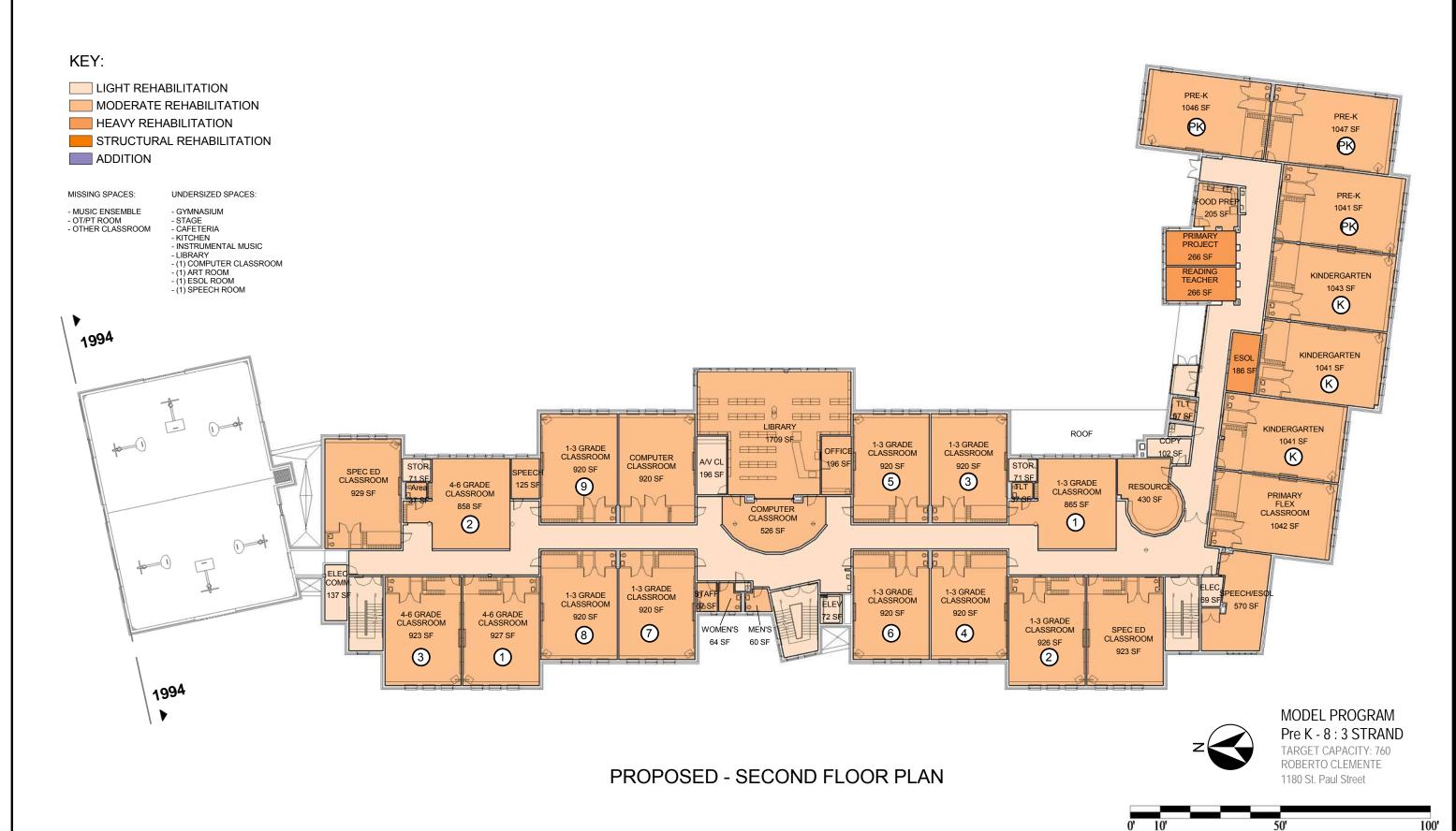
	Existing Total Parking	Proposed	Total Parking
	Spaces - paved and striped	Parking Spaces	Spaces
Parking	93	0	93



MODEL PROGRAM
Pre K - 8: 3 STRAND
TARGET CAPACITY: 760
ROBERTO CLEMENTE
1180 St. Paul Street

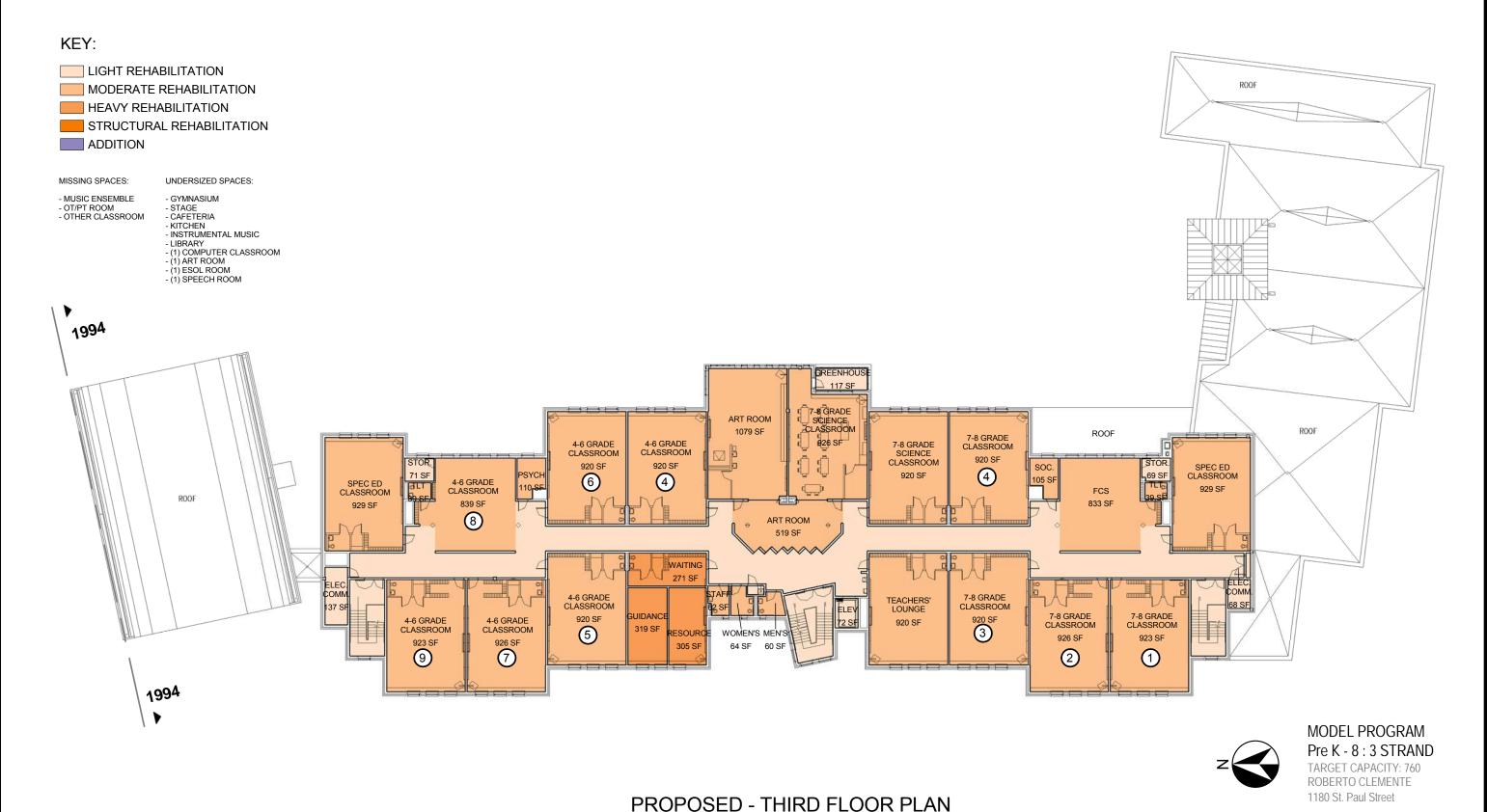






100'

## ROCHESTER CITY SCHOOL DISTRICT Rochester Joint Schools Construction Board / Rochester Schools Facilities Modernization Plan



SWBR PROJECT NUMBER: 14650.00



#### SITE CONTEXT

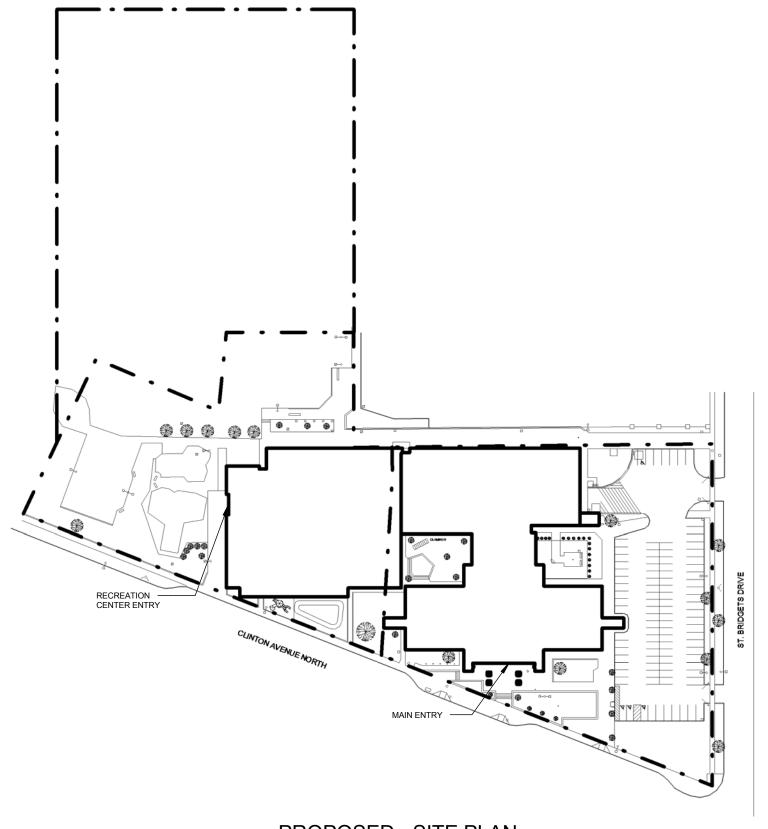
	Existing Bus Loop	Proposed Bus Loop
Buses	Curb Recess off N. Clinton	No Change

	Existing Total Parking	Proposed	Total Parking
	Spaces - paved and striped	Parking Spaces	Spaces
Parkin	96	0	96



MODEL PROGRAM
Pre K - 6: 4/3 STRAND
TARGET CAPACITY: 698
Dr. MARTIN LUTHER KING Jr.
485 North Clinton Avenue

SWBR PROJECT NUMBER: 14650.00

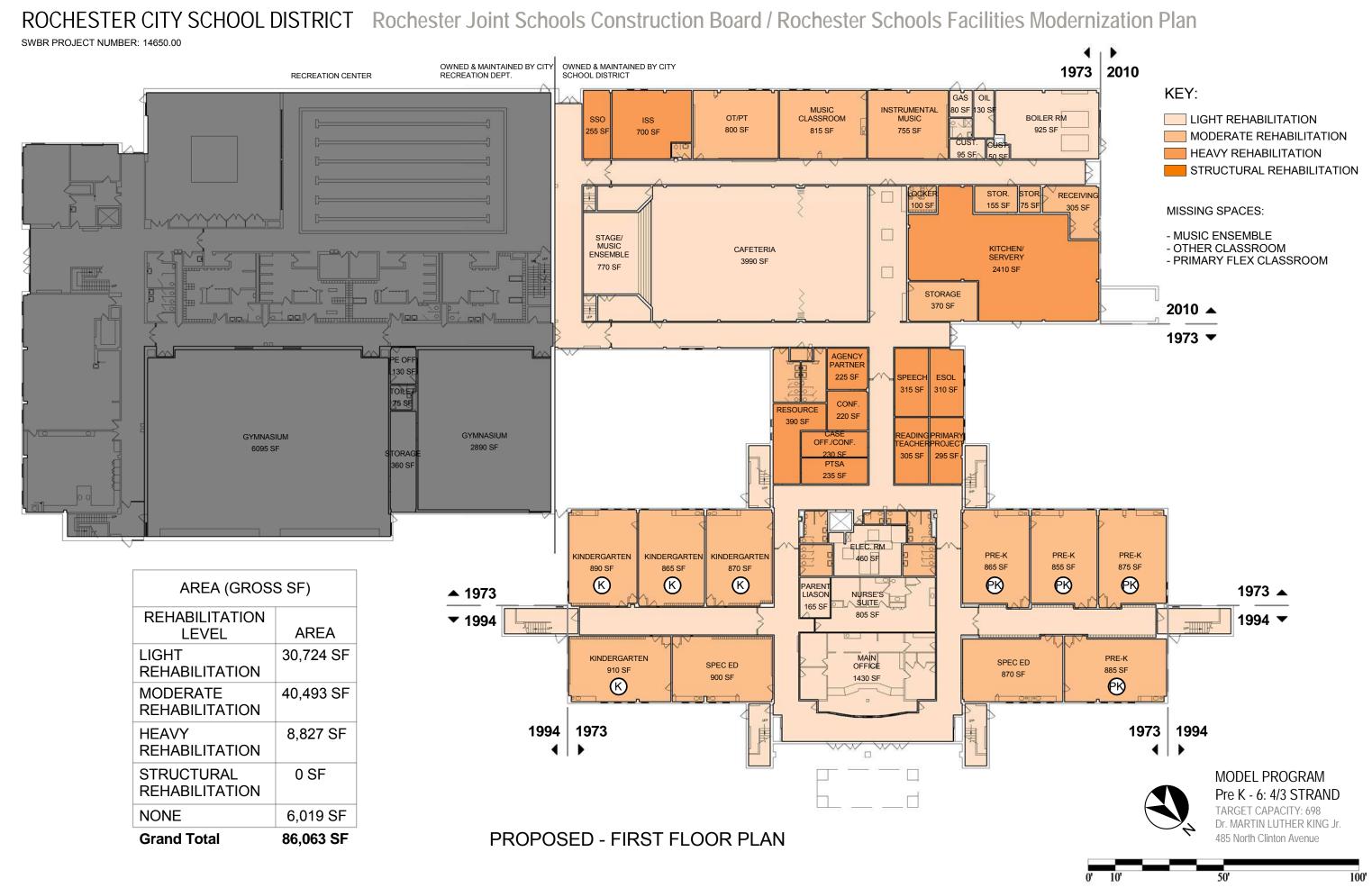


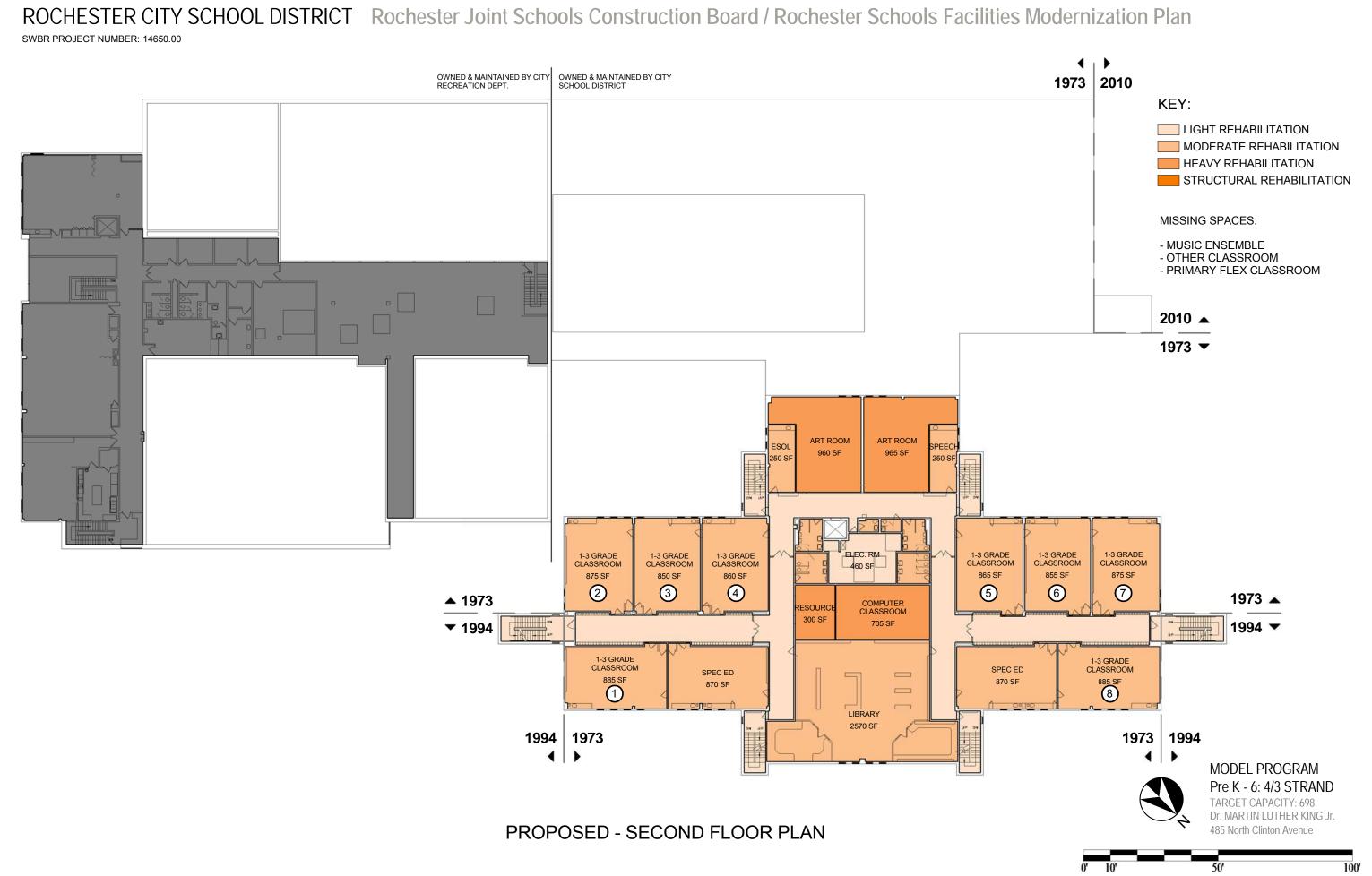
PROPOSED - SITE PLAN

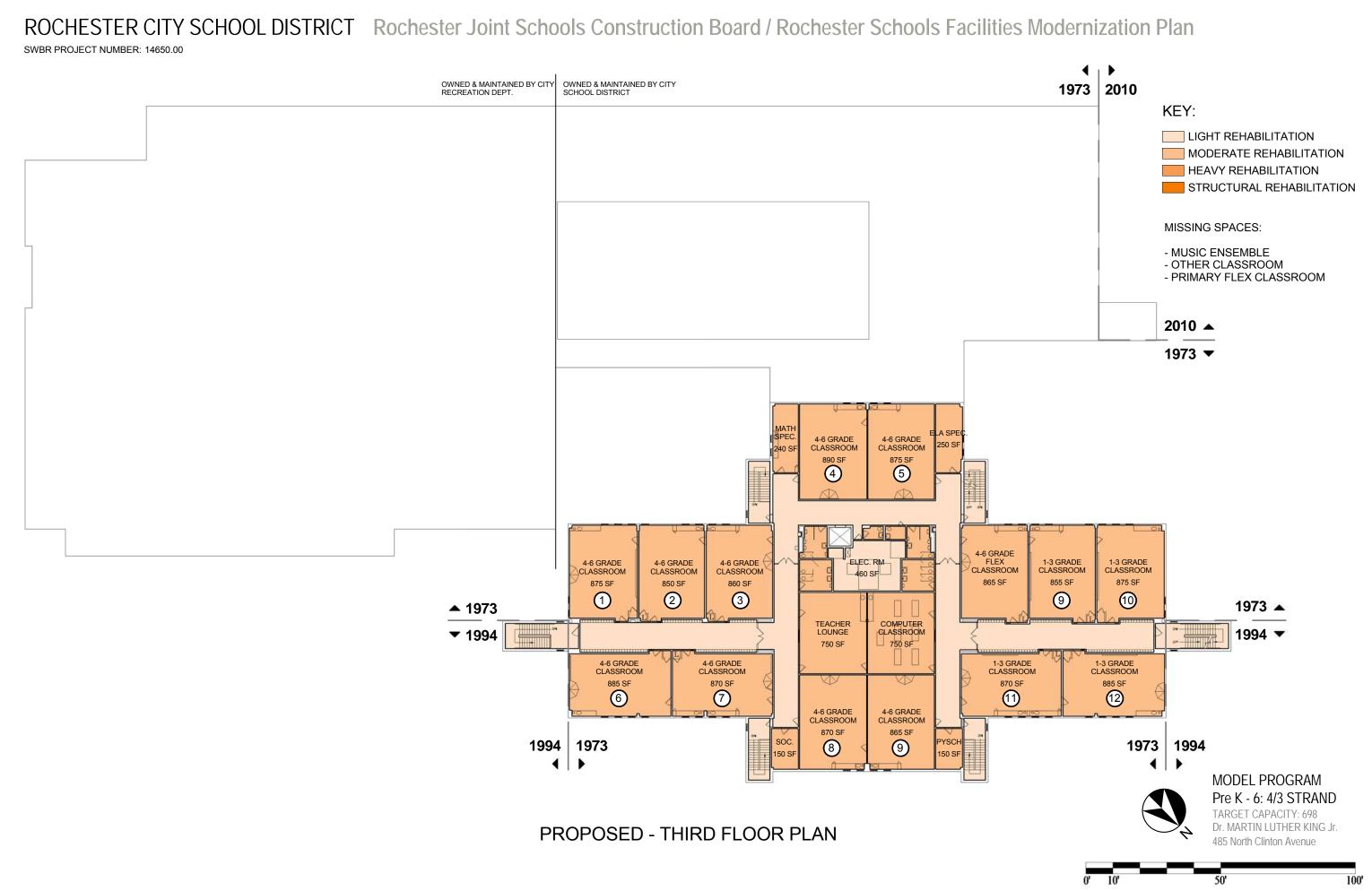


MODEL PROGRAM
Pre K - 6: 4/3 STRAND
TARGET CAPACITY: 698
Dr. MARTIN LUTHER KING Jr.
485 North Clinton Avenue

0' 20' 100' 200'







SWBR PROJECT NUMBER: 14650.00



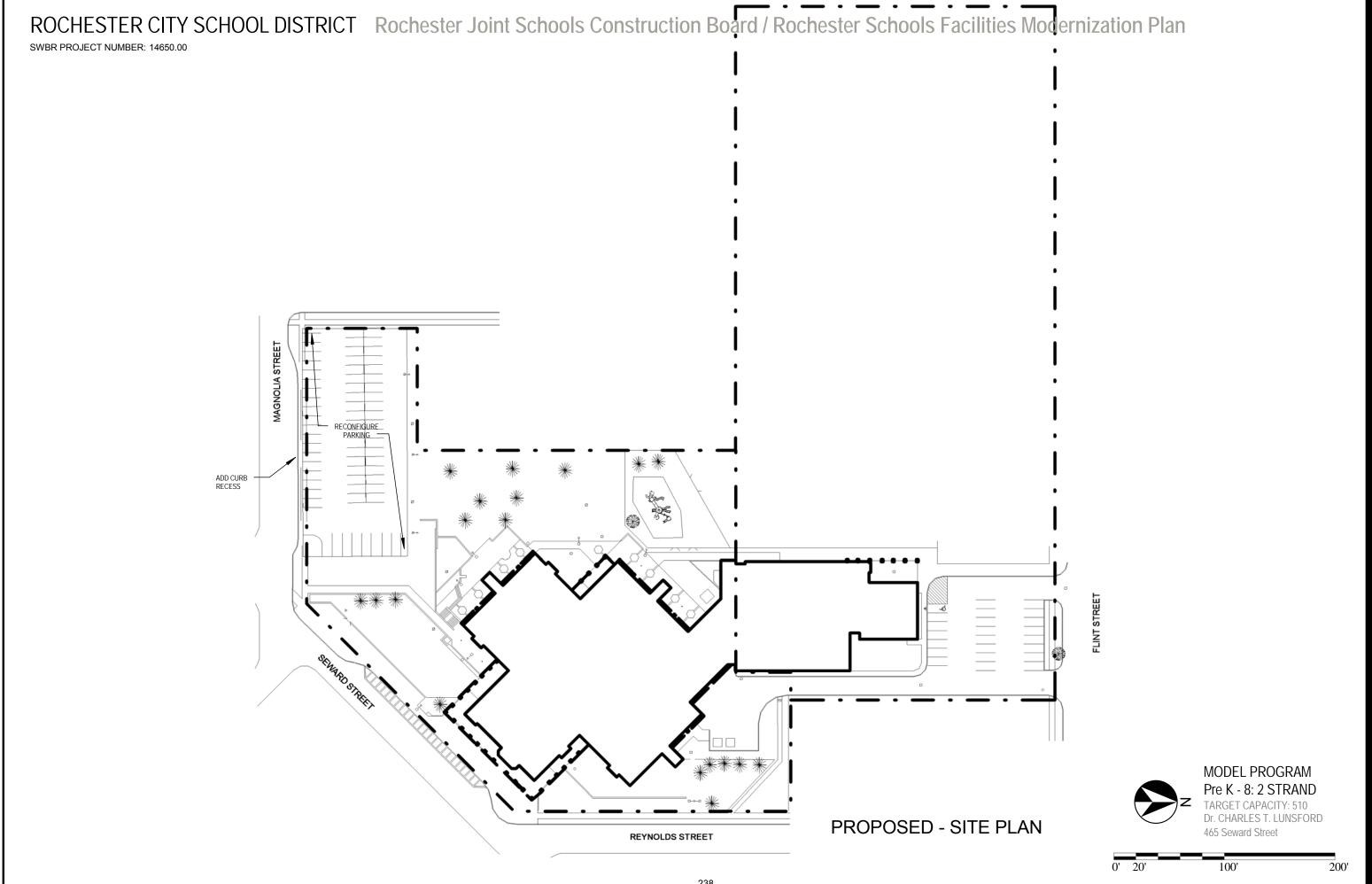
#### **SITE CONTEXT**

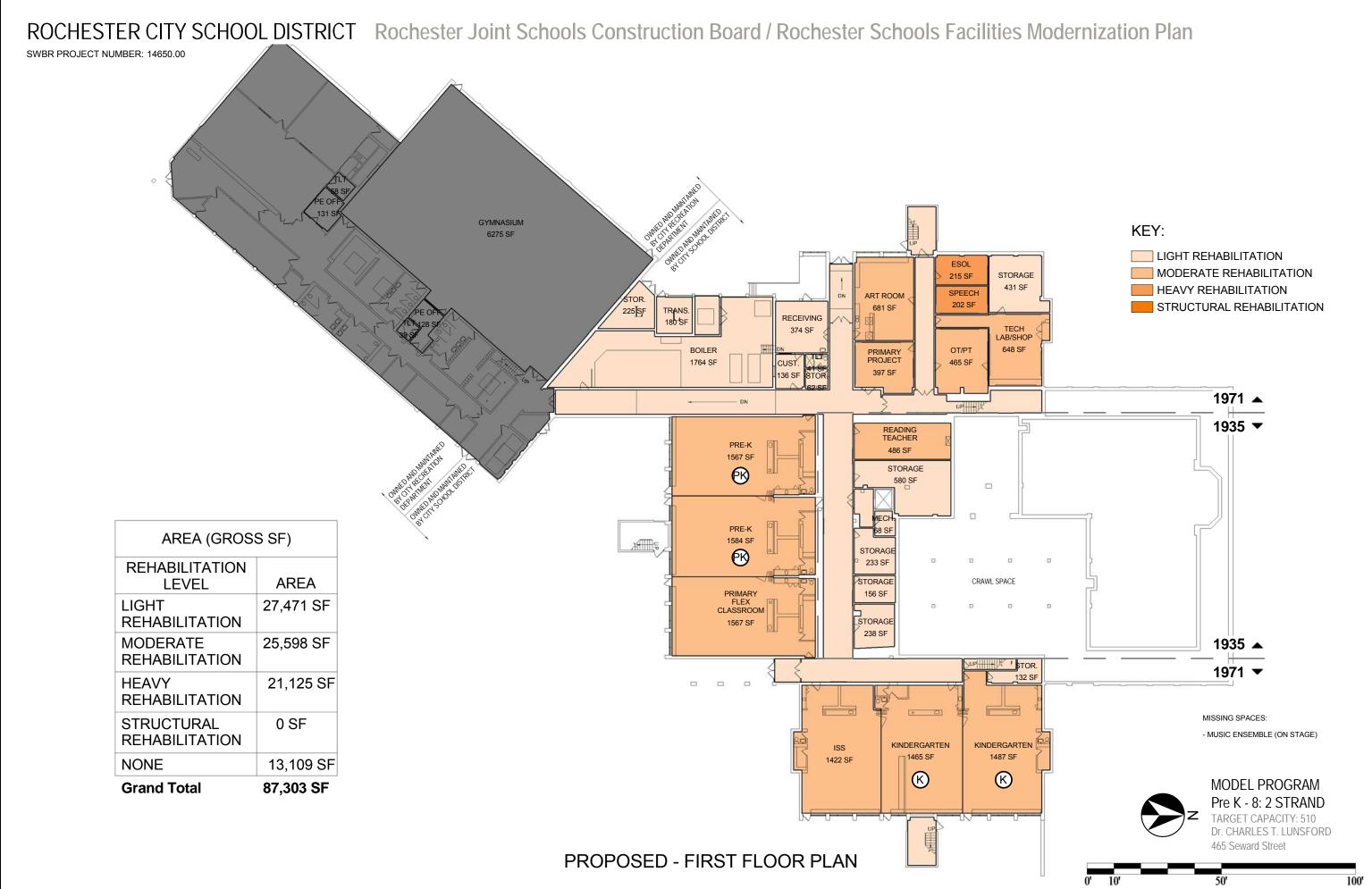
	Existing Bus Loop	Proposed Bus Loop
Buses	Curb Recess	(2) Curb Recess

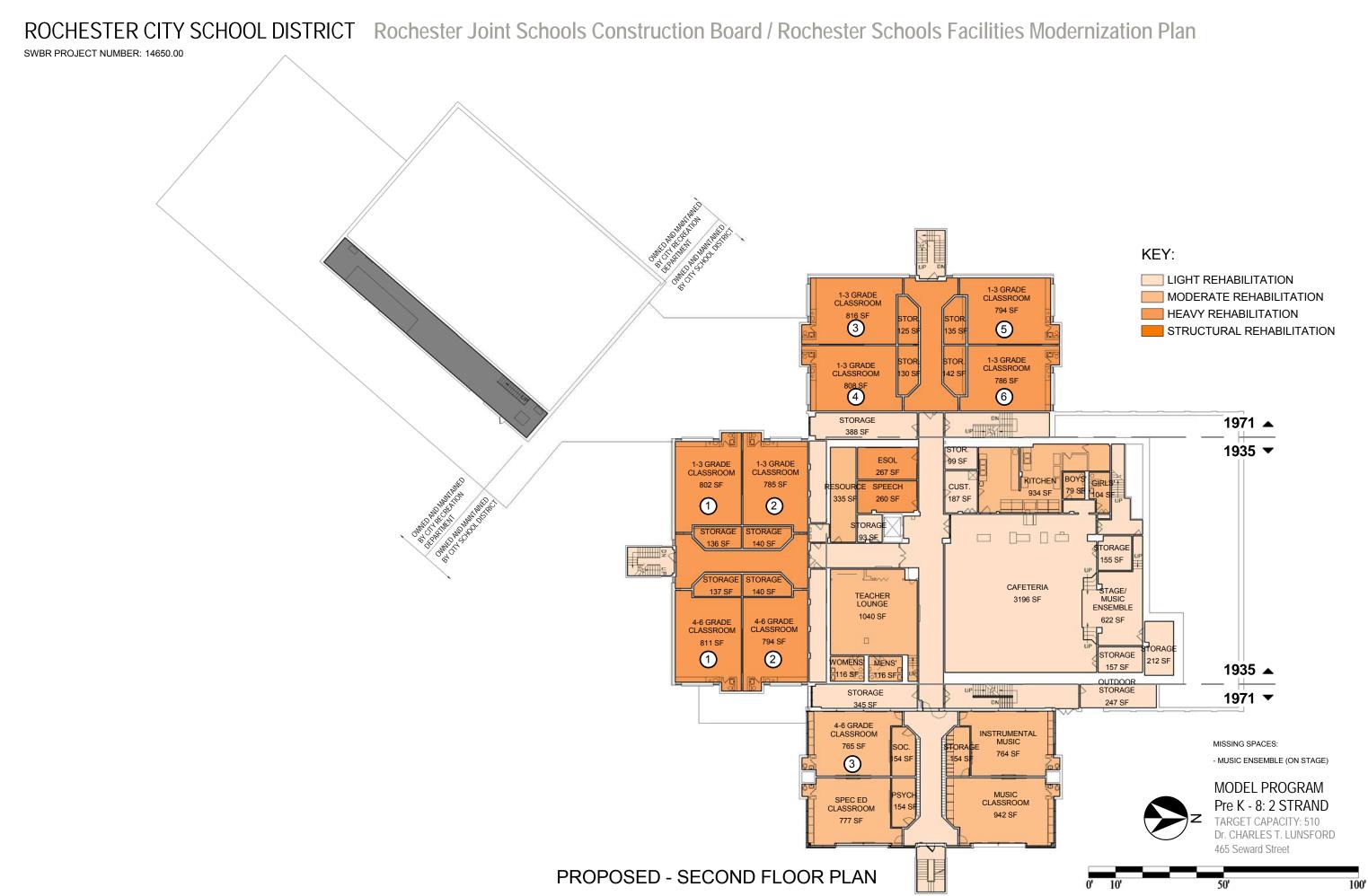
	Existing Total Parking	Proposed	Total Parking
	Spaces - paved and striped	Parking Spaces	Spaces
Parking	83	5	88

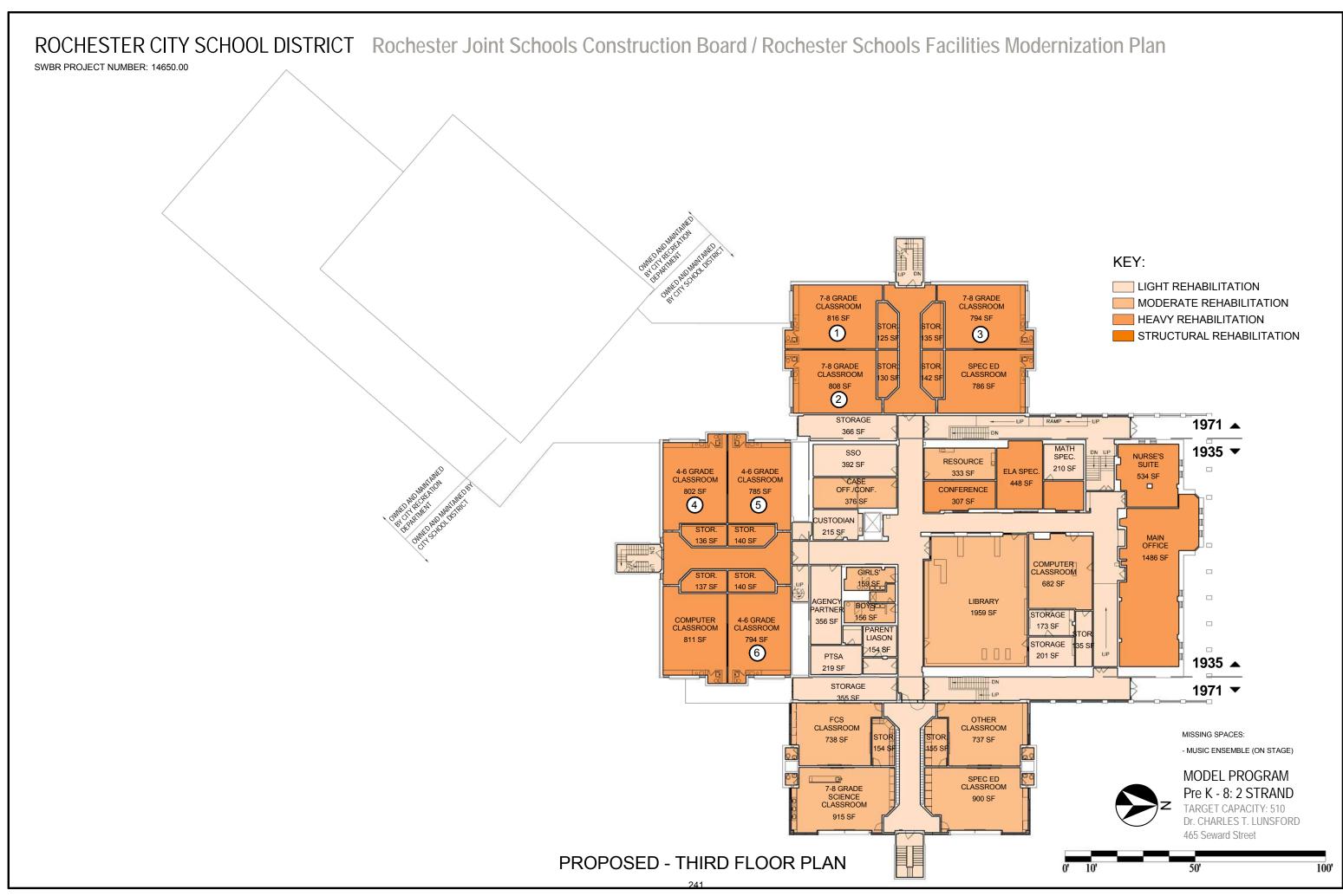


MODEL PROGRAM
Pre K - 8: 2 STRAND
TARGET CAPACITY: 510
Dr. CHARLES T. LUNSFORD
465 Seward Street

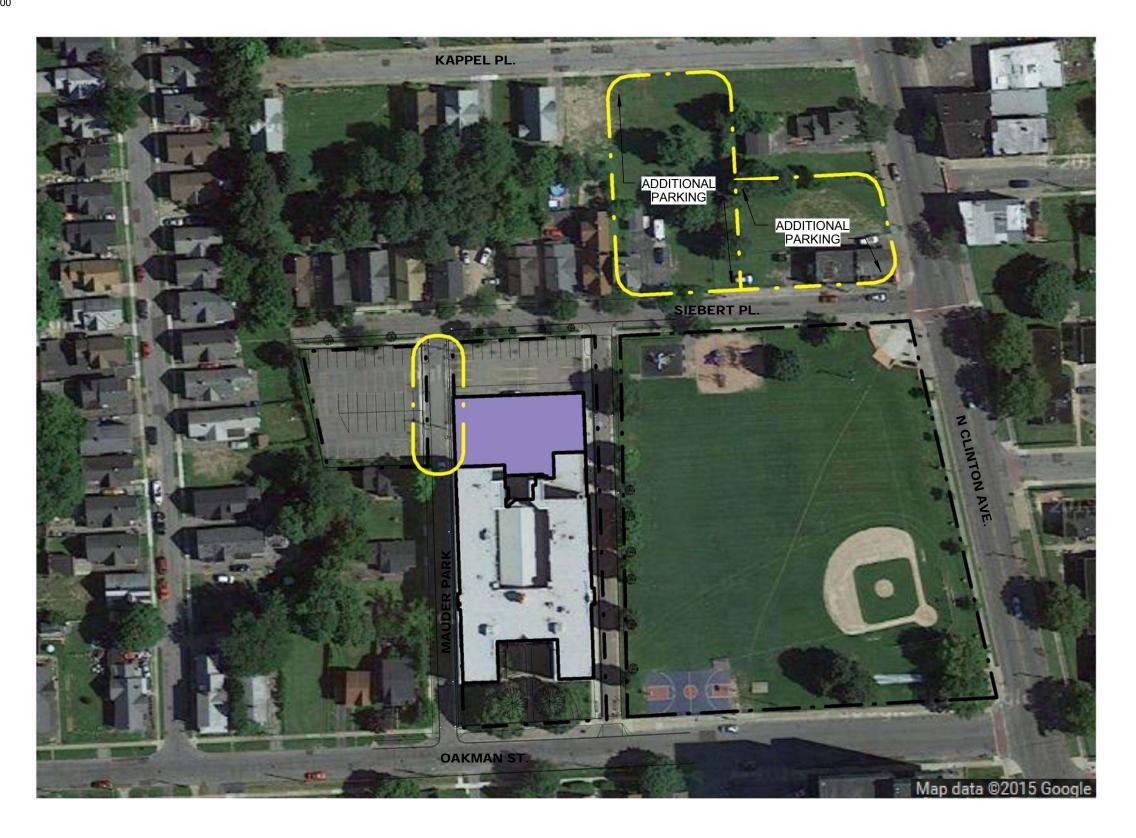








SWBR PROJECT NUMBER: 14650.00



The potential site acquisition areas shown are preliminary and conceptual. They are intended to illustrate the general location and scale of possible additional site areas that, if acquired, would benefit the school by helping to mitigate existing site deficiencies.

EXISTING SITE ACREAGE: 0.68

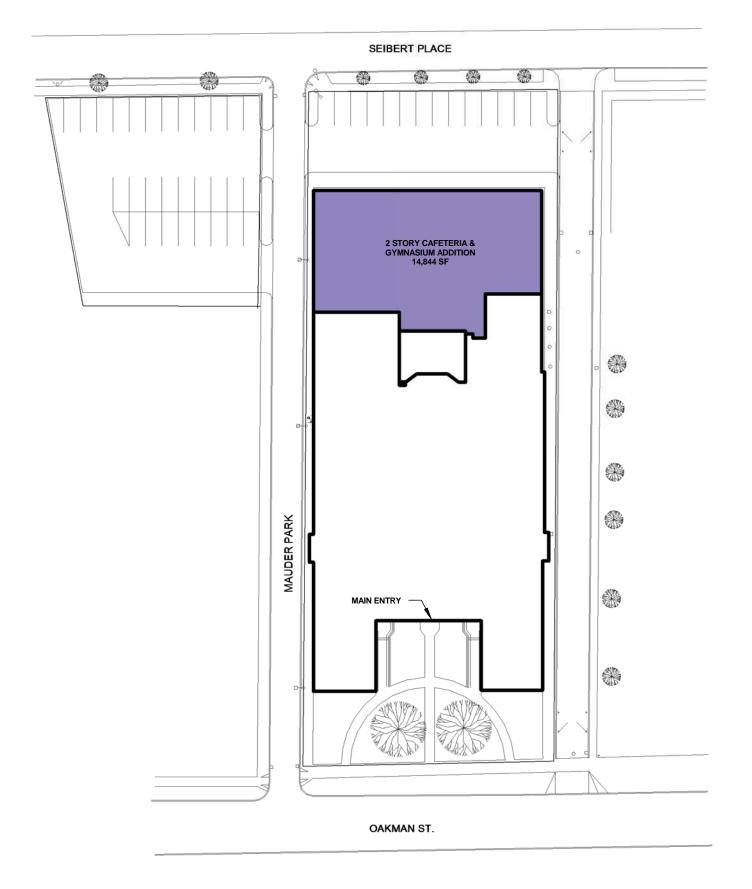
ADJACENT CITY PARK ACREAGE: 2

SUBTOTAL: 2.68



MODEL PROGRAM
Pre K - 6: 2 STRAND
TARGET CAPACITY: 398
HENRY LOMB
54 Oakman St.

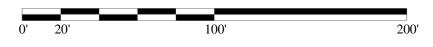
SWBR PROJECT NUMBER: 14650.00



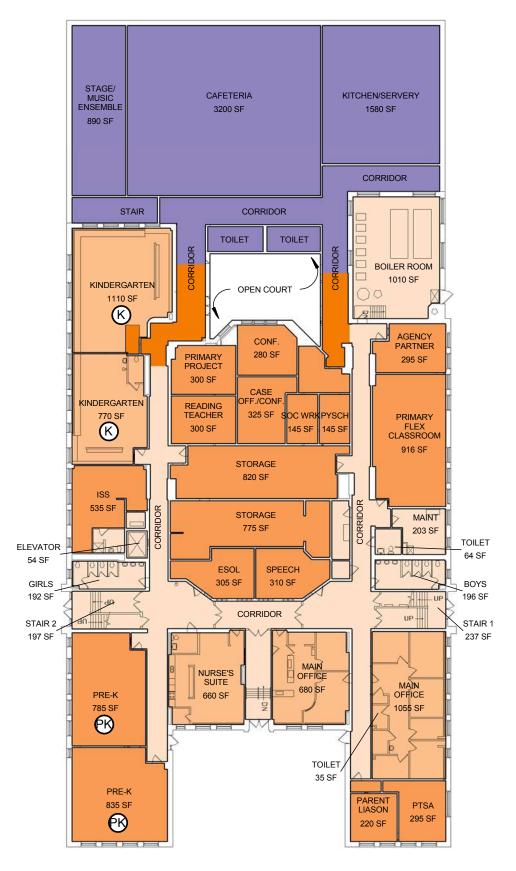


MODEL PROGRAM
Pre K - 6: 2 STRAND
TARGET CAPACITY: 398
HENRY LOMB
54 Oakman St.

PROPOSED - SITE PLAN



SWBR PROJECT NUMBER: 14650.00



PROPOSED - FIRST FLOOR

AREA (GROSS SF)	
REHABILITATION LEVEL	AREA
LIGHT REHABILITATION	12,422 SF
MODERATE REHABILITATION	19,254 SF
HEAVY REHABILITATION	14,436 SF
STRUCTURAL REHABILITATION	1,371 SF
NONE	7,497 SF
SUBTOTAL	54,980 SF
ADDITION	14,844 SF
Grand Total	69,824 SF

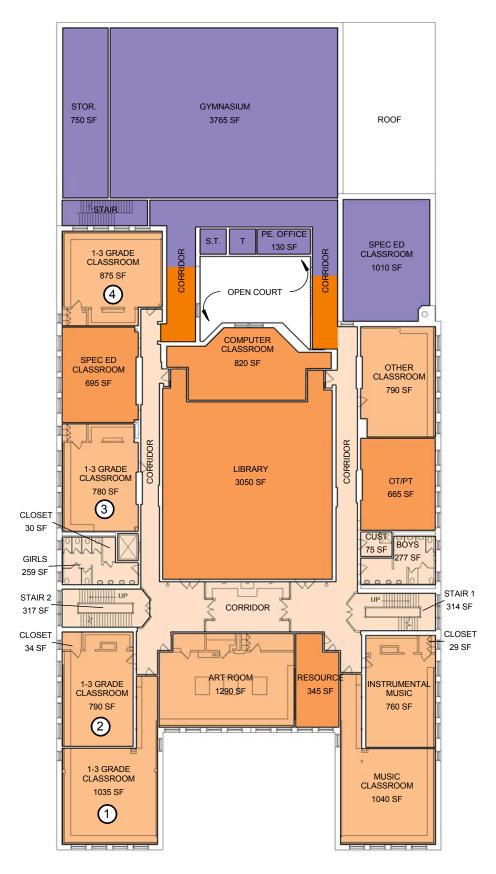






MODEL PROGRAM Pre K - 6: 2 STRAND TARGET CAPACITY: 398 HENRY LOMB 54 Oakman St.





PROPOSED - SECOND FLOOR



SWBR PROJECT NUMBER: 14650.00



#### SITE CONTEXT

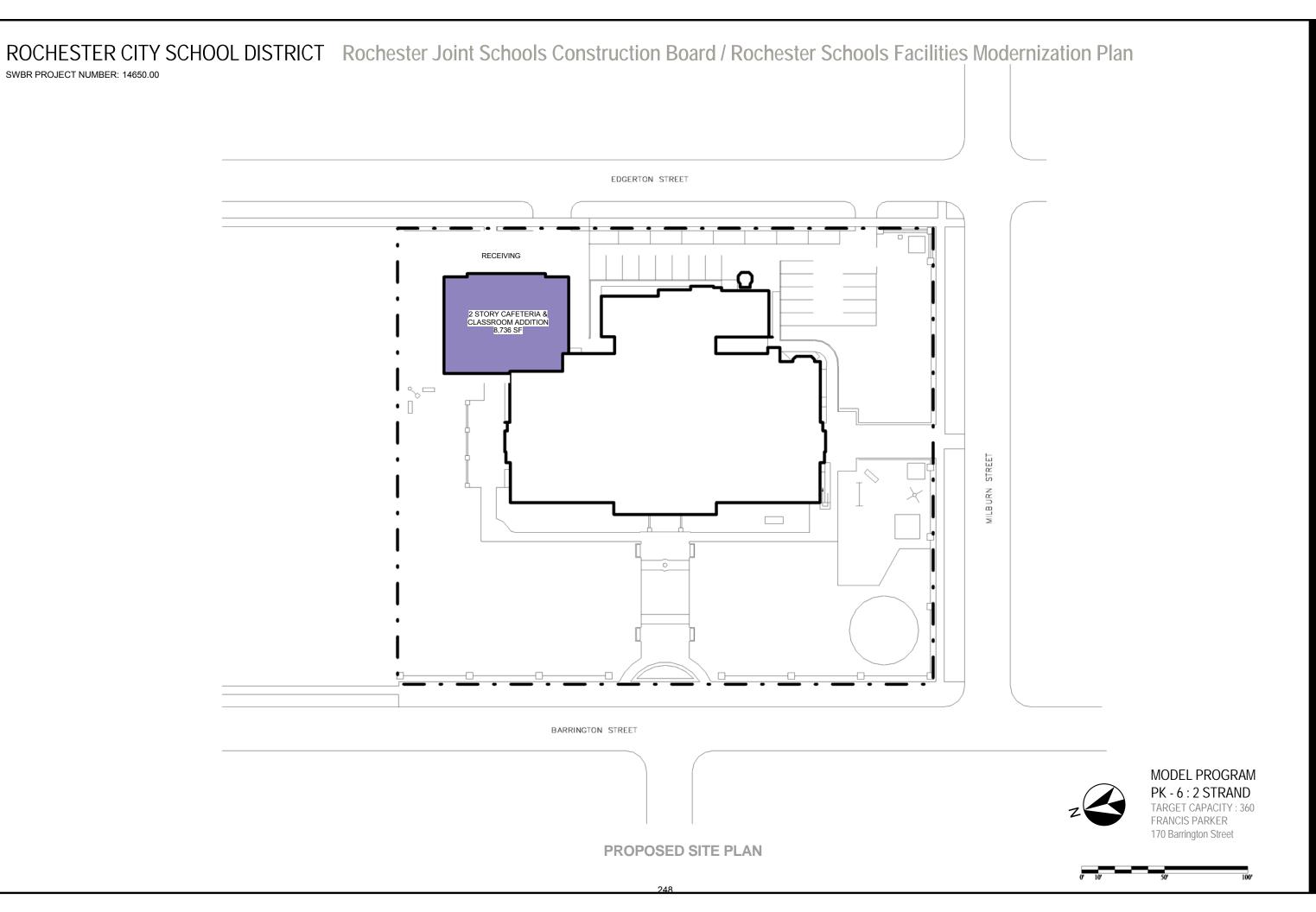
	Existing Bus Loop	Proposed Bus Loop
Buses	Curb Cut	No Change

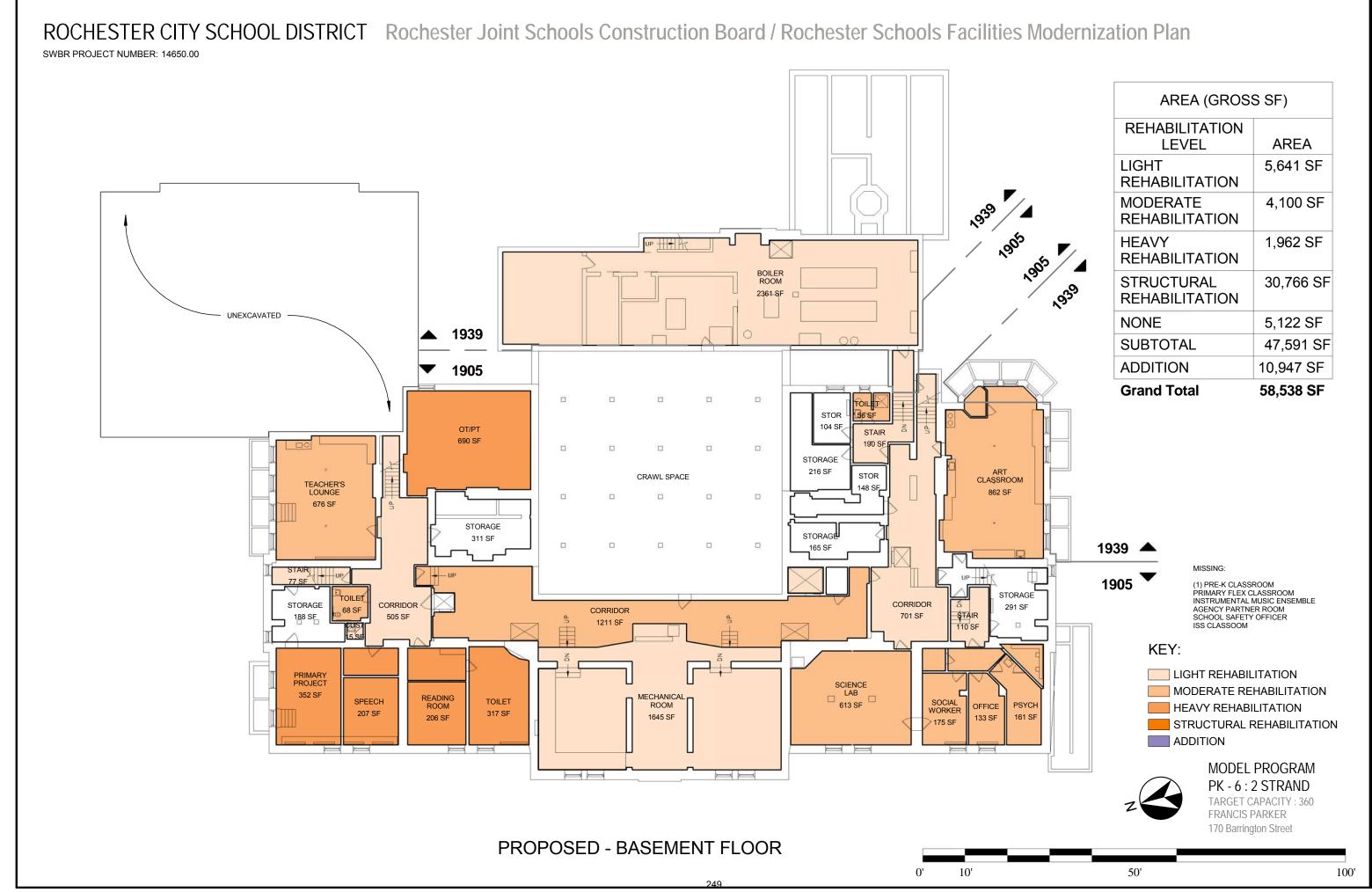
	Existing Total Parking Spaces - paved and striped	Proposed Parking Spaces	Total Parking Spaces
Parking	33	-8	25

\* OFF SITE PARKING REQUIRED

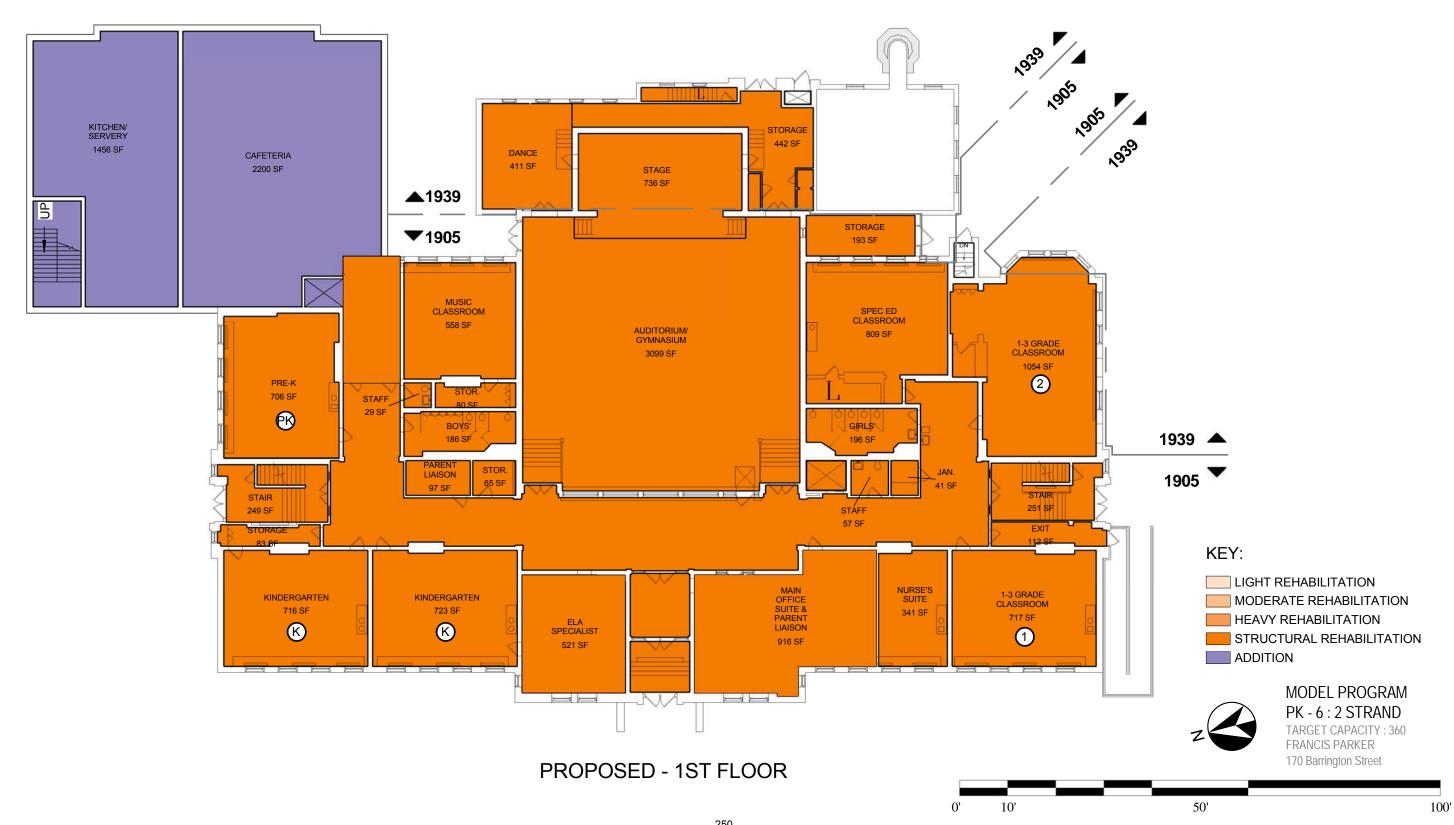


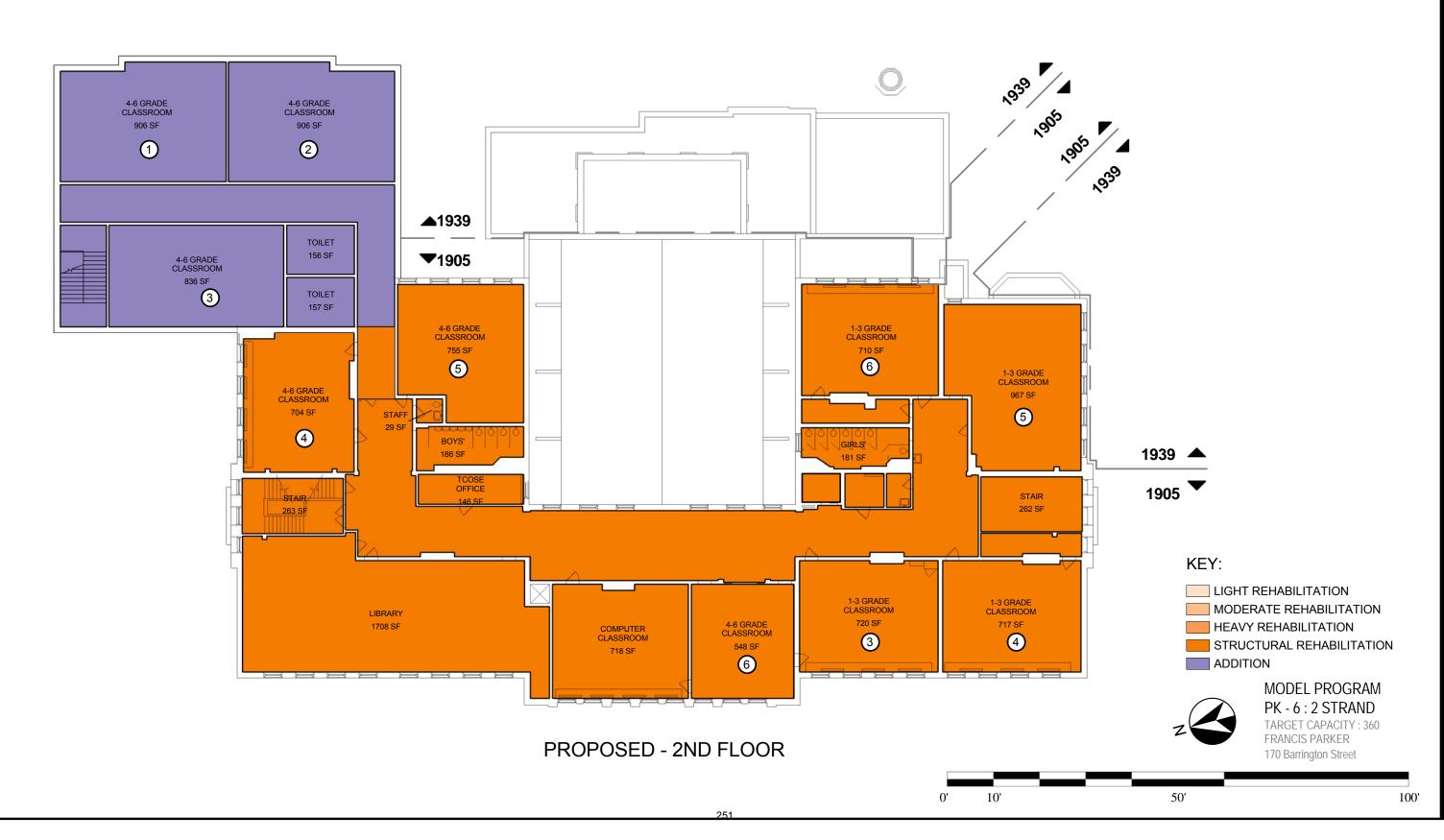
MODEL PROGRAM
PK - 6: 2 STRAND
TARGET CAPACITY: 360
FRANCIS PARKER
170 Barrington Street





SWBR PROJECT NUMBER: 14650.00





SWBR PROJECT NUMBER: 14650.00



#### SITE CONTEXT

	Existing Bus Loop	Proposed Bus Loop
Buses	ON SITE	No Change

	Existing Total Parking Spaces - paved and striped	Proposed Parking Spaces	Total Parking Spaces
Parking	67	0	67



MODEL PROGRAM
Pre K - 6: 3 STRAND
TARGET CAPACITY: 488
ADLAI E. STEVENSON
88 Kirkland Road

100'

# ROCHESTER CITY SCHOOL DISTRICT Rochester Joint Schools Construction Board / Rochester Schools Facilities Modernization Plan SWBR PROJECT NUMBER: 14650.00 KENWOOD AVENUE MODEL PROGRAM Pre K - 6: 3 STRAND TARGET CAPACITY: 488 ADLAI E. STEVENSON 88 Kirkland Road KIRKLAND ROAD PROPOSED - SITE PLAN 0' 20' 200'

#### 1963 1963 $\sim$ 263 SF RG&EELEC STOR STOR 123 SF93 SF 840 SF STAGE 122 SF 220 SF STOR 937 SF STOR 190 SF < 152 SF STOR CASE CONF 169 SF 150 SF KITCHEN STOR 851 SF STOR 1202 SF BOILER GYMNASIUM OFFICE 106 SF 1261 SF 3943 SF CAFETERIA PE OFFICE 106 SF ART 857 SF 42 SF CORRIDOR STAIR STAIR CUST 244 SF 4223 SF 66 SF 299 SF 161 SF 425 SF COMPUTER CLASSROOM **SPEECH** 858 SF 411 SF 0 0 0 0 0 0 0 0 0 0 0 1-3 CLASSROOM CLASSROOM 6:1:2 851 SF 851 SF 3 1-3 CLASSROOM CLASSROOM 851 SF 2 INDERGARTEN CLASSROOM 851 SF 6:1+4 845 SF SPEC ED CLASSROOM 8:1:3 408 SF 832 SF PRE-K PRE-K FIA INDERGARTEN KINDERGARTEN 1342 SF 1325 SF SPECIALIST 850 SF 848 SF **®** 515 SF SPEC ED **®** SPEC ED K K CLASSROOM 1128 SF 1044 SF STAIR 26 SF 830 SF SPEECH 229 SF NURSE 370 SF STOR STOR 586 SF 35 SF STAFF OFFICE CORRIDOR 21 SF 23 SF 29 SF 32 SF 68 SF 2851 SF 121 SF 2906 SF ARENTESOURCE PTSA ROOM SPEC ED SPEC ED SPEC ED SPEC ED 229 SF 286 SF CLASSROOM 1457 SF 8:1:3 8:1:3 6:1:2 AGENCY PARTNER 1 825 SF 831 SF 808 SF 808 SF 138 SF

ROCHESTER CITY SCHOOL DISTRICT Rochester Joint Schools Construction Board / Rochester Schools Facilities Modernization Plan

SWBR PROJECT NUMBER: 14650.00

#### PROPOSED - FIRST FLOOR PLAN

AREA (GROSS SF)		
REHABILITATION LEVEL	AREA	
LIGHT REHABILITATION	31,823 SF	
MODERATE REHABILITATION	44,713 SF	
HEAVY REHABILITATION	5,058 SF	
STRUCTURAL REHABILITATION	0 SF	
NONE	8,195 SF	
Grand Total	89,789 SF	

#### KEY:

LIGHT REHABILITATION

MODERATE REHABILITATION

HEAVY REHABILITATION

#### MISSING:

- OTHER CLASSROOM
- MUSIC ENSEMBLE
- PRIMARY FLEX CLASSROOM
- ISS



MODEL PROGRAM
Pre K - 6: 3 STRAND
TARGET CAPACITY: 488
ADLAI E. STEVENSON
88 Kirkland Road



#### ROCHESTER CITY SCHOOL DISTRICT Rochester Joint Schools Construction Board / Rochester Schools Facilities Modernization Plan SWBR PROJECT NUMBER: 14650.00 963 1963 $\sim$ 4-6 CLASSROOM ESOL 840 SF 8 413 SF 4-6 CLASSROOM 4-6 CLASSROOM 847 SF 851 SF UPPER CAFETERIA 9 UPPER GYMNASIUM 7 GIRLS' T 224 SF BOYSOD CLASSROOM SSO 3 STAFE TEACHER LOUNGE MATH 857 SF 6 416 SF 491 SF STAFF CUST CORRIDOR STAIR -5527 SF 159 SF 53 SF 299 SF 214 SF 4-6 CLASSROOM 4-6 CLASSROOM COMPUTER CLASSROOM 12:1+1 LIBRARY CLASSROOM 858 SF 851 SF 1679 SF 828 SF 830 SF 4 SPEC ED 4-6 CLASSROOM CLASSROOM 12:1+1 851 SF 851 SF 4-6 CLASSROOM 4-6 CLASSROOM 864 SF 864 SF 1-3 CLASSROOM CLASSROOM 844 SF 844 SF 8 9 1-3 CLASSROOM 1-3 CLASSROOM 851 SF 848 SF 7 BOYS' 1 6 SPEC ED STAIR CUST 242 SF -6:1+4 851 SF 29 SF GIRLS'T CLASSROOM RESOURCE CLASSROOM 844 SF ROOM 837 SF 844 SF 4

#### PROPOSED - SECOND FLOOR PLAN

5

#### KEY:

LIGHT REHABILITATION

MODERATE REHABILITATION HEAVY REHABILITATION

#### MISSING:

- OTHER CLASSROOM
- MUSIC ENSEMBLE
- PRIMARY FLEX CLASSROOM
- ISS



MODEL PROGRAM Pre K - 6: 3 STRAND TARGET CAPACITY: 488 ADLAI E. STEVENSON 88 Kirkland Road



SWBR PROJECT NUMBER: 14650.00



#### SITE CONTEXT

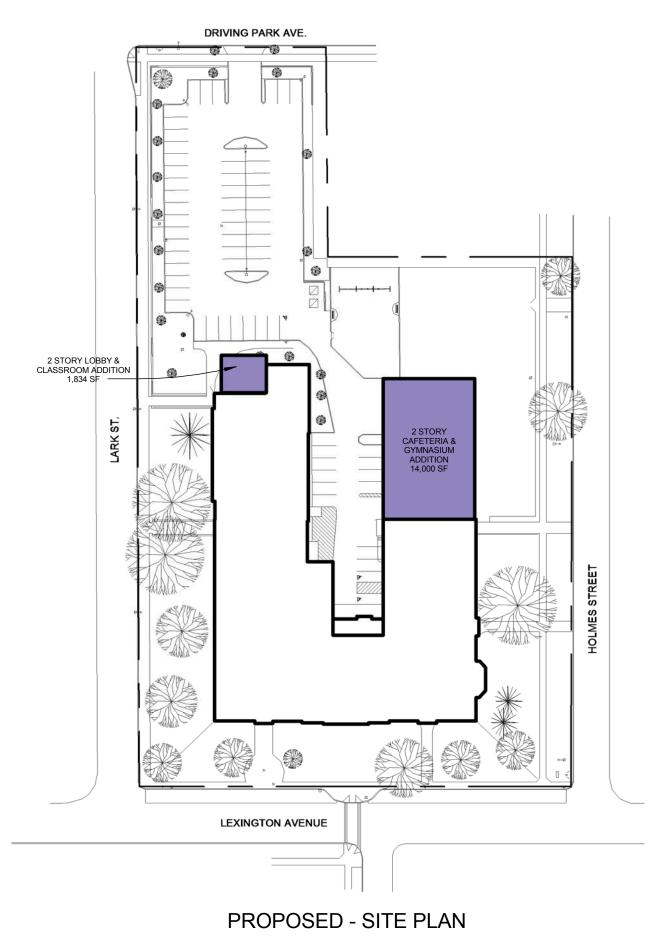
	Existing Bus Loop	Proposed Bus Loop
Buses	Curb Recess on Lark St	No Change

	Existing Total Parking	Proposed	Total Parking
	Spaces - paved and striped	Parking Spaces	Spaces
Parking	64	0	64



MODEL PROGRAM
Pre K - 6: 3 STRAND
TARGET CAPACITY: 582
Dr. LOUIS A. CERULLI
530 Lexington Avenue

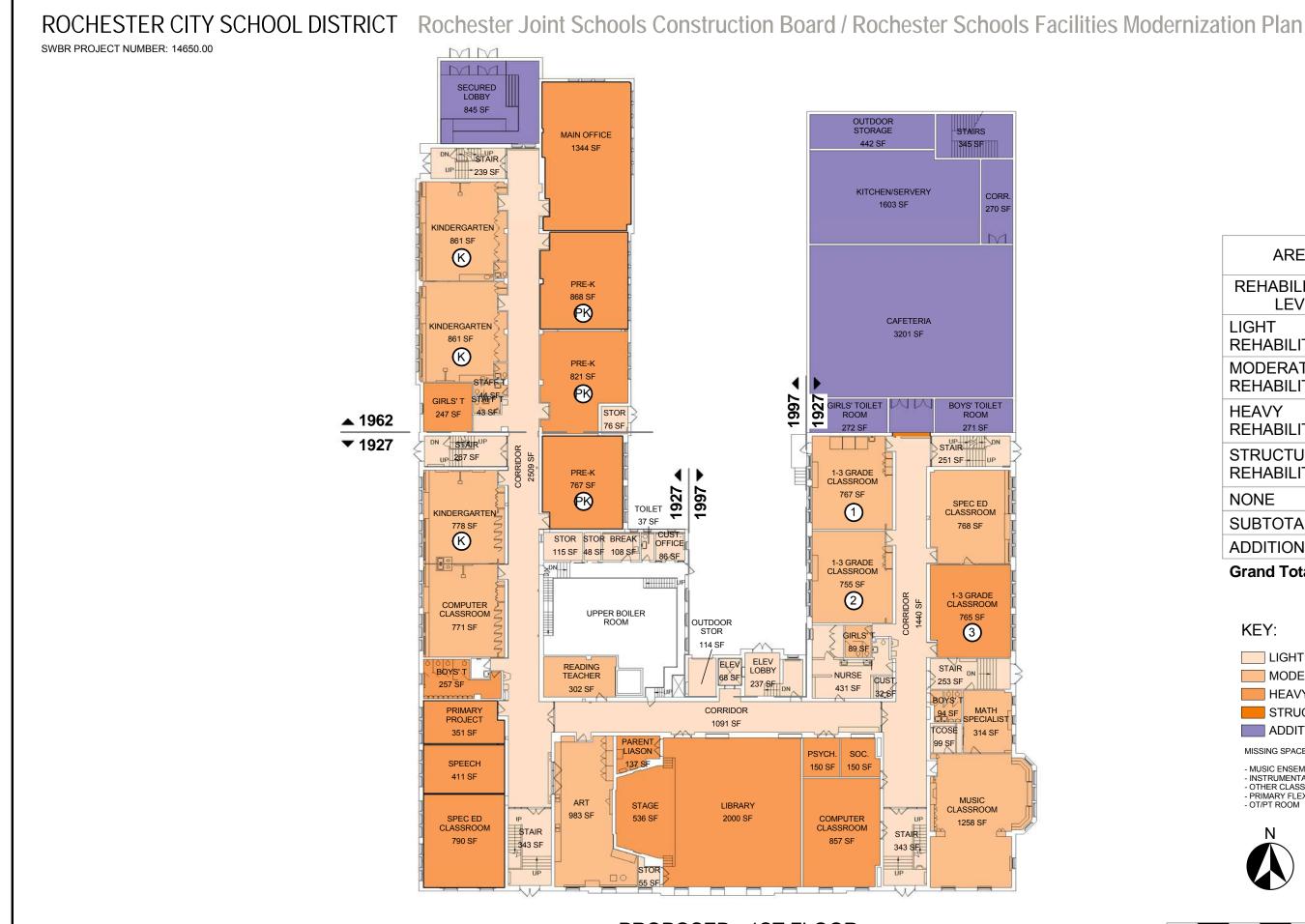
SWBR PROJECT NUMBER: 14650.00





MODEL PROGRAM Pre K - 6: 3 STRAND TARGET CAPACITY: 582 Dr. LOUIS A. CERULLI

530 Lexington Avenue



AREA (GROSS SF)		
REHABILITATION LEVEL	AREA	
LIGHT REHABILITATION	15,054 SF	
MODERATE REHABILITATION	22,981 SF	
HEAVY REHABILITATION	13,430 SF	
STRUCTURAL REHABILITATION	0 SF	
NONE	9,460 SF	
SUBTOTAL	60,925 SF	
ADDITION	15,834 SF	
Grand Total	76 759 SF	

Grand Total 76,759 SI

#### KEY:

LIGHT REHABILITATION MODERATE REHABILITATION HEAVY REHABILITATION STRUCTURAL REHABILITATION ADDITION

#### MISSING SPACES:

- MUSIC ENSEMBLE (ON STAGE)
- INSTRUMENTAL MUSIC OTHER CLASSROOM
- PRIMARY FLEX CLASSROOM OT/PT ROOM



MODEL PROGRAM Pre K - 6: 3 STRAND

TARGET CAPACITY: 582 Dr. LOUIS A. CERULLI 530 Lexington Avenue



# ROCHESTER CITY SCHOOL DISTRICT Rochester Joint Schools Construction Board / Rochester Schools Facilities Modernization Plan SWBR PROJECT NUMBER: 14650.00 4-6 GRADE CLASSROOM ISS 824 SF

654 SF (1) STORAGE STAIRS 345 SF 562 SF STAIR DN 264 SF SPEC ED CLASSROOM 671 SF GYM 4-6 GRADE 2489 SF 874 SF 2 4-6 GRADE 4 ROLL-UP CURTAIN 4-6 GRADE GYM 876 SF 2489 SF 3 4-6 GRADE CLASSROOM 869 SF 1997⊾ (5) SPEECH 1927 P.E. OFFICE SSO CORRIDOR 394 SF **1962** 271 SF 271 SF 163 SF ▼ 1927 STAIR STAIR **DN 265 SF** 260 SFDN 4-6 GRADE CLASSROOM 1-3 GRADE CLASSROOM 768 SF 1997 1927 775 SF 1-3 GRADE CLASSROOM 6 4-6 GRADE 4 CLASSROOM 777 SF 767 SF 6 7 1-3 GRADE CLASSROOM 773 SF RESOURCE **(5)** 1-3 GRADE CLASSROOM 362 SF ROOF 775 SF CASE OFFICE/ 7 GIRLS' T STAFF 388 SF 203 SF CUST ELEV. ELEV BOYS'T ESOL BOYS'T 39 SF RESOURCE MACH 68 SF 218 SF STAFF 267 SF 112 SF 256 SF 1-3 GRADE CLASSROOM 1059 SF 4-6 GRADE AGENCY PARTNER ROOM GIRLS' T 829 SF **SPEECH** 764 SF 205 SF 8 310 SF 135 SF 8 PTSA/PARENT **ESOL** 255 SF UPPER LIBRARY 307 SF 1-3 GRADE 4-6 GRADE CLASSROOM STAIRDN STAFF LOUNGE ELA SPECIALIST 269 SF 767 SF 260/SF 9 9 588 SF 428 SF

KEY:

LIGHT REHABILITATION MODERATE REHABILITATION

HEAVY REHABILITATION

STRUCTURAL REHABILITATION ADDITION

MISSING SPACES:

- MUSIC ENSEMBLE (ON STAGE)
- INSTRUMENTAL MUSIC OTHER CLASSROOM
- PRIMARY FLEX CLASSROOM OT/PT ROOM



MODEL PROGRAM Pre K - 6: 3 STRAND TARGET CAPACITY: 582

Dr. LOUIS A. CERULLI 530 Lexington Avenue



SWBR PROJECT NUMBER: 14650.00



#### **SITE CONTEXT**

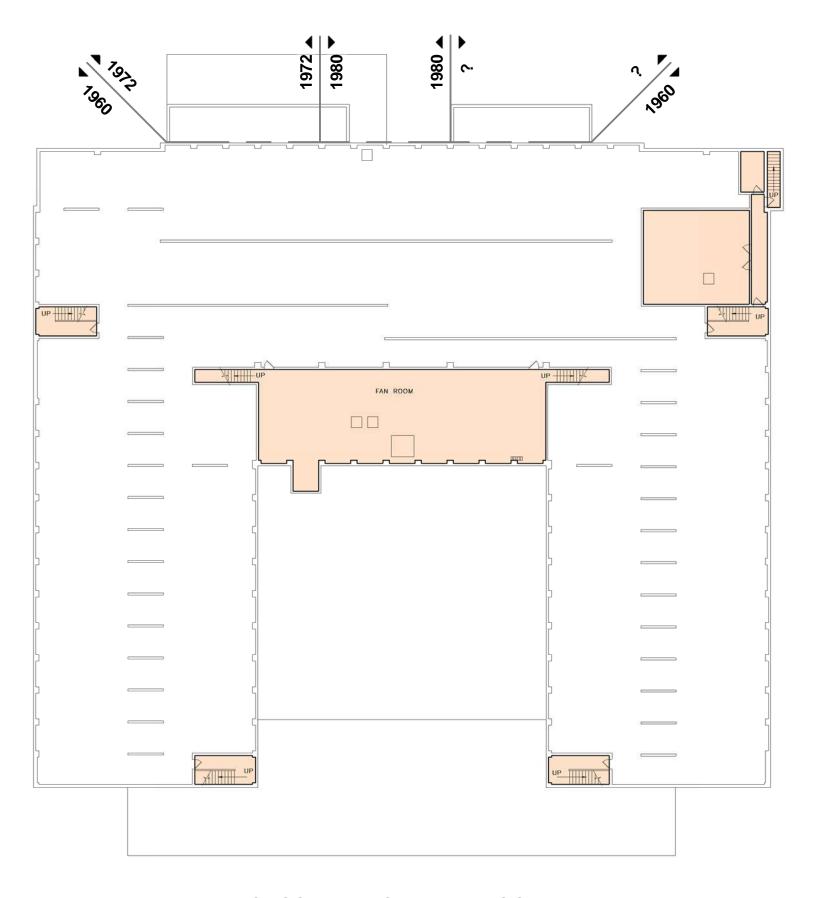
	Existing Bus Loop	Proposed Bus Loop
Buses	On Site	Curb Recess

	Existing Total Parking Spaces - paved and striped	Proposed Parking Spaces	Total Parking Spaces
Parking	44	27	71



MODEL PROGRAM
Pre K - 6 : 3 STRAND
TARGET CAPACITY: 582
PINNACLE
194 Field Street

SWBR PROJECT NUMBER: 14650.00



AREA (GROSS SF)		
REHABILITATION LEVEL	AREA	
LIGHT REHABILITATION	30,089 SF	
MODERATE REHABILITATION	18,455 SF	
HEAVY REHABILITATION	12,902 SF	
STRUCTURAL REHABILITATION	1,825 SF	
NONE	7,928 SF	
SUBTOTAL	71,199 SF	
ADDITION	12,244 SF	

KEY:

**Grand Total** 

LIGHT REHABILITATION

MODERATE REHABILITATION

HEAVY REHABILITATION STRUCTURAL REHABILITATION

**ADDITION** MISSING SPACES:

UNDERSIZED SPACES:

83,443 SF

- CAFETERIA - STAGE

- MUSIC ENSEMBLE ROOM (ON STAGE) - PRIMARY FLEX CLASSROOM - OTHER CLASSROOM - PARENT LIAISON (IN MAIN OFFICE SUITE)



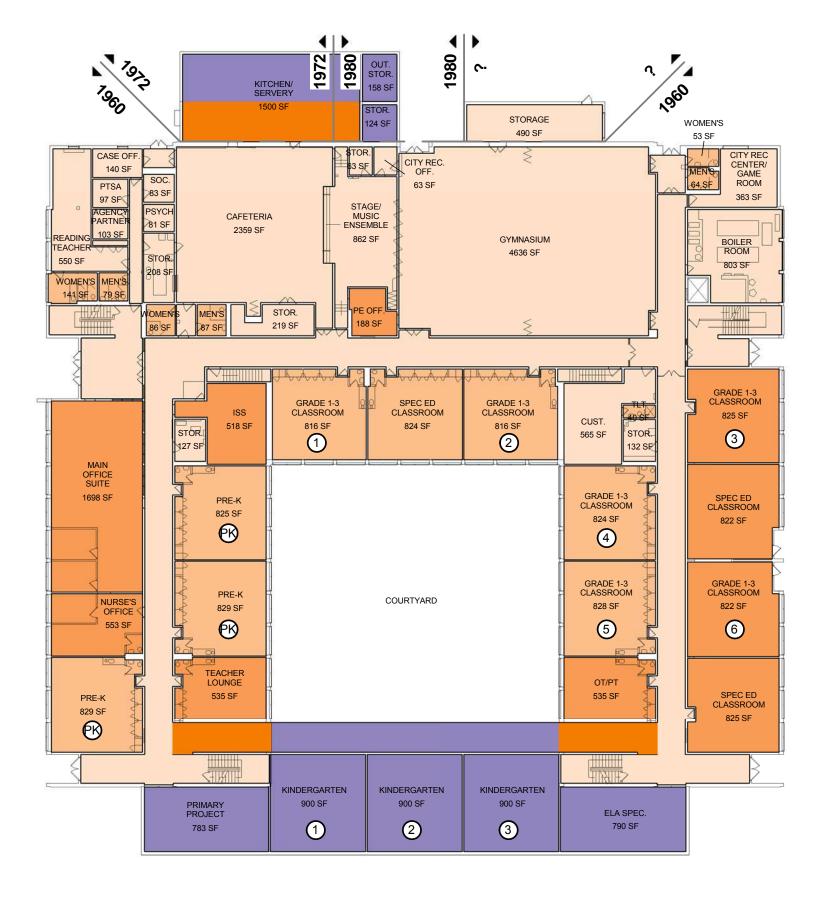
MODEL PROGRAM Pre K - 6: 2 STRAND

TARGET CAPACITY: 582 PINNACLE 194 Field Street



PROPOSED - BASEMENT FLOOR PLAN

SWBR PROJECT NUMBER: 14650.00



KEY:

UNDERSIZED SPACES:

OM - CAFETERIA
- STAGE

- MUSIC ENSEMBLE ROOM (ON STAGE) - PRIMARY FLEX CLASSROOM

CLASSROOM
- OTHER CLASSROOM
- PARENT LIAISON
(IN MAIN OFFICE SUITE)

**ADDITION** 

MISSING SPACES:

MODEL PROGRAM Pre K - 6 : 2 STRAND

TARGET CAPACITY: 582
PINNACLE
194 Field Street



LIGHT REHABILITATION

| MODERATE REHABILITATION | HEAVY REHABILITATION

STRUCTURAL REHABILITATION

PROPOSED - FIRST FLOOR PLAN

100'

# ROCHESTER CITY SCHOOL DISTRICT Rochester Joint Schools Construction Board / Rochester Schools Facilities Modernization Plan

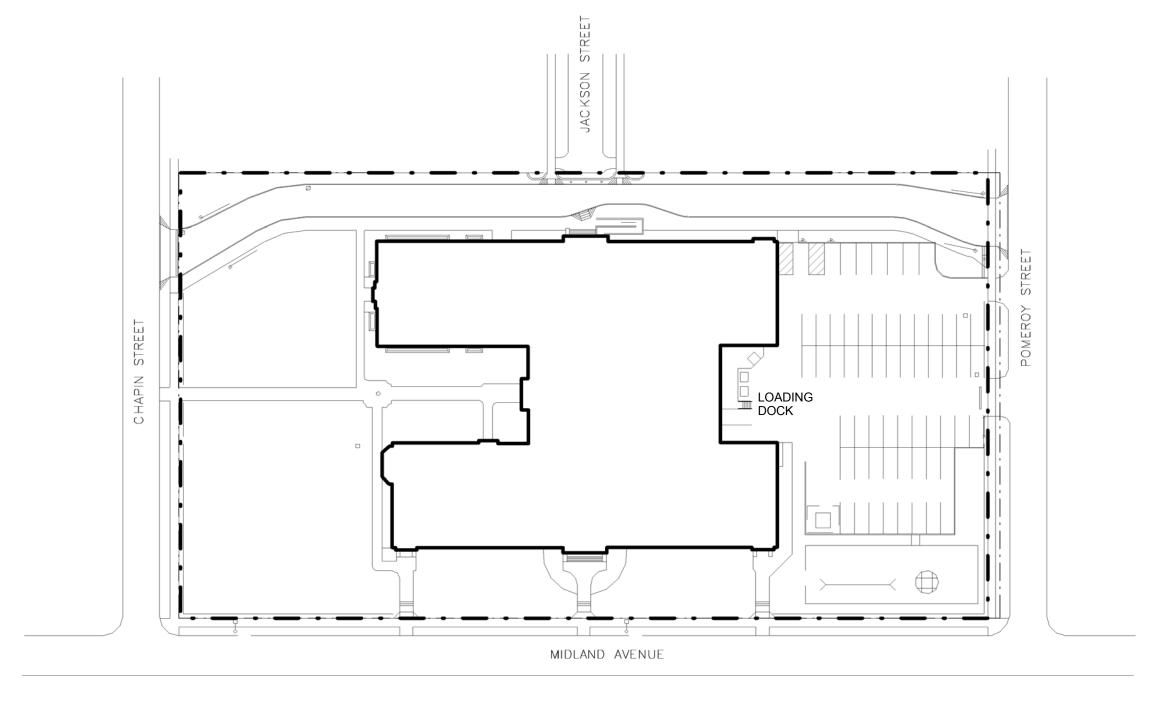
SWBR PROJECT NUMBER: 14650.00



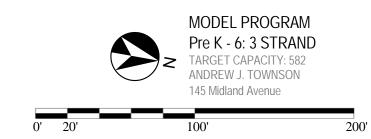
#### PROPOSED - SECOND FLOOR PLAN

#### KEY: LIGHT REHABILITATION MODERATE REHABILITATION HEAVY REHABILITATION STRUCTURAL REHABILITATION **ADDITION** MISSING SPACES: UNDERSIZED SPACES: - CAFETERIA - STAGE - MUSIC ENSEMBLE ROOM - PRIMARY FLEX CLASSROOM - OTHER CLASSROOM - PARENT LIAISON (IN MAIN OFFICE SUITE) MODEL PROGRAM Pre K - 6: 2 STRAND **TARGET CAPACITY: 582** PINNACLE 194 Field Street

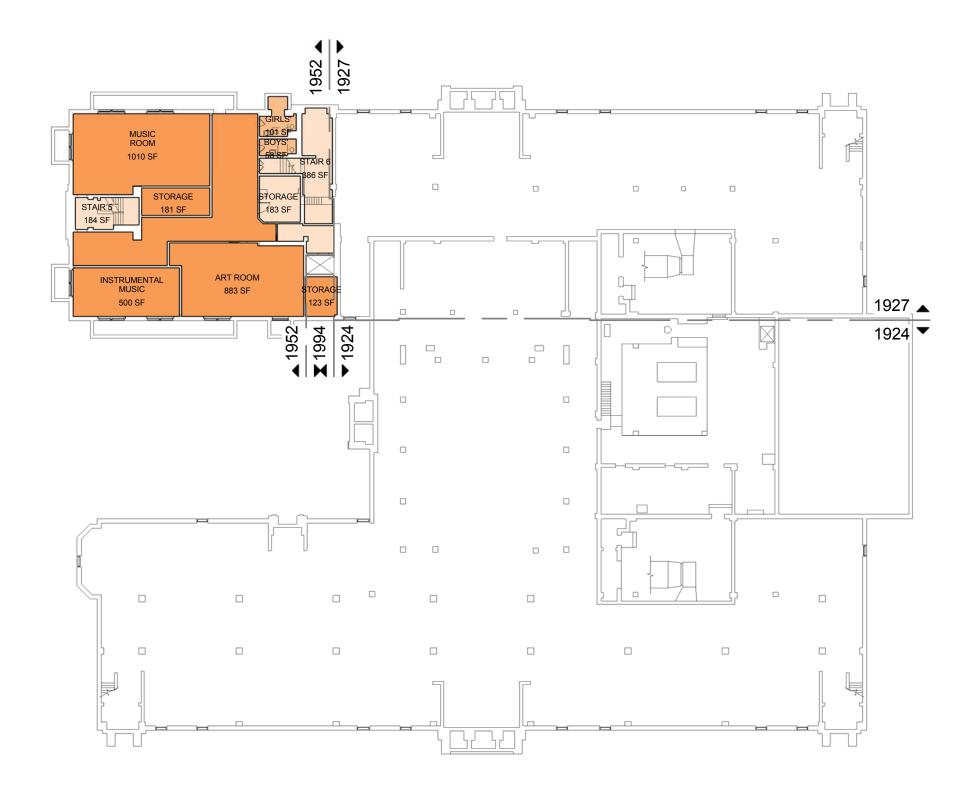
SWBR PROJECT NUMBER: 14650.00



PROPOSED - SITE PLAN



SWBR PROJECT NUMBER: 14650.00



PROPOSED -	BASEMENT PL	$\Delta N$
FROFUSED -	DASCINICIAL LE	_/\I\

AREA (GROSS SF)		
REHABILITATION LEVEL	AREA	
LIGHT REHABILITATION	28,127 SF	
MODERATE REHABILITATION	25,947 SF	
HEAVY REHABILITATION	9,705 SF	
STRUCTURAL REHABILITATION	4,100 SF	
NONE	13,939 SF	
Grand Total	81,818 SF	

KEY:

LIGHT REHABILITATION

MODERATE REHABILITATION

HEAVY REHABILITATION

STRUCTURAL REHABILITATION

**ADDITION** 

MISSING SPACES:

- PRIMARY FLEX CLASSROOM
- OTHER CLASSROOM
- MUSIC ENSEMBLE (ON STAGE)



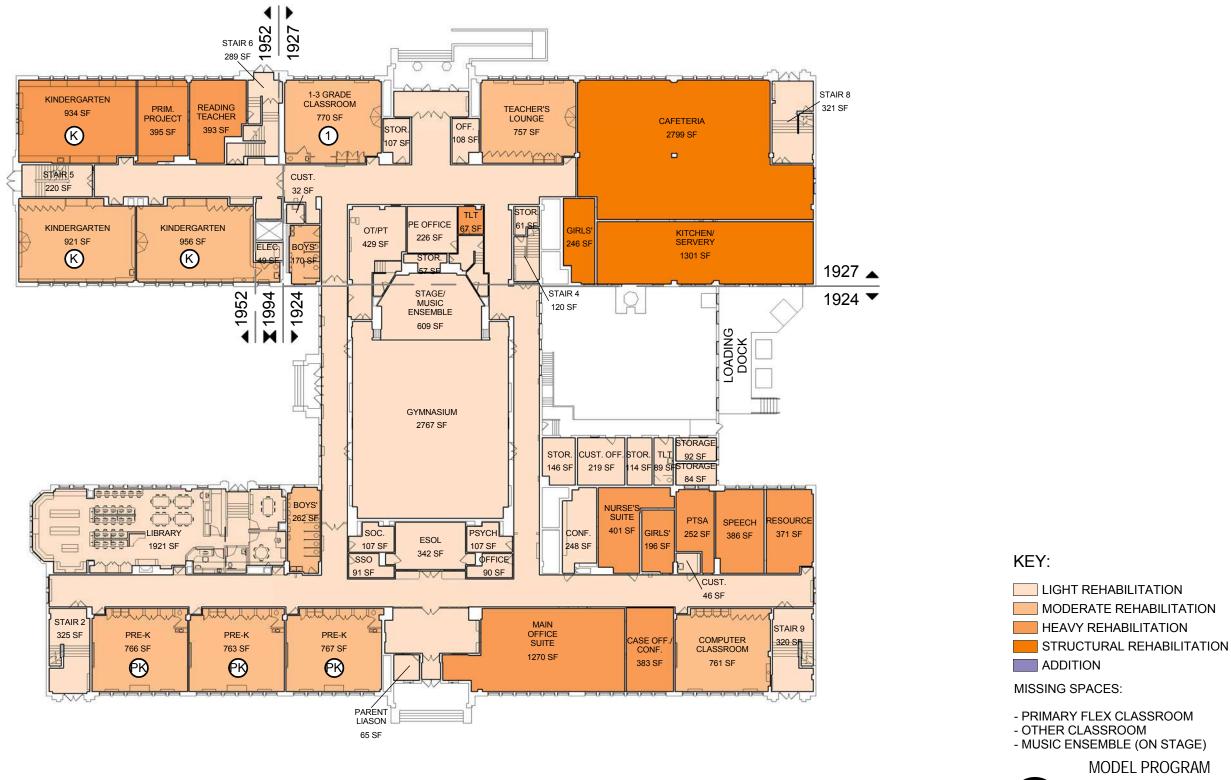
MODEL PROGRAM
Pre K - 6: 3 STRAND
TARGET CAPACITY: 582
ANDREW J. TOWNSON
145 Midland Avenue



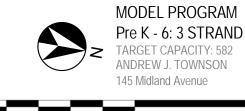
100'

#### ROCHESTER CITY SCHOOL DISTRICT Rochester Joint Schools Construction Board / Rochester Schools Facilities Modernization Plan

SWBR PROJECT NUMBER: 14650.00

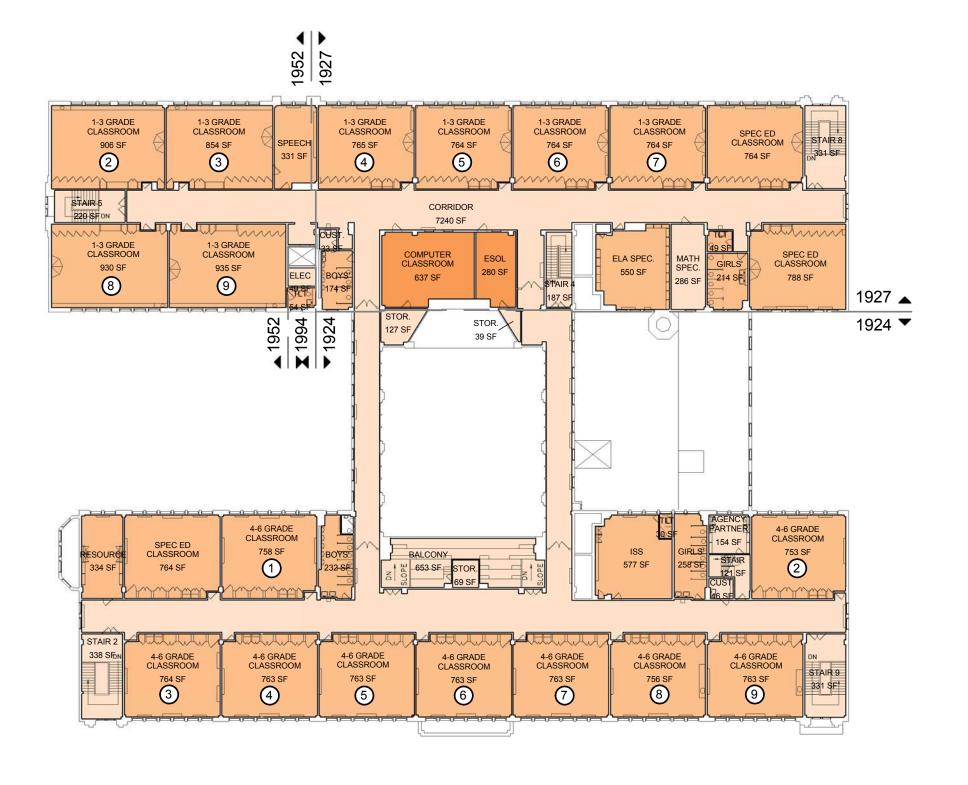


#### PROPOSED - FIRST FLOOR PLAN



50'

SWBR PROJECT NUMBER: 14650.00



#### PROPOSED - SECOND FLOOR PLAN

# KEY: LIGHT REHABILITATION MODERATE REHABILITATION HEAVY REHABILITATION STRUCTURAL REHABILITATION ADDITION MISSING SPACES:


- PRIMARY FLEX CLASSROOM
- OTHER CLASSROOM
- MUSIC ENSEMBLE (ON STAGE)



MODEL PROGRAM
Pre K - 6: 3 STRAND
TARGET CAPACITY: 582
ANDREW J. TOWNSON
145 Midland Avenue



SWBR PROJECT NUMBER: 14650.00



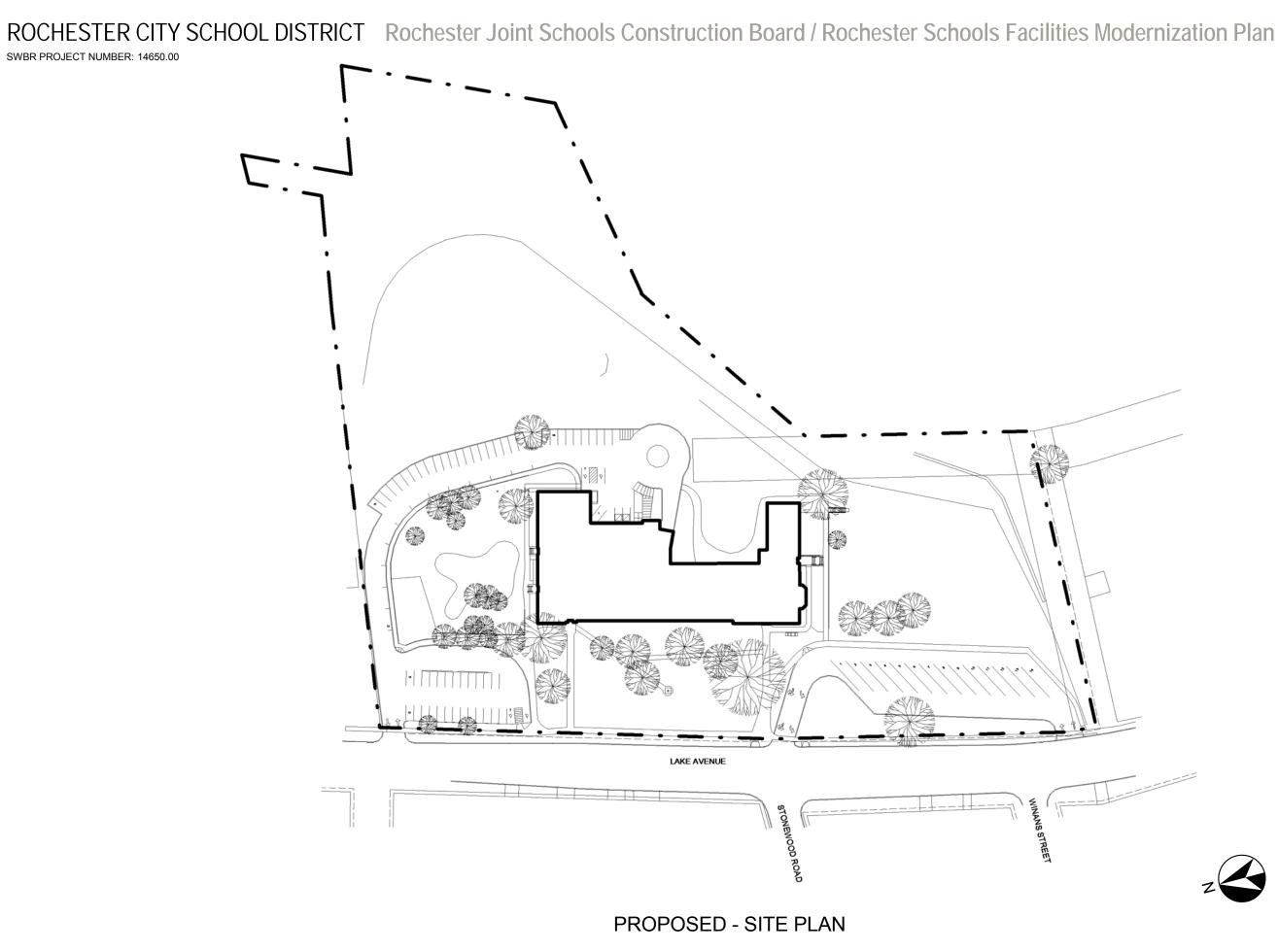
#### SITE CONTEXT

	Existing Bus Loop	Proposed Bus Loop
Buses	On Site	No Change

	Existing Total Parking Spaces - paved and striped	Proposed Parking Spaces	Total Parking Spaces
Parking	73	0	73



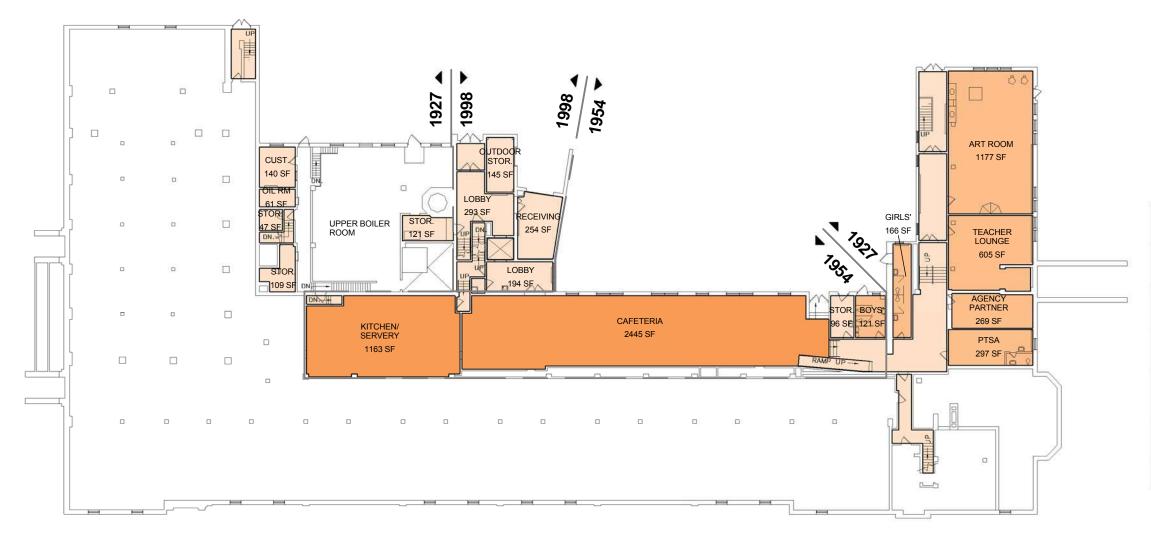
MODEL PROGRAM
Pre K - 6 : 2 STRAND
TARGET CAPACITY: 398
ABELARD REYNOLDS
3330 Lake Avenue



MODEL PROGRAM
Pre K - 6 : 2 STRAND
TARGET CAPACITY: 398
ABELARD REYNOLDS
3330 Lake Avenue

0' 20' 100' 200

SWBR PROJECT NUMBER: 14650.00



AREA (GROSS SF)		
REHABILITATION LEVEL	AREA	
LIGHT REHABILITATION	17,275 SF	
MODERATE REHABILITATION	29,558 SF	
HEAVY REHABILITATION	9,679 SF	
STRUCTURAL REHABILITATION	0 SF	
NONE	9,131 SF	
Grand Total	65,643 SF	

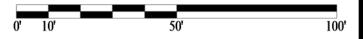
PROPOSED - BASEMENT FLOOR PLAN



KEY:

MODEL PROGRAM Pre K - 6: 2 STRAND

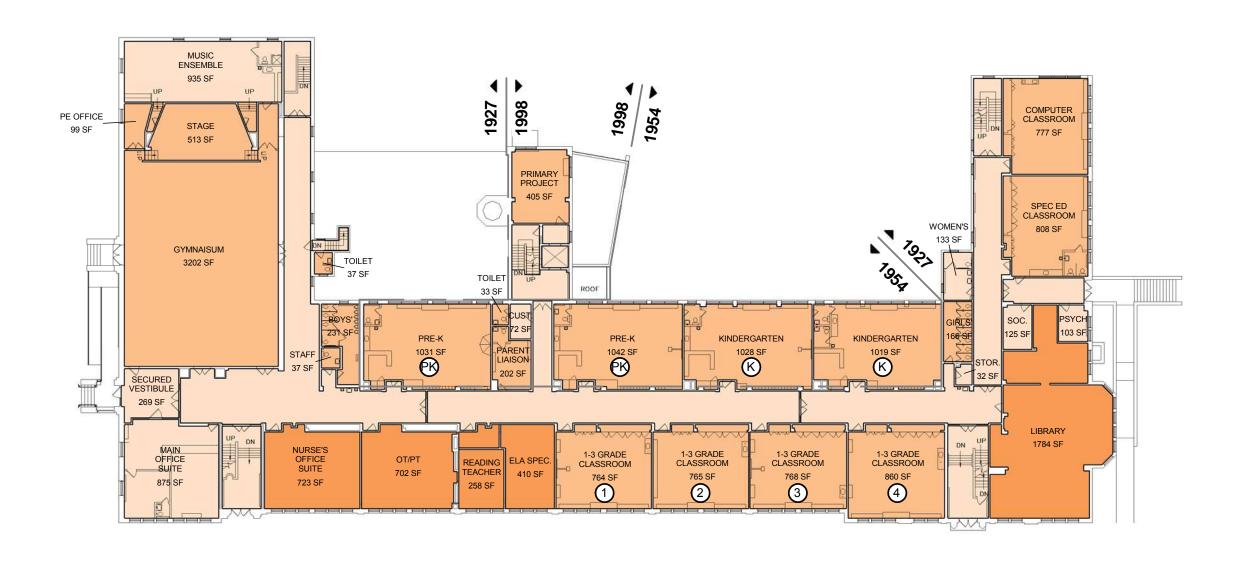
TARGET CAPACITY: 398 ABELARD REYNOLDS 3330 Lake Avenue



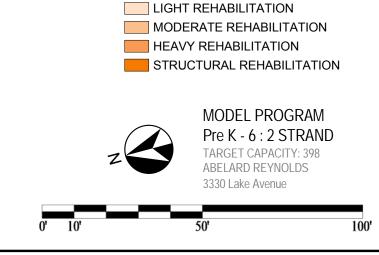
LIGHT REHABILITATION MODERATE REHABILITATION HEAVY REHABILITATION

STRUCTURAL REHABILITATION

SWBR PROJECT NUMBER: 14650.00

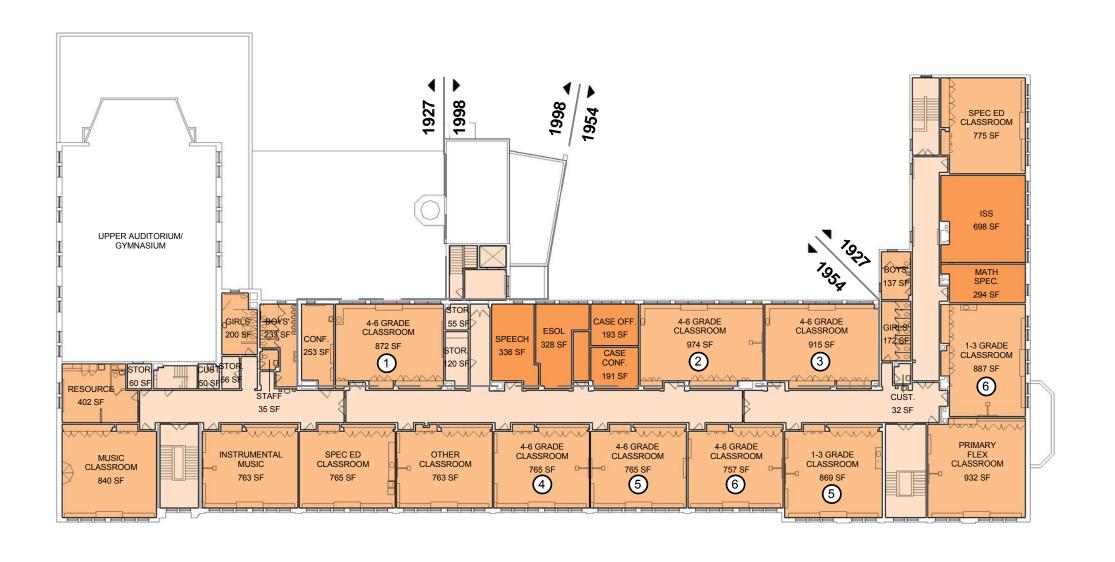


PROPOSED - FIRST FLOOR PLAN

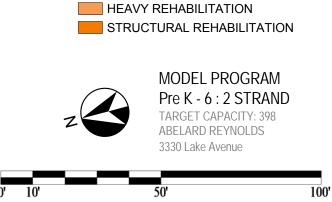


KEY:

SWBR PROJECT NUMBER: 14650.00



PROPOSED - SECOND FLOOR PLAN

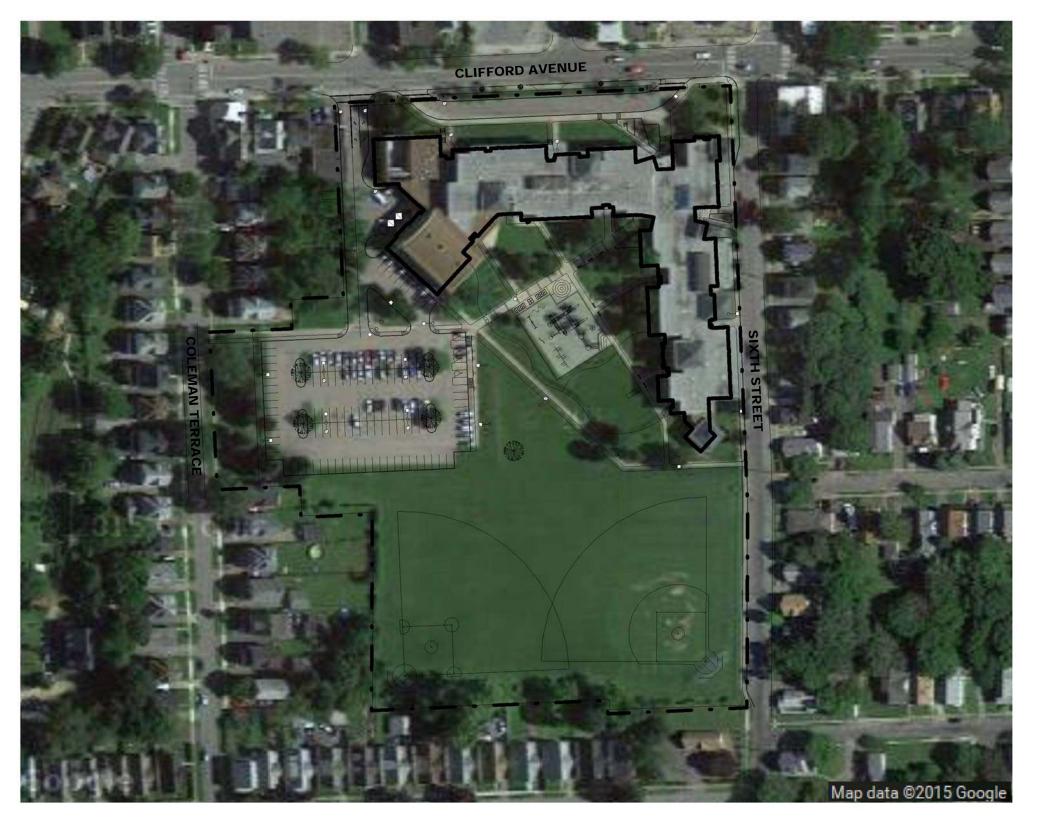


LIGHT REHABILITATION

MODERATE REHABILITATION

KEY:

SWBR PROJECT NUMBER: 14650.00



#### SITE CONTEXT

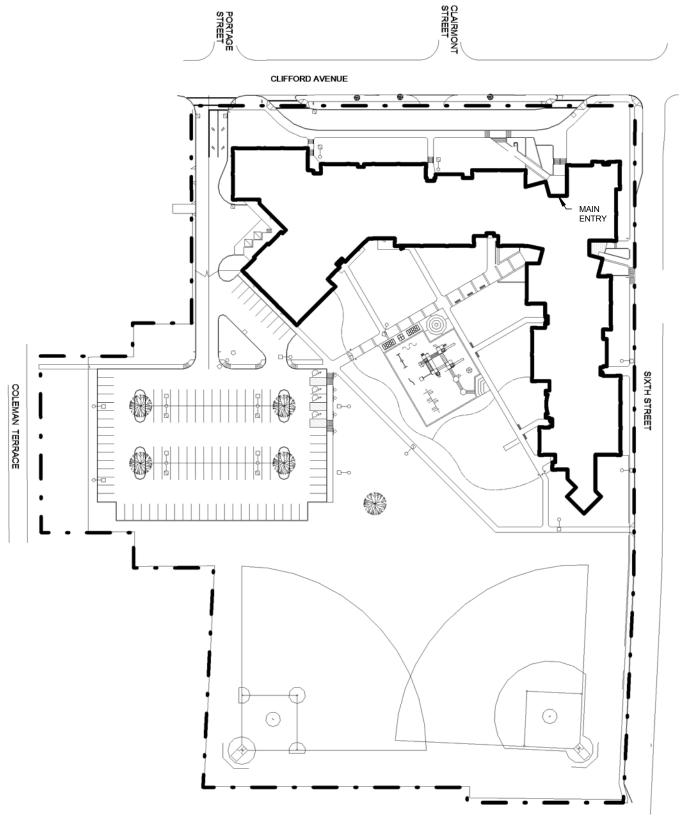
	Existing Bus Loop	Proposed Bus Loop
Buses	On Site	No Change

	Existing Total Parking	Proposed	Total Parking
	Spaces - paved and striped	Parking Spaces	Spaces
Parking	126	0	126

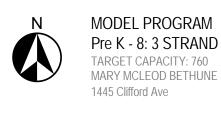


MODEL PROGRAM
Pre K - 8: 3 STRAND
TARGET CAPACITY: 760
MARY MCLEOD BETHUNE
1445 Clifford Ave

SWBR PROJECT NUMBER: 14650.00







#### ROCHESTER CITY SCHOOL DISTRICT Rochester Joint Schools Construction Board / Rochester Schools Facilities Modernization Plan SWBR PROJECT NUMBER: 14650.00 AGENCY PARTNER\_ WORK ROOM 117 SF PARENT LIASON MECH. BOILER/ COURTYARE 95 SF CHILLER MUSIC 1503 SF 1639 SF 423 SF TEACHER LOUNGE CLASSROOM NSTRUMENTA TECH LAB/SHOP 1040 SF ELECON MUSIC 1015 SF 832 SF 975 SF 973 SF 168 SF RECEIVING 7 CAFETERIA STAGE/ MUSIC COMPUTER CLASSROOM ISS 2987 SF **ENSEMBLE** 978 SF 989 SF STOR. 2381 SF 4510 SF 1-3 GRADE CLASSROOM 979 SF 3 1-3 GRADE CLASSROOM 969 SF -2 KINDERGARTEN 1032 SF 1-3 GRADE K 1149 SF (1) KINDERGARTEN 1025 SF (K) PTSA TLT KINDERGARTEN 1033 SF K PROJECT PRE-K MODERATE REHABILITATION TEACHER 1031 SF HEAVY REHABILITATION **(B)** STRUCTURAL REHABILITATION ADDITION PRE-K PRE-K 1037 SF 1036 SF MISSING SPACES: **® (B)** - (1) ART ROOM - OT/PT - OTHER CLASSROOM MEN - PRIMARY FLEX CLASSROOM - MUSIC ENSEMBLE ROOM 81 SF WOMEN 81 SF SPEC ED PROPOSED - FIRST FLOOR PLAN 984 SF

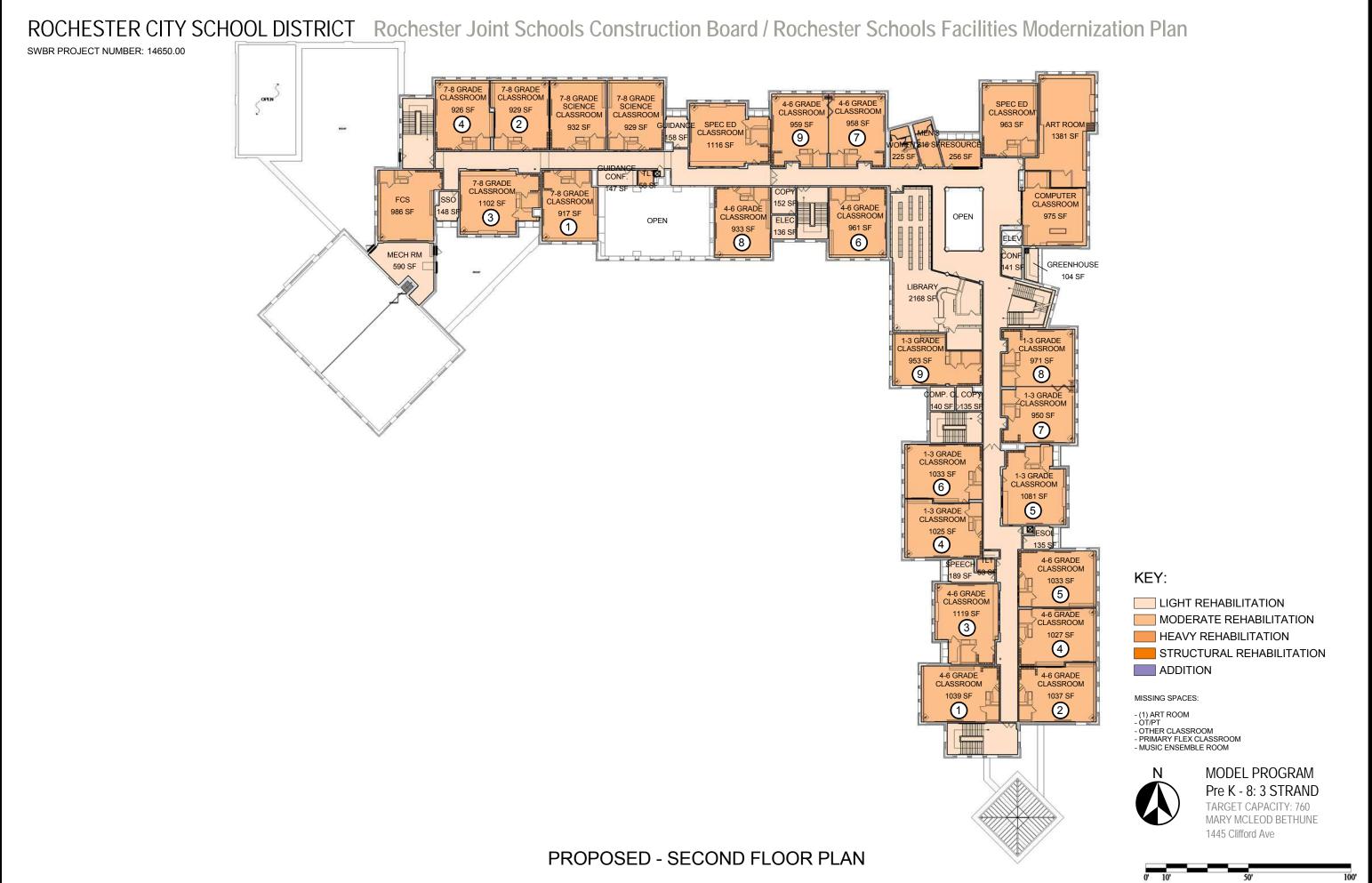
#### AREA (GROSS SF) **REHABILITATION** AREA **LEVEL** LIGHT 38,010 SF REHABILITATION MODERATE 51.368 SF **REHABILITATION** HEAVY 3,865 SF REHABILITATION STRUCTURAL 0 SF REHABILITATION NONE 12,005 SF **Grand Total** 105,248 SF KEY: LIGHT REHABILITATION

MODEL PROGRAM

Pre K - 8: 3 STRAND TARGET CAPACITY: 760

MARY MCLEOD BETHUNE

1445 Clifford Ave



SWBR PROJECT NUMBER: 14650.00



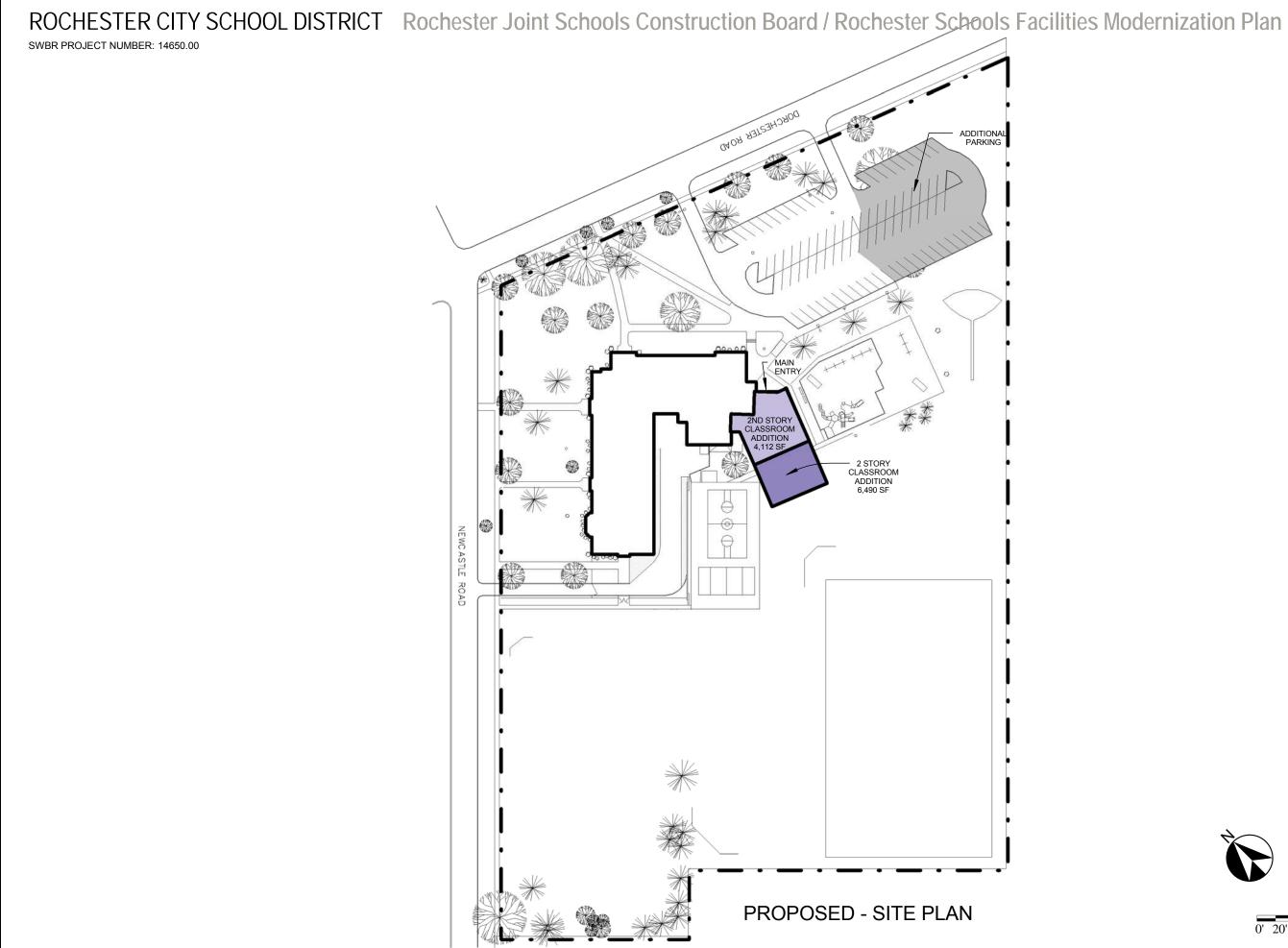
#### **SITE CONTEXT**

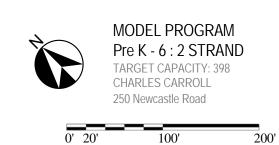
	Existing Bus Loop	Proposed Bus Loop
Buses	Yes	No Change

	Existing Total Parking Spaces - paved and striped	Proposed Parking Spaces	Total Parking Spaces
Parking	44	43	87

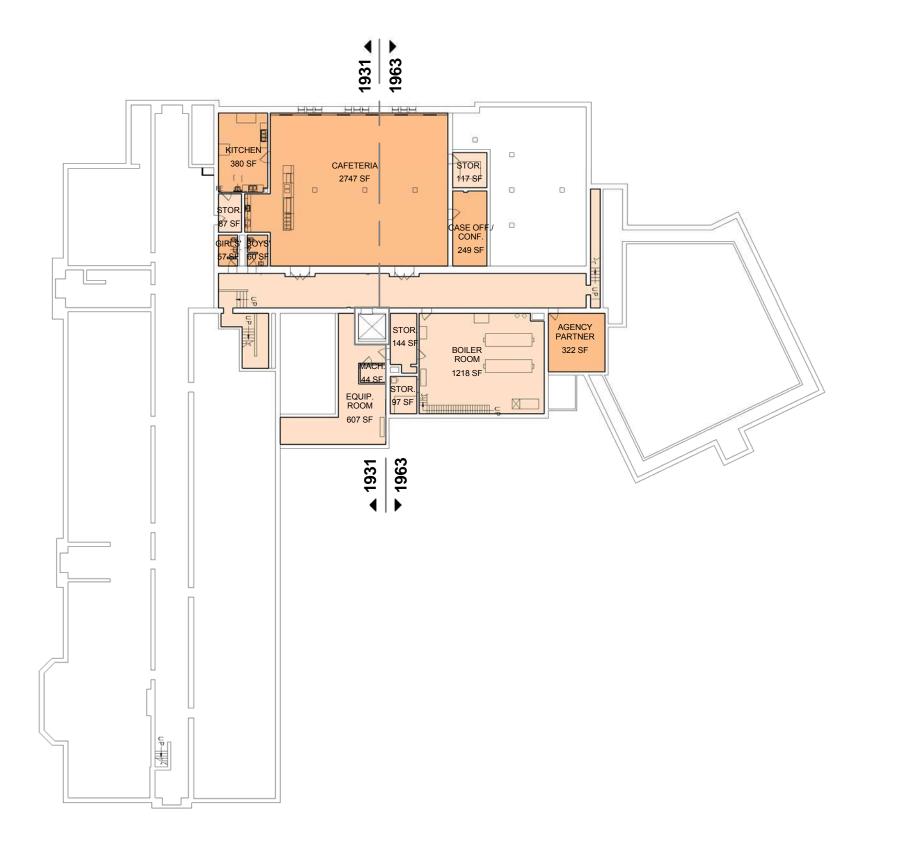


MODEL PROGRAM
Pre K - 6 : 2 STRAND
TARGET CAPACITY: 398
CHARLES CARROLL
250 Newcastle Road





SWBR PROJECT NUMBER: 14650.00



**PROPOSED - BASEMENT** 

#### AREA LEVEL 15,524 SF LIGHT **REHABILITATION** MODERATE 24,430 SF **REHABILITATION** 5,281 SF **HEAVY REHABILITATION** STRUCTURAL 0 SF REHABILITATION NONE 7,338 SF **SUBTOTAL** 52,573 SF 10,602 SF **ADDITION** 63,175 SF **Grand Total**

AREA (GROSS SF)

**REHABILITATION** 

KEY:

LIGHT REHABILITATION MODERATE REHABILITATION HEAVY REHABILITATION STRUCTURAL REHABILITATION

MISSING SPACES:

ADDITION

UNDERSIZED SPACES:

- MUSIC ENSEMBLE (ON STAGE) - STAGE

- TEACHER LOUNGE - LIBRARY - COMPUTER CLASSROOM

- CAFETERIA - KITCHEN/SERVERY

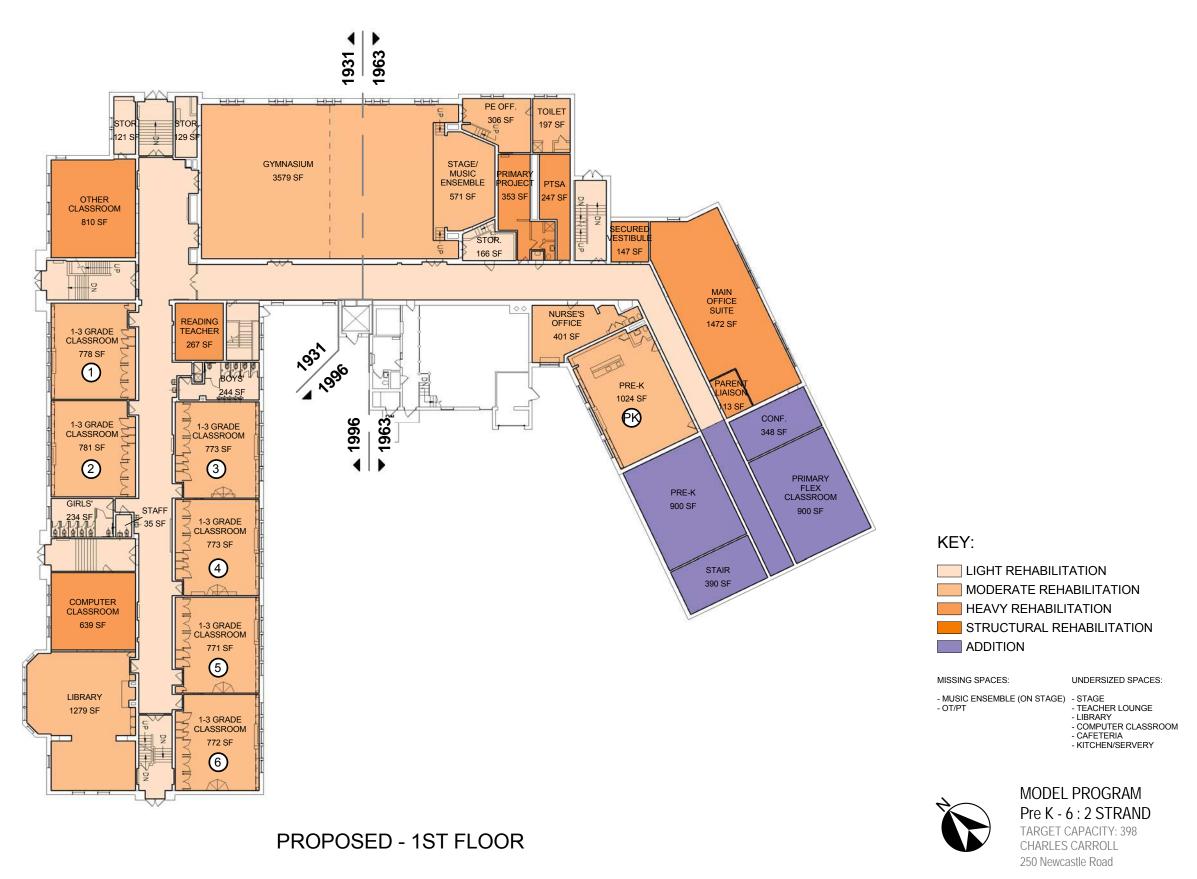


MODEL PROGRAM Pre K - 6: 2 STRAND

TARGET CAPACITY: 398 CHARLES CARROLL 250 Newcastle Road

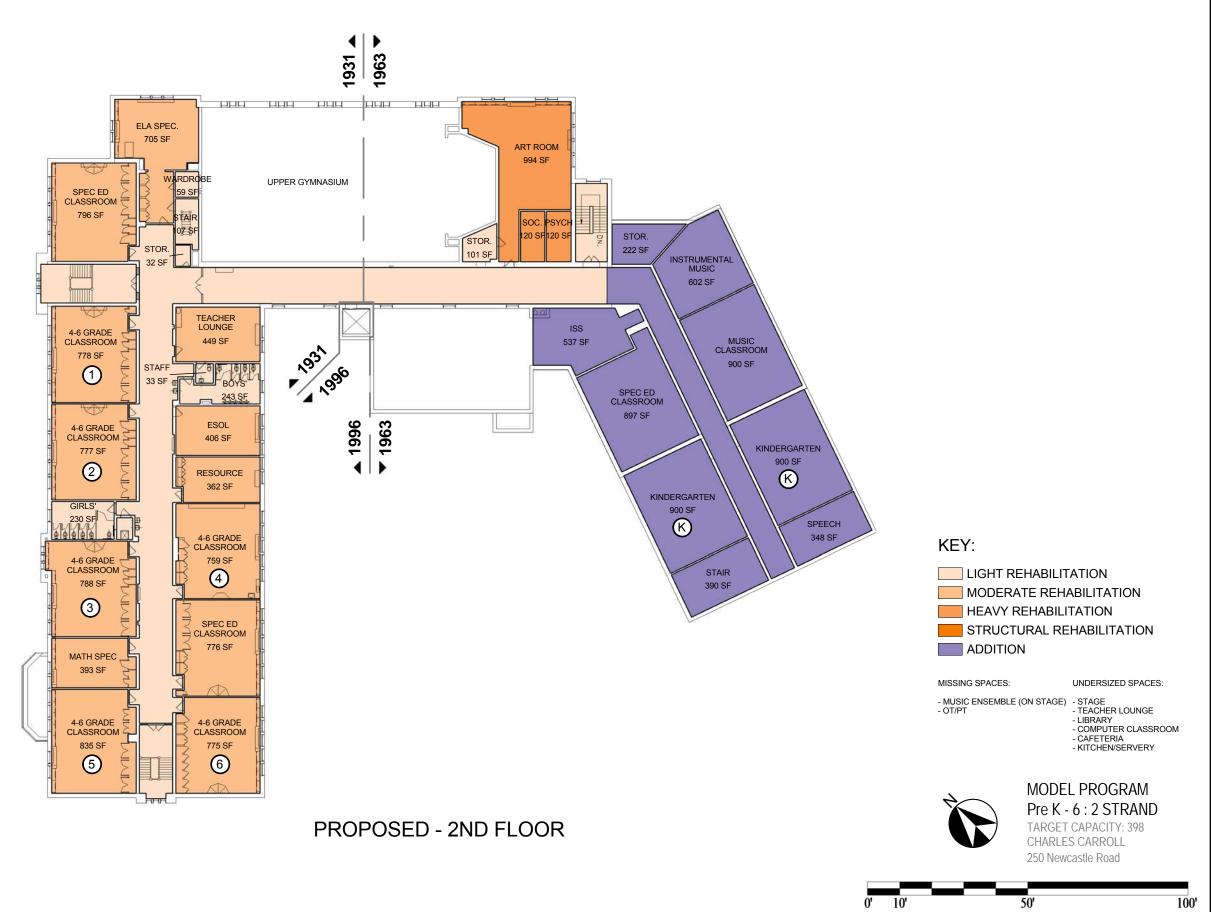


SWBR PROJECT NUMBER: 14650.00





SWBR PROJECT NUMBER: 14650.00



SWBR PROJECT NUMBER: 14650.00\_



#### SITE CONTEXT

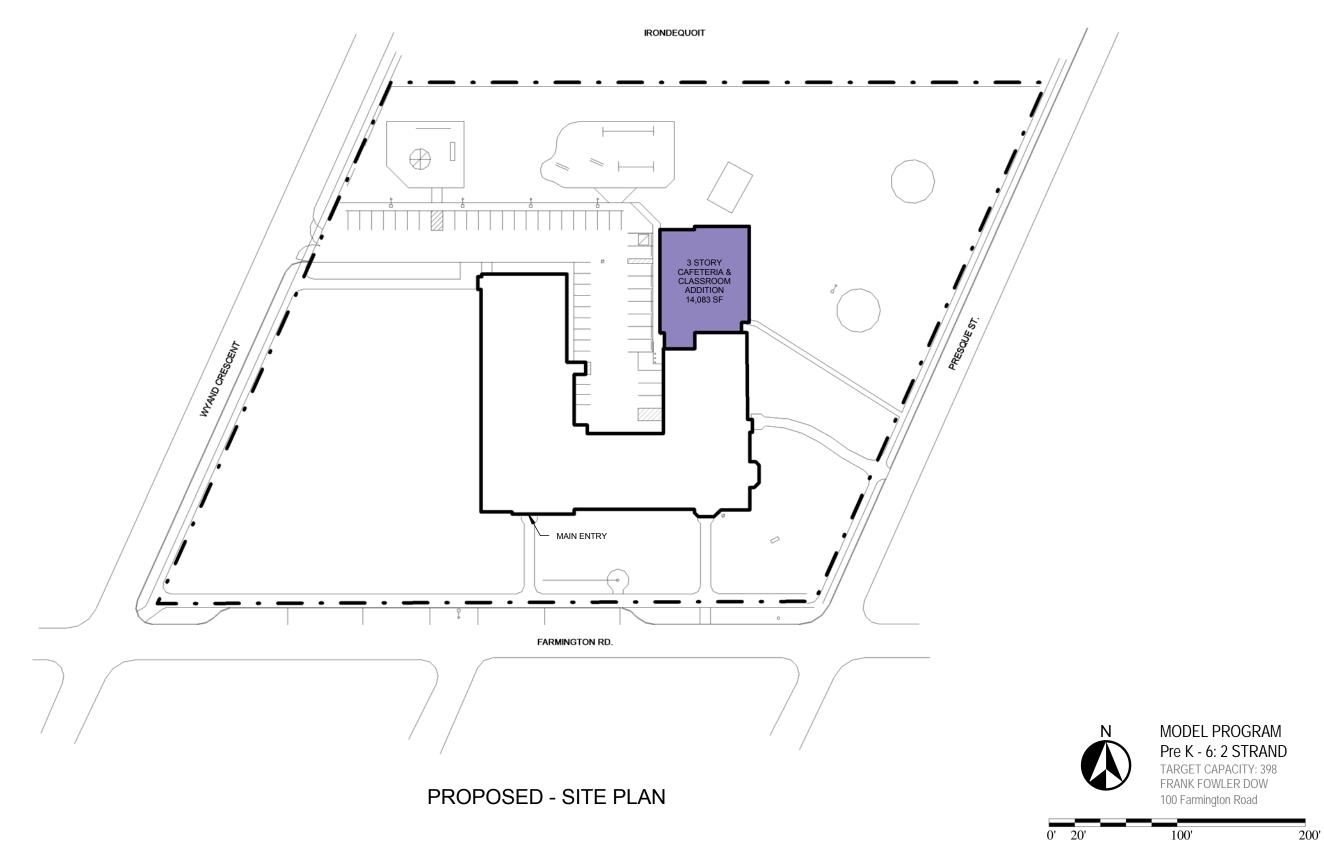
	Existing Bus Loop	Proposed Bus Loop
Buses	Curb Recess	Curb Recess

	Existing Total Parking	Proposed	Total Parking
	Spaces - paved and striped	Parking Spaces	Spaces
Parking	45	0	45



MODEL PROGRAM
Pre K - 6: 2 STRAND
TARGET CAPACITY: 398
FRANK FOWLER DOW
100 Farmington Road

SWBR PROJECT NUMBER: 14650.00



SWBR PROJECT NUMBER: 14650.00



PROPOSED - BASEMENT FLOOR PLAN

AREA (GROSS SF)	
REHABILITATION LEVEL	AREA
LIGHT REHABILITATION	12,448 SF
MODERATE REHABILITATION	14,856 SF
HEAVY REHABILITATION	19,062 SF
STRUCTURAL REHABILITATION	208 SF
NONE	13,192 SF
SUBTOTAL	59,766 SF
ADDITION	14,083 SF
<b>Grand Total</b>	73,849 SF

#### KEY:

LIGHT REHABILITATION MODERATE REHABILITATION HEAVY REHABILITATION STRUCTURAL REHABILITATION **ADDITION** 

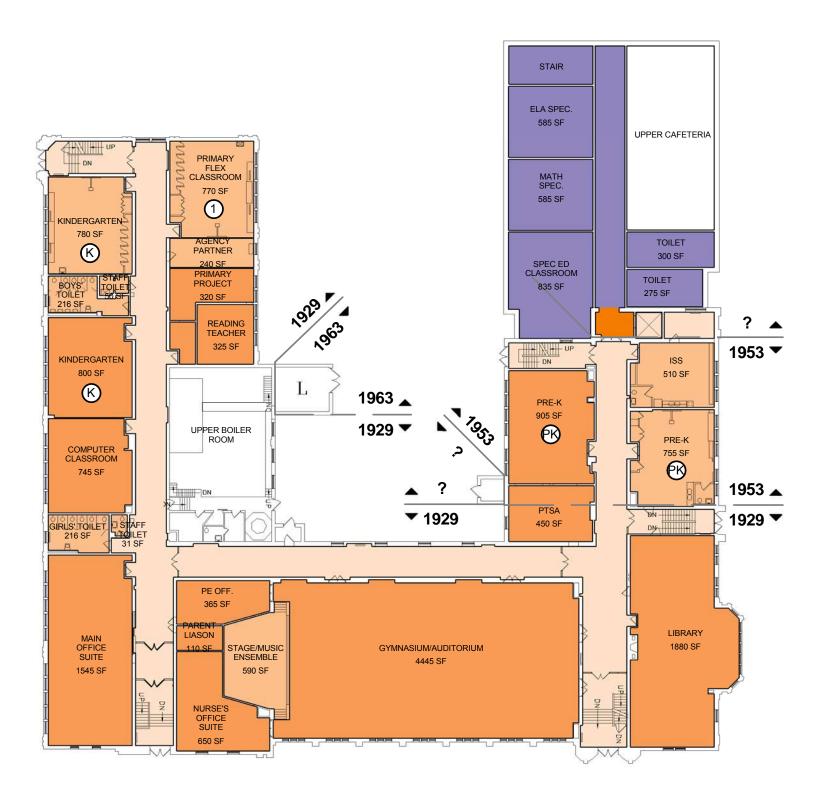


MODEL PROGRAM Pre K - 6: 2 STRAND TARGET CAPACITY: 398 FRANK FOWLER DOW

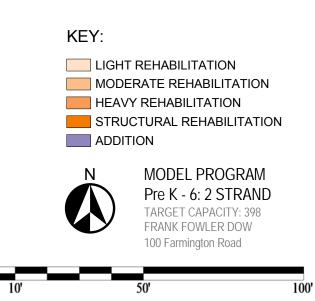
100 Farmington Road



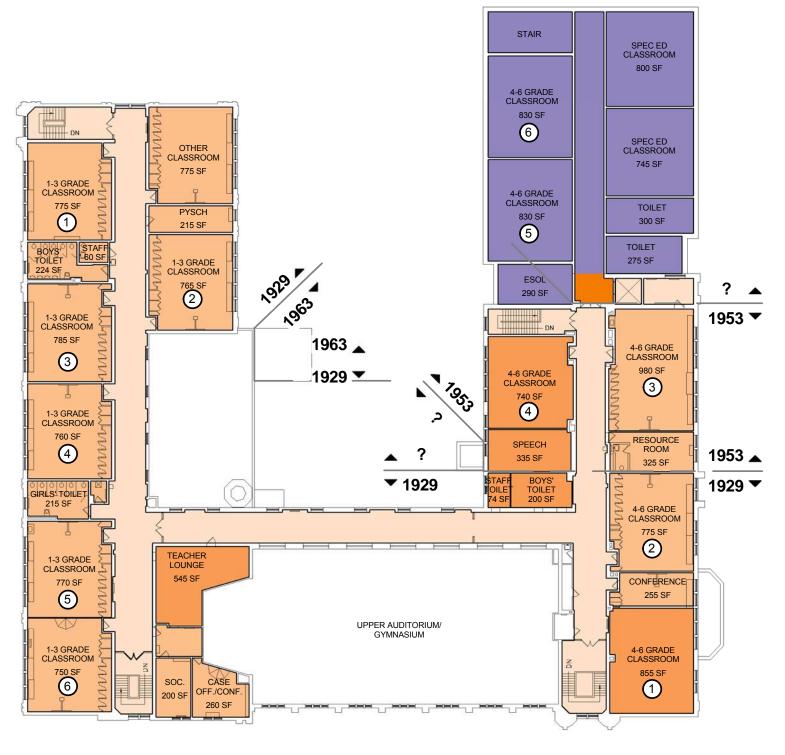
SWBR PROJECT NUMBER: 14650.00



## PROPOSED PLAN - FIRST FLOOR



100'

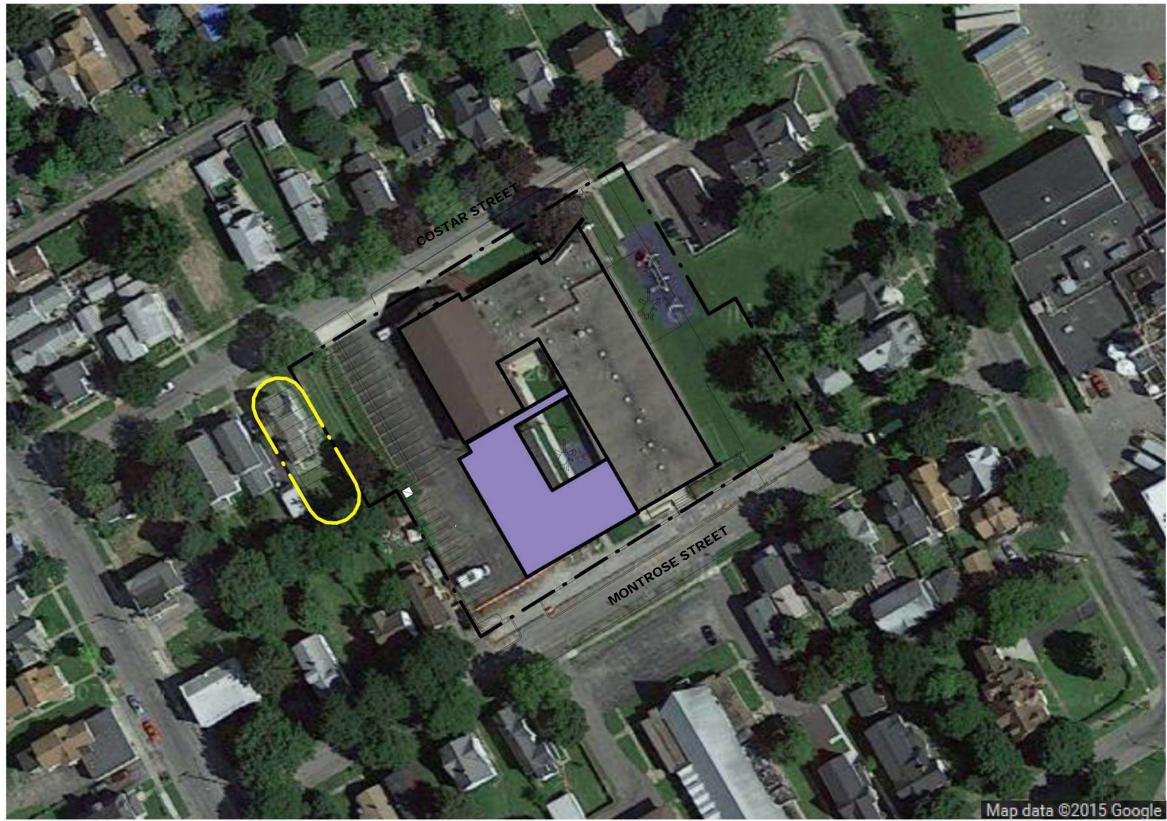


### PROPOSED PLAN - SECOND FLOOR

# LIGHT REHABILITATION MODERATE REHABILITATION HEAVY REHABILITATION STRUCTURAL REHABILITATION ADDITION N MODEL PROGRAM Pre K - 6: 2 STRAND TARGET CAPACITY: 398 FRANK FOWLER DOW 100 Farmington Road

KEY:

SWBR PROJECT NUMBER: 14650.00



#### SITE CONTEXT

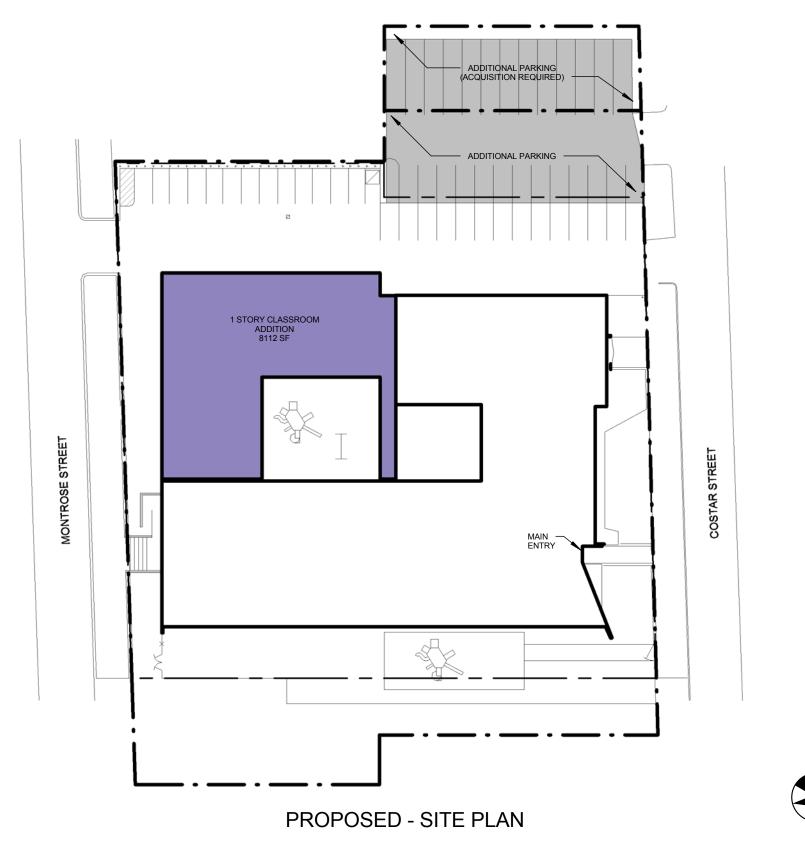
	Existing Bus Loop	Proposed Bus Loop
Buses	Montrose Street	No Change

	Existing Total Parking Spaces - paved and striped	Proposed Parking Spaces	Total Parking Spaces
Parking	40	39	79



MODEL PROGRAM
Pre K - 2: 2 STRAND
TARGET CAPACITY: 252
EARLY CHILDHOOD SCHOOL OF ROCHESTER
15 Costar Street

SWBR PROJECT NUMBER: 14650.00



MODEL PROGRAM Pre K - 2: 2 STRAND

TARGET CAPACITY: 252
EARLY CHILDHOOD SCHOOL OF ROCHESTER
15 Costar Street

0' 20' 100' 200'

SWBR PROJECT NUMBER: 14650.00



PROPOSED - FIRST FLOOR

AREA (GROS	S SF)
REHABILITATION LEVEL	AREA
LIGHT REHABILITATION	3,697 SF
MODERATE REHABILITATION	11,144 SF
HEAVY REHABILITATION	4,912 SF
STRUCTURAL REHABILITATION	550 SF
NONE	1,669 SF
SUBTOTAL	21,972 SF
ADDITION	8,112 SF

Grand Total 30,084 SF

#### KEY:

LIGHT REHABILITATION

MODERATE REHABILITATION

HEAVY REHABILITATION

STRUCTURAL REHABILITATION

ADDITION

MISSING SPACES:

- OT/PT ROOM - PRIMARY FLEX CLASSROOM

UNDERSIZED SPACES:

- MUSIC CLASSROOM

- ART ROOM
- KITCHEN
- TEACHER LOUNGE

- TEACHER LOUNGE - NURSE'S OFFICE SUITE



## MODEL PROGRAM Pre K - 2: 2 STRAND

TARGET CAPACITY: 252
EARLY CHILDHOOD SCHOOL OF ROCHESTER
15 Costar Street



SWBR PROJECT NUMBER: 14650.00



#### SITE CONTEXT

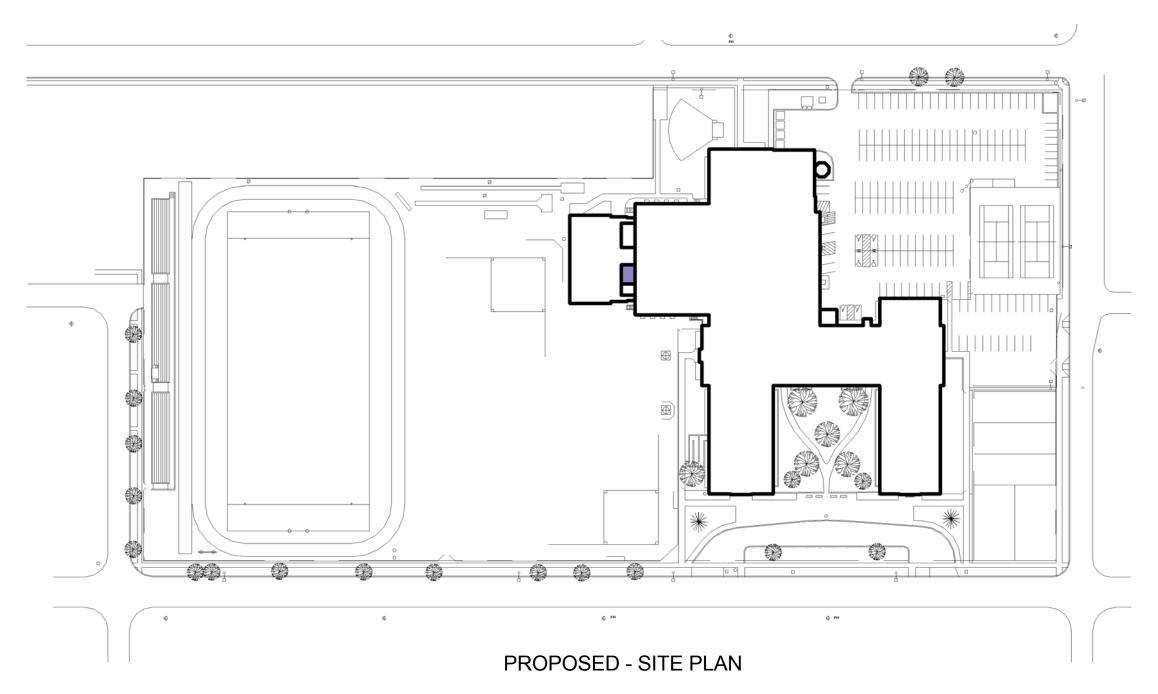
	Existing Bus Loop	Proposed Bus Loop
Buses	Ridgeway Ave.	No Change

	Existing Total Parking Spaces - paved and striped	Proposed Parking Spaces	Total Parking Spaces
Parking	172	0	172



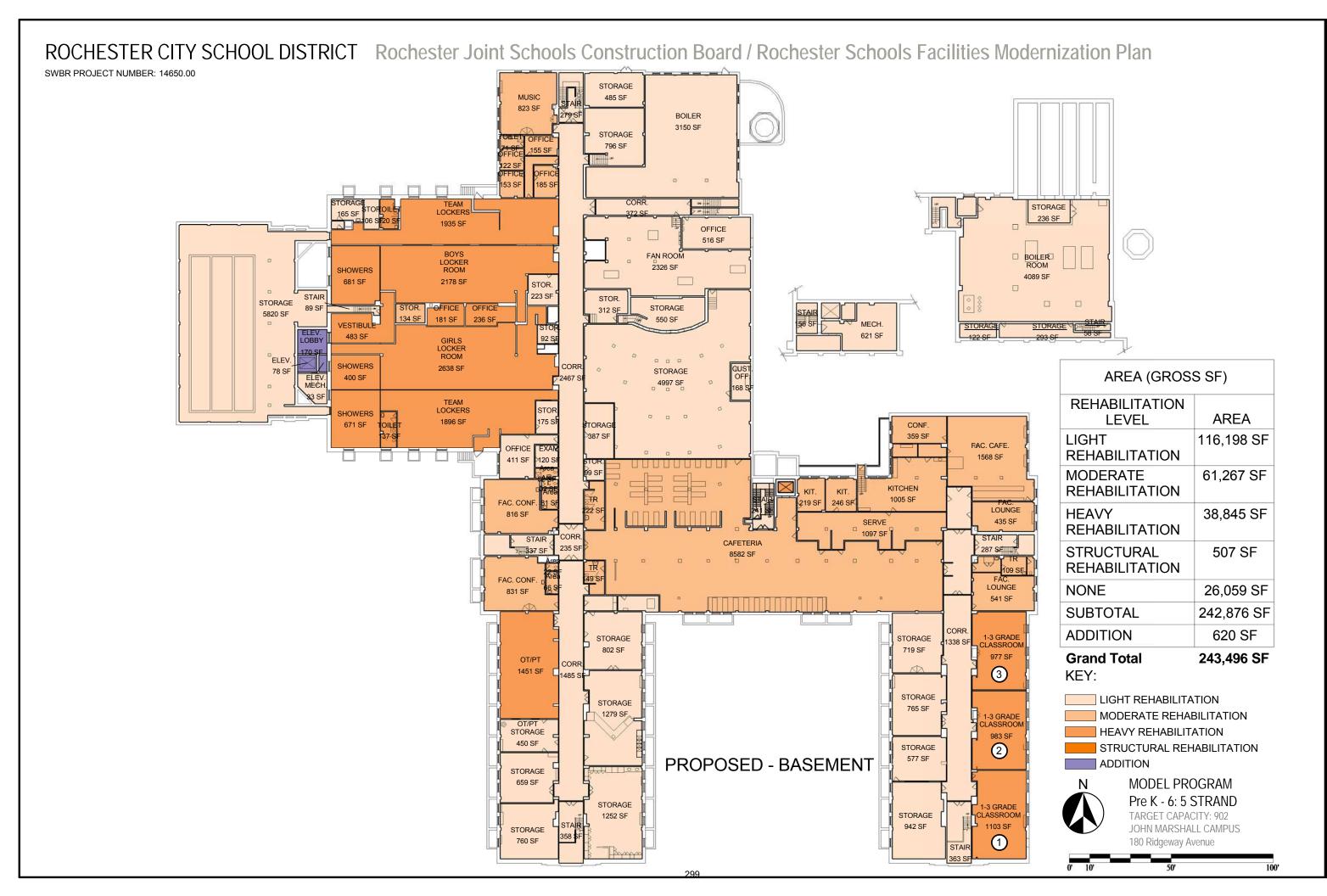
MODEL PROGRAM
Pre K - 6: 5 STRAND
TARGET CAPACITY: 902
JOHN MARSHALL CAMPUS
180 Ridgeway Avenue

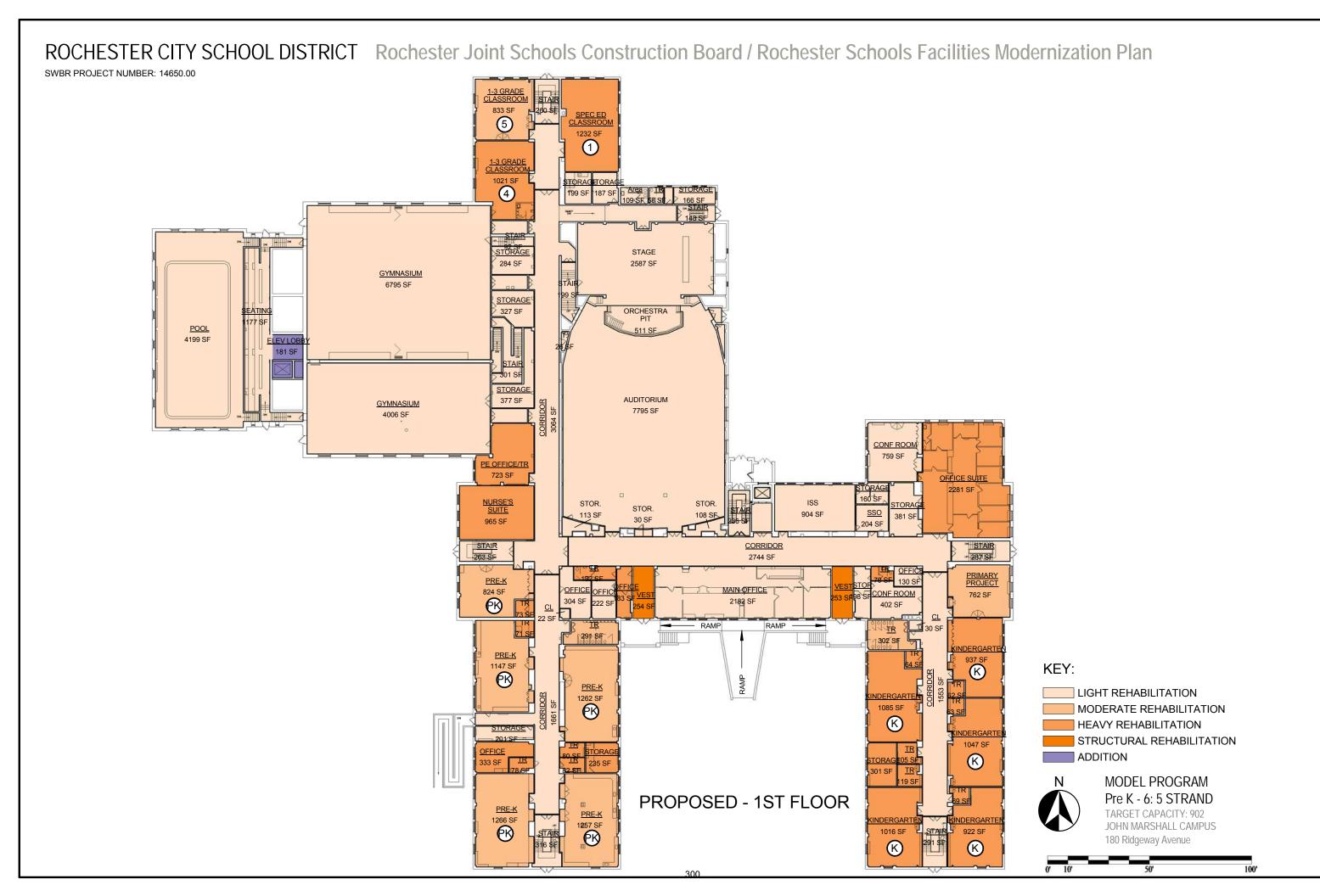
SWBR PROJECT NUMBER: 14650.00

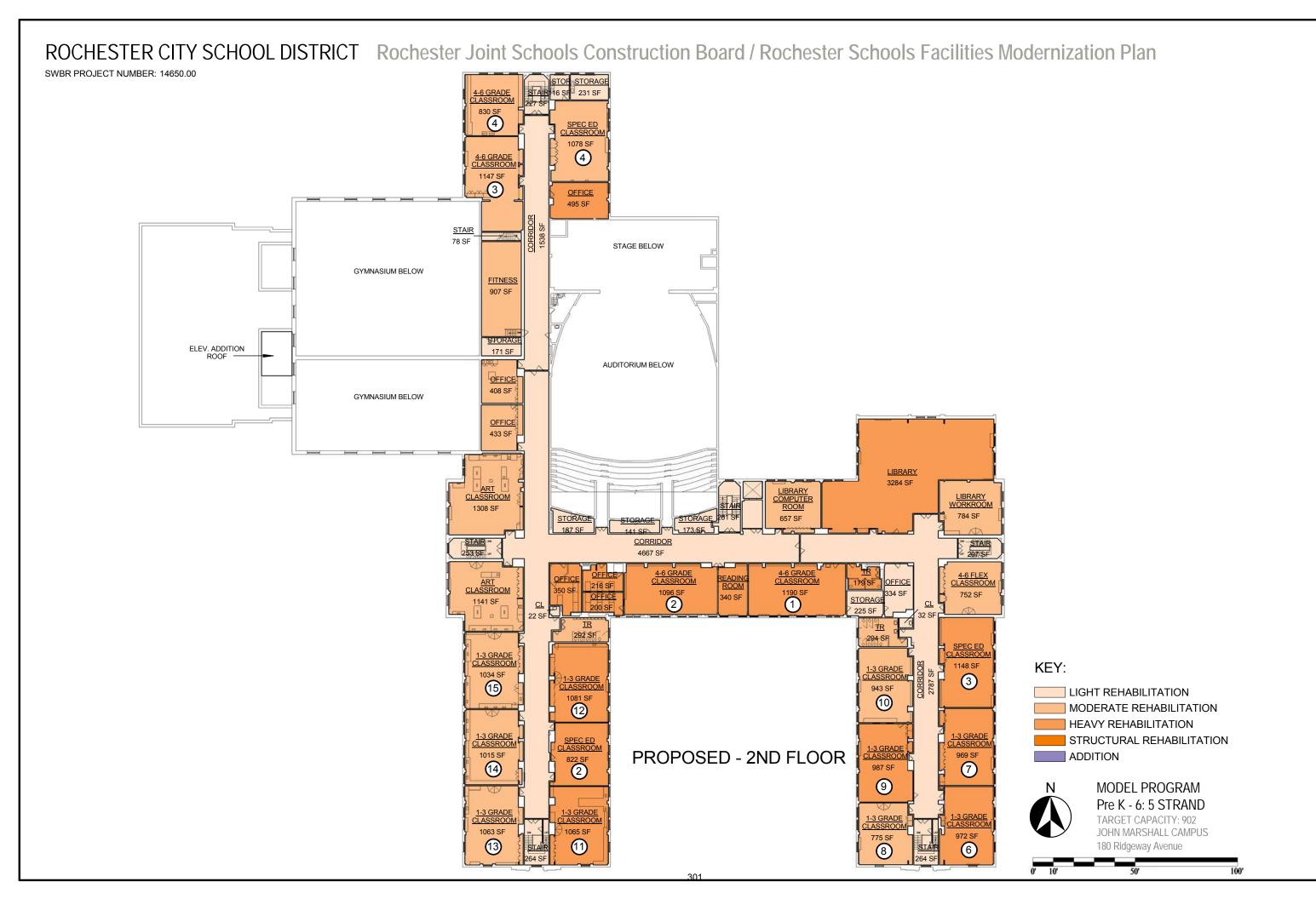


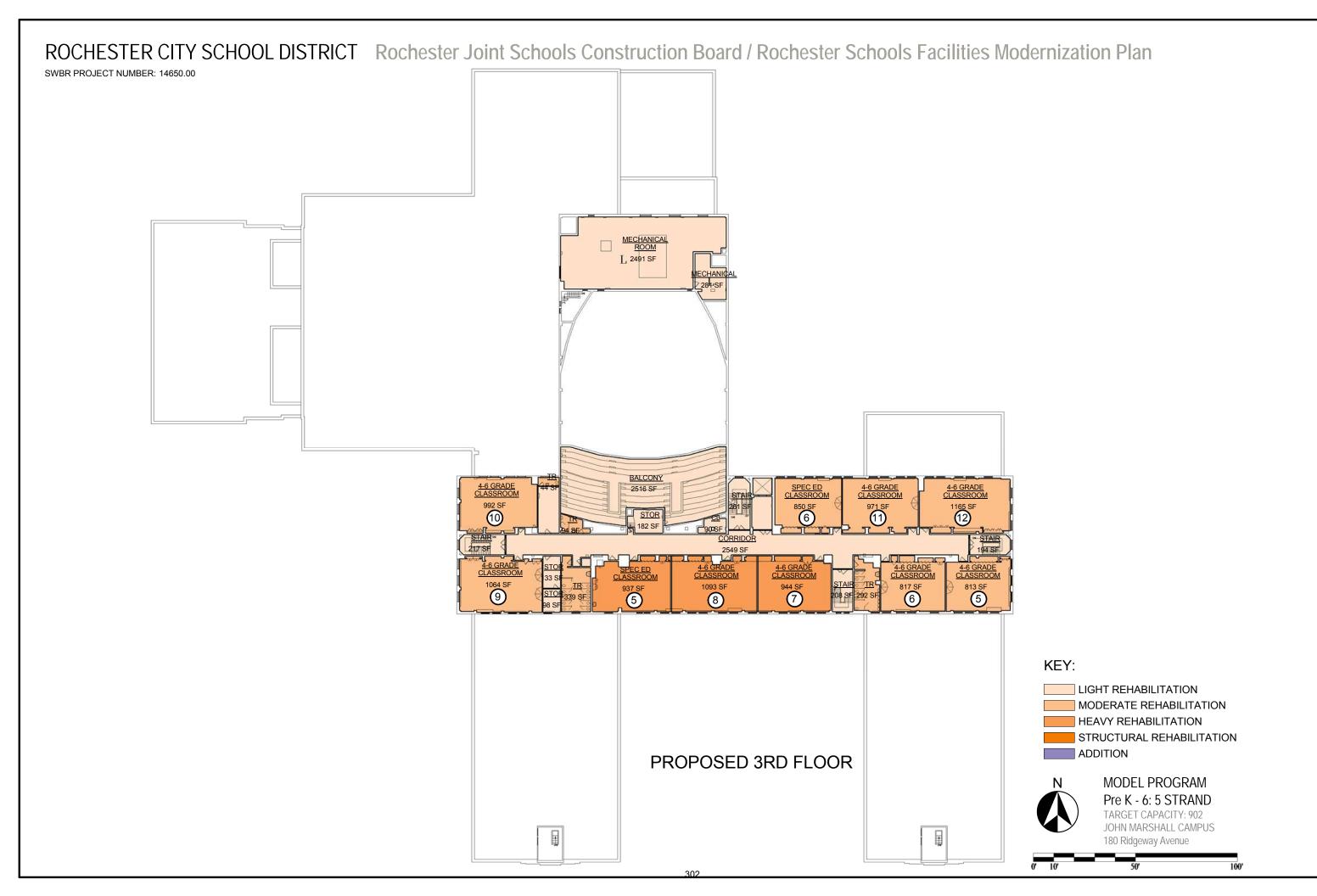


MODEL PROGRAM
Pre K - 6: 5 STRAND
TARGET CAPACITY: 902
JOHN MARSHALL CAMPUS
180 Ridgeway Avenue









SWBR PROJECT NUMBER: 14650.00



#### SITE CONTEXT

	Existing Bus Loop	Proposed Bus Loop
Buses	None	On Site Bus Loop

	Existing Total Parking Spaces - paved and striped	Proposed Parking Spaces	Total Parking Spaces
Parking	227	0	227



MODEL PROGRAM

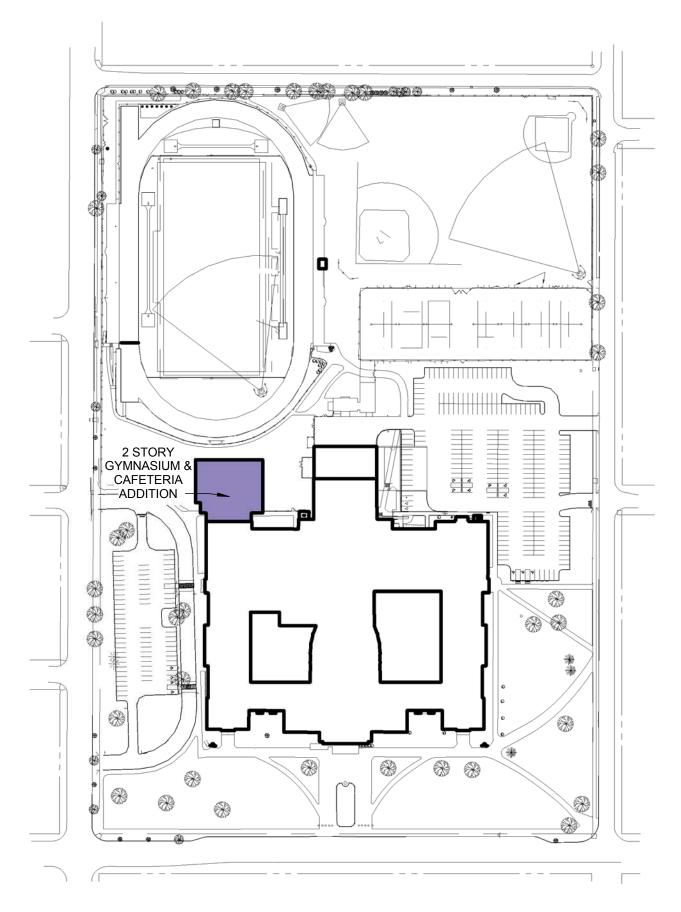
1: Pre K - 6, 1: 9-12, 1: 7-12

TARGET CAPACITY: 776; 600; 900

Franklin Educational Campus

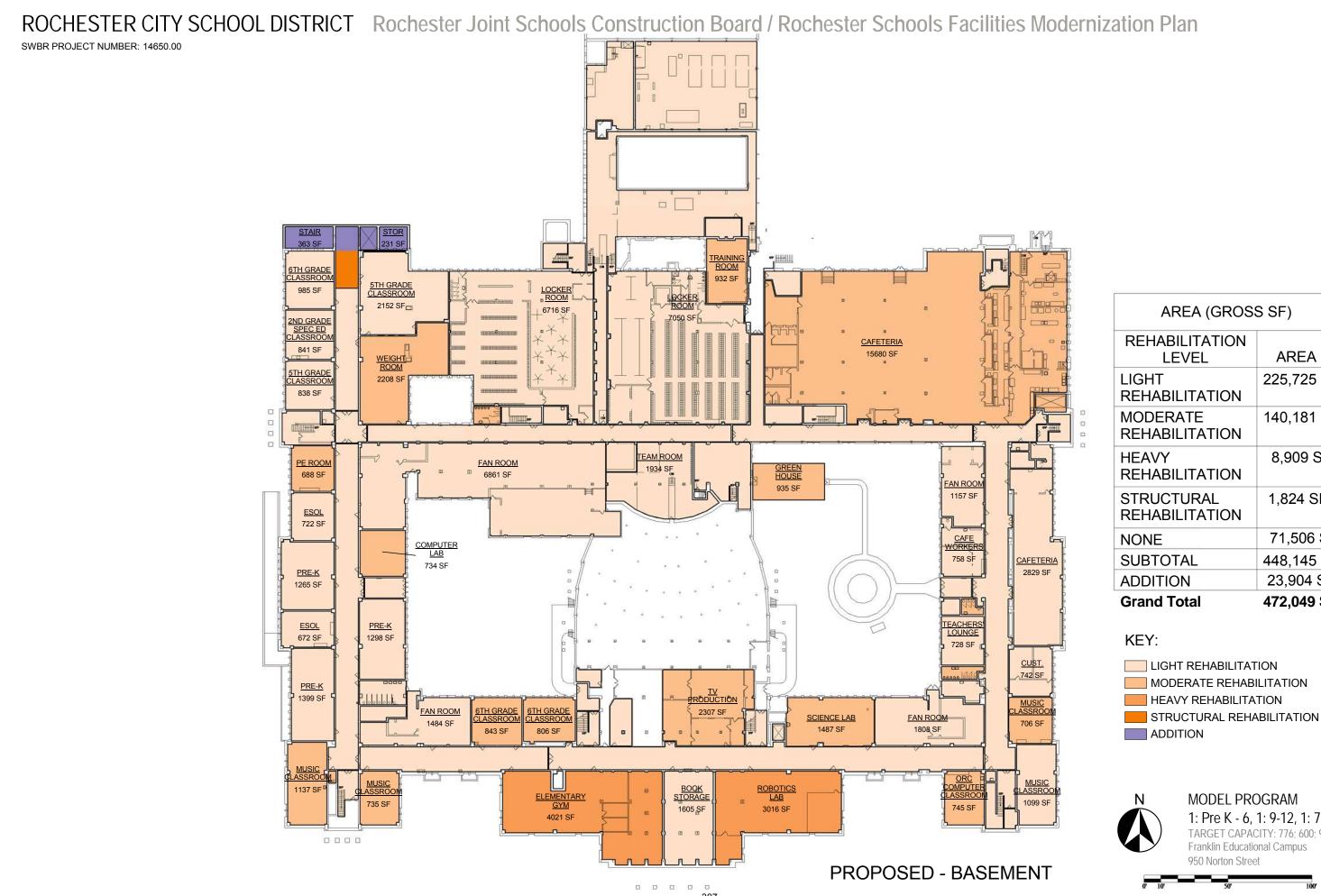
950 Norton Street

SWBR PROJECT NUMBER: 14650.00





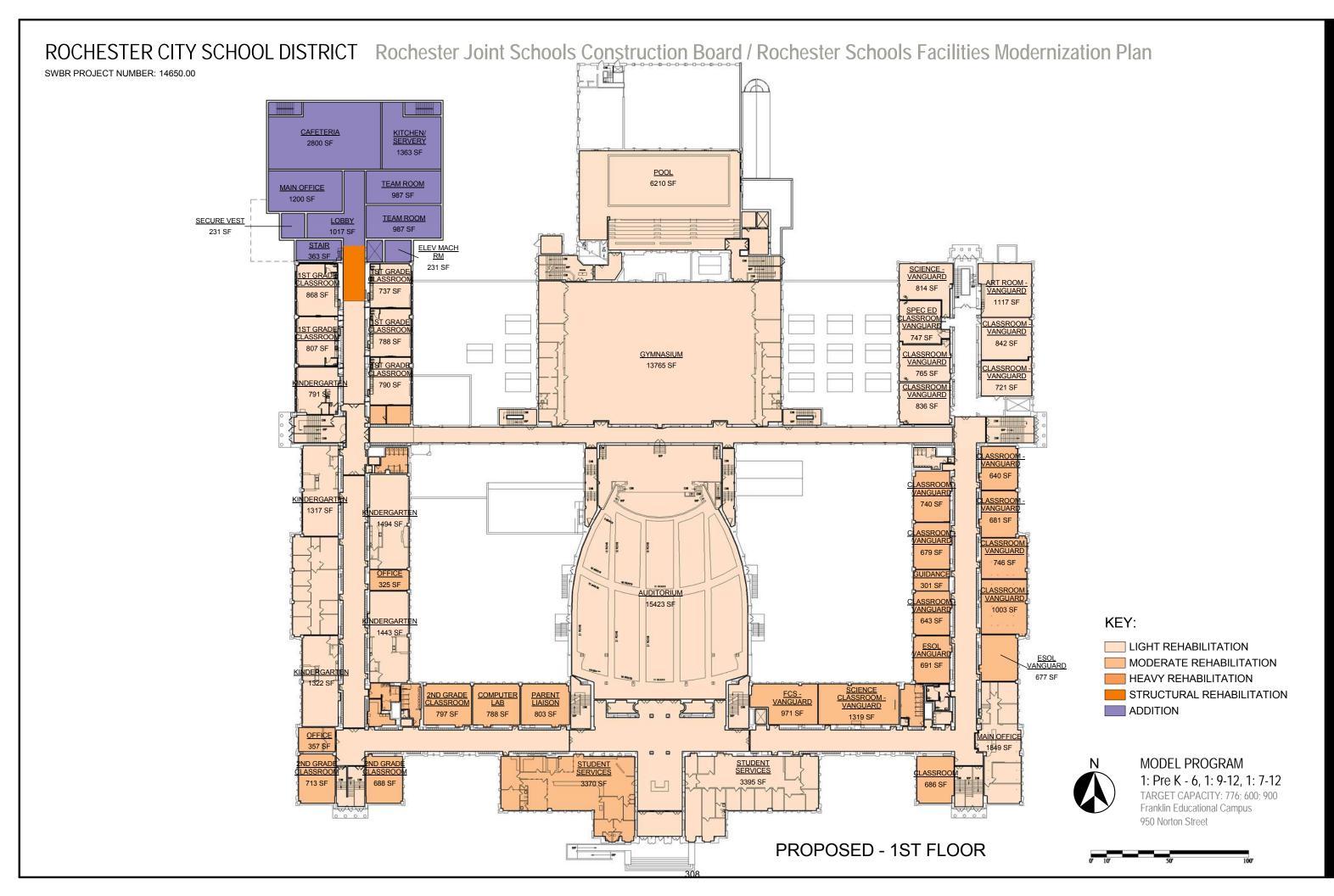
MODEL PROGRAM
1: Pre K - 6, 1: 9-12, 1: 7-12
TARGET CAPACITY: 776; 600; 900
Franklin Educational Campus
950 Norton Street

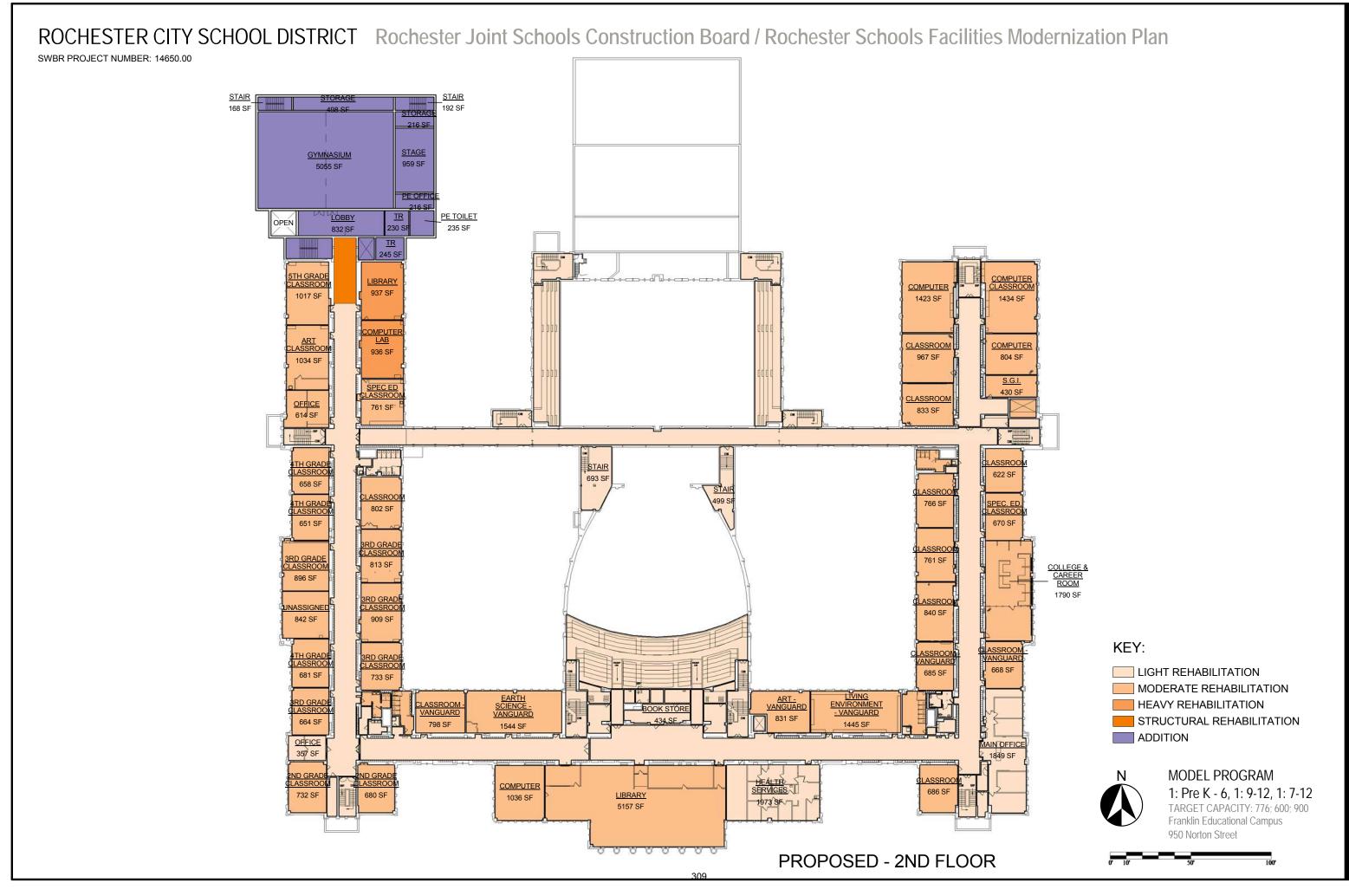


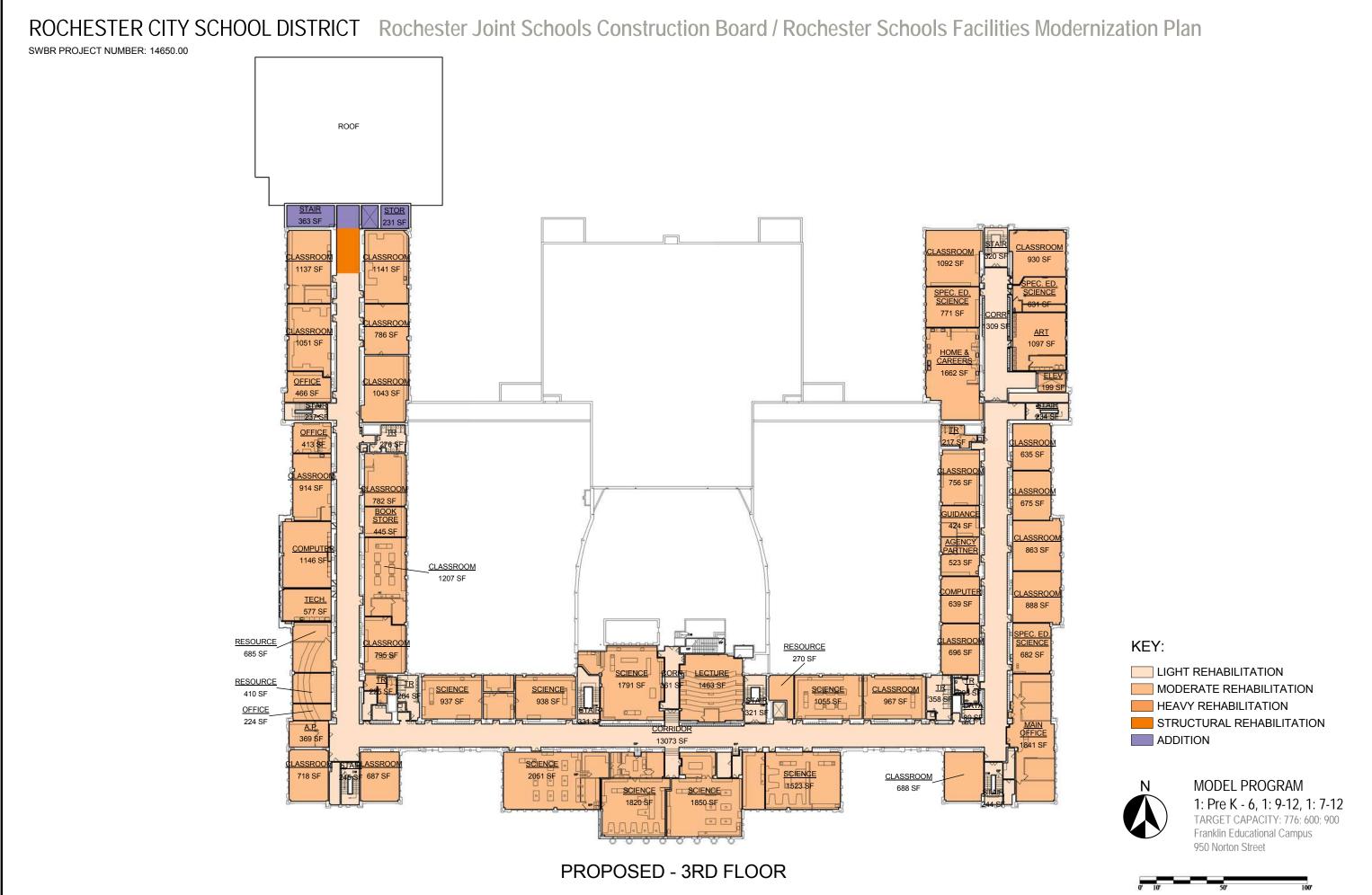
AREA (GROSS SF)		
REHABILITATION LEVEL	AREA	
LIGHT REHABILITATION	225,725 SF	
MODERATE REHABILITATION	140,181 SF	
HEAVY REHABILITATION	8,909 SF	
STRUCTURAL REHABILITATION	1,824 SF	
NONE	71,506 SF	
SUBTOTAL	448,145 SF	
ADDITION	23,904 SF	
Grand Total	472,049 SF	

1: Pre K - 6, 1: 9-12, 1: 7-12

TARGET CAPACITY: 776; 600; 900







SWBR PROJECT NUMBER: 14650.00



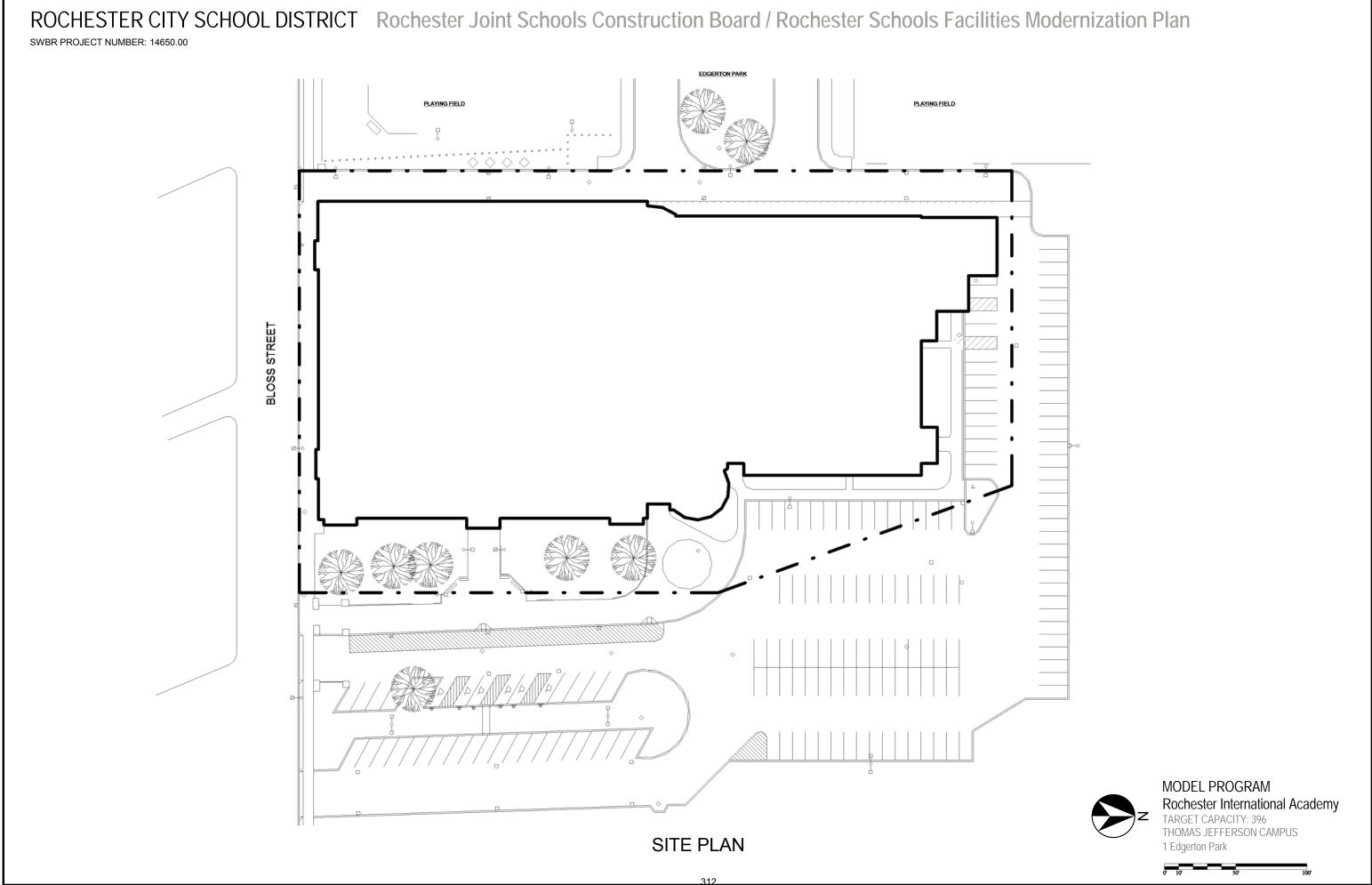
#### SITE CONTEXT

	Existing Bus Loop	Proposed Bus Loop
Buses	On Site	No Change

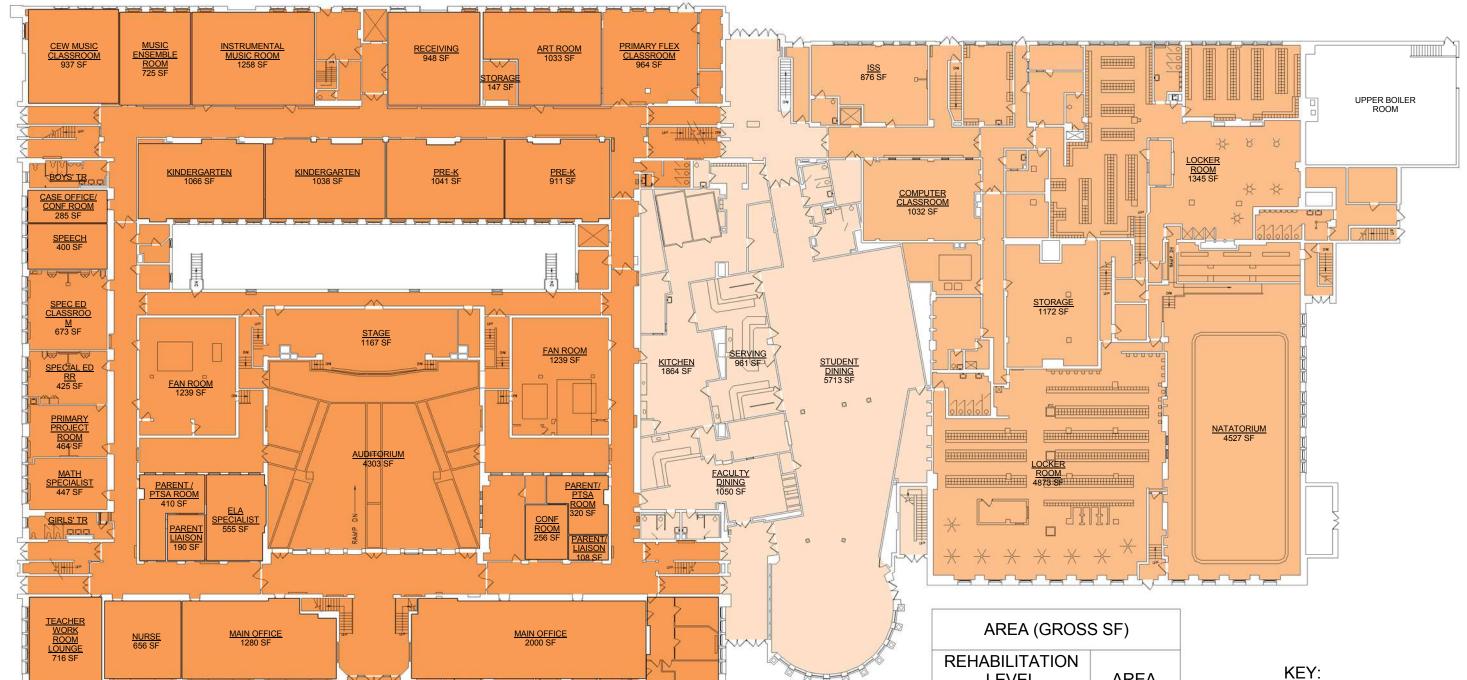
	Existing Total Parking	Proposed	Total Parking
	Spaces - paved and striped	Parking Spaces	Spaces
Parking	162	0	162



MODEL PROGRAM
Rochester International Academy
TARGET CAPACITY: 396
THOMAS JEFFERSON CAMPUS
1 Edgerton Park



SWBR PROJECT NUMBER: 14650.00



PROPOSED - FIRST FLOOR

MMM

Grand Total	254,409 SF	
NONE	62,212 SF	
STRUCTURAL REHABILITATION	0 SF	
HEAVY REHABILITATION	115,528 SF	
MODERATE REHABILITATION	63,360 SF	
LIGHT REHABILITATION	13,309 SF	
REHABILITATION LEVEL	AREA	
AREA (GROSS SF)		

MODEL PROGRAM
Rochester International Academy
TARGET CAPACITY: 396
THOMAS JEFFERSON CAMPUS
1 Edgerton Park

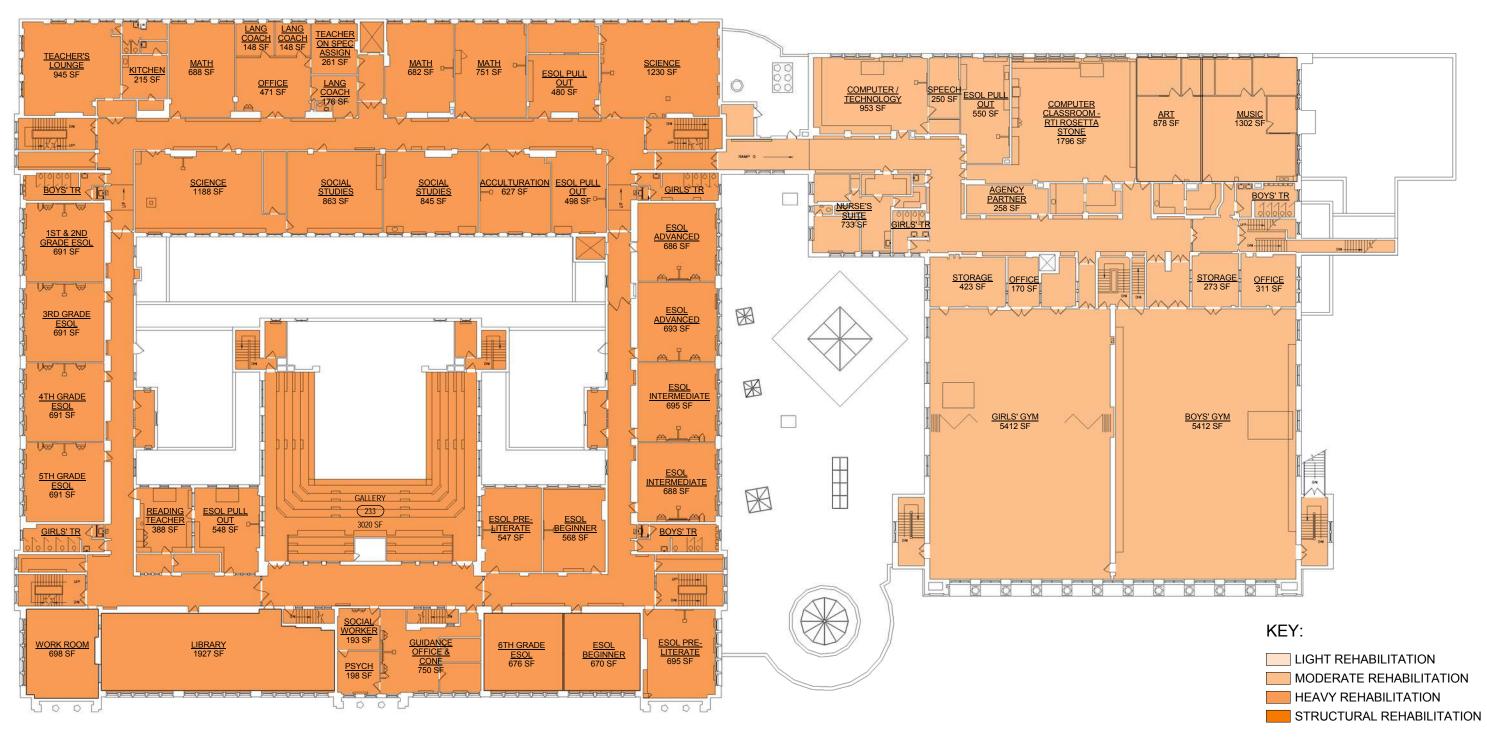
LIGHT REHABILITATION

MODERATE REHABILITATION

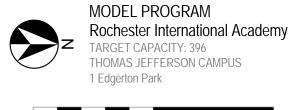
HEAVY REHABILITATION

STRUCTURAL REHABILITATION

SWBR PROJECT NUMBER: 14650.00



PROPOSED - SECOND FLOOR



SWBR PROJECT NUMBER: 14650.00

